North American DDI Conference

Abstract

The North American Data Documentation Initiative Conference (NADDI) is an opportunity for those using metadata standards and those interested in learning more to come together and learn from each other. Modeled on the successful European DDI User Conference, NADDI is a two day conference with invited and contributed presentations, and should be of interest to both researchers and data professionals in the social sciences and other disciplines. A full day of training sessions precede the conference.

Subtitle: The Premier Data Documentation Conference

Alternate Title: NADDI

Sample

NADDI attendees

Study Relationships

Datasets

No specified relationship

Instruments

No specified relationship

Language

No formal relationship - not a factor of grouping

Panel

No specified relationship

Geography

No specified relationship

Time

No specified relationship

NADDI 2013

Subtitle: Use of DDI by individual research teams through the data lifecycle

Spatial Coverage

Lawrence, Kansas



6 2013

File Name

NADDI2013Evaluation.sav

⋘ record_id

Label

Record ID

Type

Text

| Valid | Invalid | Minimum | Maximum |
|-------|---------|---------|---------|
| 35 | 0 | 1 | 9 |

redcap_survey_identifier

Label

Survey Identifier

Type

Text

| Invalid | Valid |
|---------|-------|
| 0 | 35 |

% postconference_timestamp

Label

Survey Timestamp

Type

Text

| Valid | Invalid |
|-------|---------|
| 35 | 0 |

% location

Label

Location of the conference?

| Value | Label | Frequency | % |
|-------|----------------|-----------|-------|
| 3 | Neutral | 2 | 5.7% |
| 4 | Satisfied | 12 | 34.3% |
| 5 | Very Satisfied | 21 | 60.0% |

| Valid | Invalid | Minimum | Maximum | Mean | StdDev |
|-------|---------|---------|---------|------|--------|
| 35 | 0 | 3 | 5 | 4.54 | 0.61 |

% facilities

Label

Conference Facilities?

| Value | Label | Frequency | % |
|-------|----------------|-----------|-------|
| 3 | Neutral | 1 | 2.9% |
| 4 | Satisfied | 13 | 37.1% |
| 5 | Very Satisfied | 21 | 60.0% |

| Valid | Invalid | Minimum | Maximum | Mean | StdDev |
|-------|---------|---------|---------|------|--------|
| 35 | 0 | 3 | 5 | 4.57 | 0.56 |

⋘ food

Label

Food options?

| Value | Label | Frequency | % |
|-------|----------------|-----------|-------|
| 2 | Dissatisfied | 1 | 2.9% |
| 4 | Satisfied | 13 | 37.1% |
| 5 | Very Satisfied | 21 | 60.0% |

| Valid | Invalid | Minimum | Maximum | Mean | StdDev |
|-------|---------|---------|---------|------|--------|
| 35 | 0 | 2 | 5 | 4.54 | 0.66 |

% registration

Label

Registration and check-in?

| Value | Label | Frequency | % |
|-------|----------------|-----------|-------|
| 4 | Satisfied | 9 | 25.7% |
| 5 | Very Satisfied | 26 | 74.3% |

| Valid | Invalid | Minimum | Maximum | Mean | StdDev |
|-------|---------|---------|---------|------|--------|
| 35 | 0 | 4 | 5 | 4.74 | 0.44 |

⋘ content

Label

Conference content?

| Value | Label | Frequency | % |
|-------|----------------|-----------|-------|
| NaN | | 1 | 2.9% |
| 3 | Neutral | 1 | 2.9% |
| 4 | Satisfied | 19 | 54.3% |
| 5 | Very Satisfied | 14 | 40.0% |

| Valid | Invalid | Minimum | Maximum | Mean | StdDev |
|-------|---------|---------|---------|------|--------|
| 34 | 1 | 3 | 5 | 4.38 | 0.55 |

future_topics

Label

What topics would you like to see addressed in future NADDI conferences?

Type

Text

| Valid | Invalid |
|-------|---------|
| 35 | 0 |

₱ p2_rogatus

Label

Rogatus - a planned open source toolset to cover the whole lifecycle

| Value | Label | Frequency | % |
|-------|--------------------|-----------|-------|
| NaN | | 4 | 11.4% |
| 0 | Did Not Attend | 13 | 37.1% |
| 3 | Neutral | 5 | 14.3% |
| 4 | Somewhat Satisfied | 7 | 20.0% |
| 5 | Very Satisfied | 6 | 17.1% |

| Valid | Invalid | Minimum | Maximum | Mean | StdDev |
|-------|---------|---------|---------|------|--------|
| 31 | 4 | 0 | 5 | 2.35 | 2.12 |

₱ p2_ocul ■ p2_ocul ■ p2 page 1 page 2 page

Label

Collaborative markup of library & researcher data: Examples from OCUL

| Value | Label | Frequency | % |
|-------|--------------------|-----------|-------|
| NaN | | 4 | 11.4% |
| 0 | Did Not Attend | 14 | 40.0% |
| 3 | Neutral | 5 | 14.3% |
| 4 | Somewhat Satisfied | 3 | 8.6% |
| 5 | Very Satisfied | 9 | 25.7% |

| | Valid | Invalid | Minimum | Maximum | Mean | StdDev |
|--|-------|---------|---------|---------|------|--------|
|--|-------|---------|---------|---------|------|--------|

| 31 4 0 5 2.32 2.3 | 31 | 4 | 0 | 5 | 2.32 | 2.24 |
|-------------------|----|---|---|---|------|------|
|-------------------|----|---|---|---|------|------|

₱ p2_usfedstat

Label

Improving User Access to Metadata for Public and Restricted Use US Federal Statistical Files

| Value | Label | Frequency | % |
|-------|-----------------------|-----------|-------|
| NaN | | 6 | 17.1% |
| 0 | Did Not Attend | 11 | 31.4% |
| 2 | Somewhat Dissatisfied | 1 | 2.9% |
| 3 | Neutral | 4 | 11.4% |
| 4 | Somewhat Satisfied | 7 | 20.0% |
| 5 | Very Satisfied | 6 | 17.1% |

| Valid | Invalid | Minimum | Maximum | Mean | StdDev |
|-------|---------|---------|---------|------|--------|
| 29 | 6 | 0 | 5 | 2.48 | 2.1 |

% p2_ucla

Label

DDI-Lifecycle and Colectica at the UCLA Social Science Data Archive

| Value | Label | Frequency | % |
|-------|-----------------------|-----------|-------|
| NaN | | 4 | 11.4% |
| 0 | Did Not Attend | 12 | 34.3% |
| 2 | Somewhat Dissatisfied | 1 | 2.9% |
| 3 | Neutral | 3 | 8.6% |
| 4 | Somewhat Satisfied | 10 | 28.6% |
| 5 | Very Satisfied | 5 | 14.3% |

| Valid | Invalid | Minimum | Maximum | Mean | StdDev |
|-------|---------|---------|---------|------|--------|
| 31 | 4 | 0 | 5 | 2.45 | 2.08 |



Label

Applying the DDI to a longitudinal study of aging

| Value | Label | Frequency | % |
|-------|--------------------|-----------|-------|
| NaN | | 4 | 11.4% |
| 0 | Did Not Attend | 19 | 54.3% |
| 3 | Neutral | 1 | 2.9% |
| 4 | Somewhat Satisfied | 9 | 25.7% |
| 5 | Very Satisfied | 2 | 5.7% |

| Valid | Invalid | Minimum | Maximum | Mean | StdDev |
|-------|---------|---------|---------|------|--------|
| 31 | 4 | 0 | 5 | 1.58 | 2.05 |

₱ p2_colectiaexcel ₱ p3_colectiaexcel ₱ p4_colectiaexcel ₱

Label

Colectica for Excel: Using DDI Lifecycle with Spreadsheets

| Value | Label | Frequency | % |
|-------|--------------------|-----------|-------|
| NaN | | 2 | 5.7% |
| 0 | Did Not Attend | 4 | 11.4% |
| 3 | Neutral | 3 | 8.6% |
| 4 | Somewhat Satisfied | 5 | 14.3% |
| 5 | Very Satisfied | 21 | 60.0% |

| Valid | Invalid | Minimum | Maximum | Mean | StdDev |
|-------|---------|---------|---------|------|--------|
| 33 | 2 | 0 | 5 | 4.06 | 1.66 |

% p2_gsim

Label

Generic Statistical Information Model and DDI

| Value | Label | Frequency | % |
|-------|--------------------|-----------|-------|
| NaN | | 3 | 8.6% |
| 0 | Did Not Attend | 9 | 25.7% |
| 3 | Neutral | 2 | 5.7% |
| 4 | Somewhat Satisfied | 13 | 37.1% |
| 5 | Very Satisfied | 8 | 22.9% |

| Valid | Invalid | Minimum | Maximum | Mean | StdDev |
|-------|---------|---------|---------|------|--------|
| 32 | 3 | 0 | 5 | 3.06 | 2.02 |

% p2_iab

Label

Administrative Data in the IAB Metadata Management System

| Value | Label | Frequency | % |
|-------|--------------------|-----------|-------|
| NaN | | 5 | 14.3% |
| 0 | Did Not Attend | 22 | 62.9% |
| 3 | Neutral | 3 | 8.6% |
| 4 | Somewhat Satisfied | 3 | 8.6% |
| 5 | Very Satisfied | 2 | 5.7% |

| Valid | Invalid | Minimum | Maximum | Mean | StdDev |
|-------|---------|---------|---------|------|--------|
| 30 | 5 | 0 | 5 | 1.03 | 1.79 |

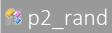
⋘ p2_portal

Label

Collaborative Research: A Metadata Portal for the Social Sciences

| Value | Label | Frequency | % |
|-------|--------------------|-----------|-------|
| NaN | | 4 | 11.4% |
| 0 | Did Not Attend | 11 | 31.4% |
| 1 | Very Dissatisfied | 1 | 2.9% |
| 3 | Neutral | 1 | 2.9% |
| 4 | Somewhat Satisfied | 13 | 37.1% |
| 5 | Very Satisfied | 5 | 14.3% |

| Valid | Invalid | Minimum | Maximum | Mean | StdDev |
|-------|---------|---------|---------|------|--------|
| 31 | 4 | 0 | 5 | 2.61 | 2.09 |



Label

Data and Metadata Harmonization for the RAND Survey Meta Data Repository

| Value | Label | Frequency | % |
|-------|-----------------------|-----------|-------|
| NaN | | 5 | 14.3% |
| 0 | Did Not Attend | 15 | 42.9% |
| 2 | Somewhat Dissatisfied | 1 | 2.9% |
| 3 | Neutral | 3 | 8.6% |
| 4 | Somewhat Satisfied | 5 | 14.3% |
| 5 | Very Satisfied | 6 | 17.1% |

| Valid | Invalid | Minimum | Maximum | Mean | StdDev |
|-------|---------|---------|---------|------|--------|
| 30 | 5 | 0 | 5 | 2.03 | 2.17 |

% p2_dataforge

Label

DataForge: A DDI-Enabled Toolkit for Researchers and Data Managers

| Value | Label | Frequency | % |
|-------|--------------------|-----------|-------|
| NaN | | 5 | 14.3% |
| 0 | Did Not Attend | 11 | 31.4% |
| 3 | Neutral | 1 | 2.9% |
| 4 | Somewhat Satisfied | 11 | 31.4% |
| 5 | Very Satisfied | 7 | 20.0% |

| Valid | Invalid | Minimum | Maximum | Mean | StdDev |
|-------|---------|---------|---------|------|--------|
| 30 | 5 | 0 | 5 | 2.73 | 2.16 |

p2_researchperspective

Label

DDI and Metadata from the Researchers Perspective

| Value | Label | Frequency | % |
|-------|-----------------------|-----------|-------|
| NaN | | 4 | 11.4% |
| 0 | Did Not Attend | 10 | 28.6% |
| 2 | Somewhat Dissatisfied | 1 | 2.9% |
| 3 | Neutral | 2 | 5.7% |

| 4 | Somewhat Satisfied | 8 | 22.9% |
|---|--------------------|----|-------|
| 5 | Very Satisfied | 10 | 28.6% |

| Valid | Invalid | Minimum | Maximum | Mean | StdDev |
|-------|---------|---------|---------|------|--------|
| 31 | 4 | 0 | 5 | 2.9 | 2.15 |

% p2_qualitative

Label

DDI Extensions for Qualitative Data

| Value | Label | Frequency | % |
|-------|--------------------|-----------|-------|
| NaN | | 5 | 14.3% |
| 0 | Did Not Attend | 18 | 51.4% |
| 3 | Neutral | 2 | 5.7% |
| 4 | Somewhat Satisfied | 8 | 22.9% |
| 5 | Very Satisfied | 2 | 5.7% |

| Valid | Invalid | Minimum | Maximum | Mean | StdDev |
|-------|---------|---------|---------|------|--------|
| 30 | 5 | 0 | 5 | 1.6 | 2.03 |

% p2_longitudinal

Label

Generic Longitudinal Business Process Model

| Value | Label | Frequency | % |
|-------|-----------------------|-----------|-------|
| NaN | | 6 | 17.1% |
| 0 | Did Not Attend | 19 | 54.3% |
| 2 | Somewhat Dissatisfied | 1 | 2.9% |
| 3 | Neutral | 3 | 8.6% |
| 4 | Somewhat Satisfied | 4 | 11.4% |
| 5 | Very Satisfied | 2 | 5.7% |

| Valid | Invalid | Minimum | Maximum | Mean | StdDev |
|-------|---------|---------|---------|------|--------|
| 29 | 6 | 0 | 5 | 1.28 | 1.87 |

🥸 p2_ddistandard

Label

DDI - A Metadata Standard for the Community

| Value | Label | Frequency | % |
|-------|--------------------|-----------|-------|
| NaN | | 5 | 14.3% |
| 0 | Did Not Attend | 9 | 25.7% |
| 3 | Neutral | 5 | 14.3% |
| 4 | Somewhat Satisfied | 9 | 25.7% |
| 5 | Very Satisfied | 7 | 20.0% |

| Valid | Invalid | Minimum | Maximum | Mean | StdDev |
|-------|---------|---------|---------|------|--------|
| 30 | 5 | 0 | 5 | 2.87 | 2.01 |

♣ p2_sas

Label

Using SAS to generate DDI-C XML from Information Managed in Excel Spreadsheets

| Value | Label | Frequency | % |
|-------|-----------------------|-----------|-------|
| NaN | | 5 | 14.3% |
| 0 | Did Not Attend | 18 | 51.4% |
| 2 | Somewhat Dissatisfied | 1 | 2.9% |
| 3 | Neutral | 4 | 11.4% |
| 4 | Somewhat Satisfied | 7 | 20.0% |

| Valid | Invalid | Minimum | Maximum | Mean | StdDev |
|-------|---------|---------|---------|------|--------|
| 30 | 5 | 0 | 4 | 1.4 | 1.79 |

% p2_redcap

Label

REDCap and DDI an update

| Value | Label | Frequency | % |
|-------|----------------|-----------|-------|
| NaN | | 4 | 11.4% |
| 0 | Did Not Attend | 22 | 62.9% |

| 2 | Somewhat Dissatisfied | 1 | 2.9% |
|---|-----------------------|---|-------|
| 3 | Neutral | 1 | 2.9% |
| 4 | Somewhat Satisfied | 4 | 11.4% |
| 5 | Very Satisfied | 3 | 8.6% |

| Valid | Invalid | Minimum | Maximum | Mean | StdDev |
|-------|---------|---------|---------|------|--------|
| 31 | 4 | 0 | 5 | 1.16 | 1.92 |

% p2_mqds

Label

MQDS - the Michigan Questionnaire Documentation System

| Value | Label | Frequency | % |
|-------|--------------------|-----------|-------|
| NaN | | 5 | 14.3% |
| 0 | Did Not Attend | 24 | 68.6% |
| 3 | Neutral | 1 | 2.9% |
| 4 | Somewhat Satisfied | 3 | 8.6% |
| 5 | Very Satisfied | 2 | 5.7% |

| Valid | Invalid | Minimum | Maximum | Mean | StdDev |
|-------|---------|---------|---------|------|--------|
| 30 | 5 | 0 | 5 | 0.83 | 1.72 |

₱ p2_keynote

Label

The Conference Keynote Address

| Value | Label | Frequency | % |
|-------|-----------------------|-----------|-------|
| NaN | | 2 | 5.7% |
| 0 | Did Not Attend | 5 | 14.3% |
| 2 | Somewhat Dissatisfied | 3 | 8.6% |
| 3 | Neutral | 5 | 14.3% |
| 4 | Somewhat Satisfied | 14 | 40.0% |
| 5 | Very Satisfied | 6 | 17.1% |

| Valid Invalid | Minimum | Maximum | Mean | StdDev |
|---------------|---------|---------|------|--------|
|---------------|---------|---------|------|--------|

| 33 | 2 | 0 | 5 | 3.24 | 1.62 |
|----|---|---|---|------|------|
| | | | | | |

☆ tr2_capture

Label

Training: DDI: Capturing metadata throughout the research process for preservation and discovery

| Value | Label | Frequency | % |
|-------|-----------------------|-----------|-------|
| NaN | | 5 | 14.3% |
| 0 | Did Not Attend | 20 | 57.1% |
| 1 | Very Dissatisfied | 1 | 2.9% |
| 2 | Somewhat Dissatisfied | 1 | 2.9% |
| 4 | Somewhat Satisfied | 5 | 14.3% |
| 5 | Very Satisfied | 3 | 8.6% |

| Valid | Invalid | Minimum | Maximum | Mean | StdDev |
|-------|---------|---------|---------|------|--------|
| 30 | 5 | 0 | 5 | 1.27 | 1.96 |

☆ tr2_relational

Label

Training: DDI and Relational Databases

| Value | Label | Frequency | % |
|-------|--------------------|-----------|-------|
| NaN | | 7 | 20.0% |
| 0 | Did Not Attend | 22 | 62.9% |
| 3 | Neutral | 1 | 2.9% |
| 4 | Somewhat Satisfied | 2 | 5.7% |
| 5 | Very Satisfied | 3 | 8.6% |

| Valid | Invalid | Minimum | Maximum | Mean | StdDev |
|-------|---------|---------|---------|------|--------|
| 28 | 7 | 0 | 5 | 0.93 | 1.84 |

% tr2_metadata

Label

Training: DDI: Metadata to support collection processes, discovery, and comparability

| Value | Label | Frequency | % |
|-------|-----------------------|-----------|-------|
| NaN | | 6 | 17.1% |
| 0 | Did Not Attend | 21 | 60.0% |
| 1 | Very Dissatisfied | 1 | 2.9% |
| 2 | Somewhat Dissatisfied | 1 | 2.9% |
| 4 | Somewhat Satisfied | 4 | 11.4% |
| 5 | Very Satisfied | 2 | 5.7% |

| Valid | Invalid | Minimum | Maximum | Mean | StdDev |
|-------|---------|---------|---------|------|--------|
| 29 | 6 | 0 | 5 | 1 | 1.79 |

☆ tr2_colectica

Label

Training: Hands on DDI 3 with Colectica

| Value | Label | Frequency | % |
|-------|----------------|-----------|-------|
| NaN | | 6 | 17.1% |
| 0 | Did Not Attend | 27 | 77.1% |
| 5 | Very Satisfied | 2 | 5.7% |

| Valid | Invalid | Minimum | Maximum | Mean | StdDev |
|-------|---------|---------|---------|------|--------|
| 29 | 6 | 0 | 5 | 0.34 | 1.29 |

₱ p3_rogatus

Label

Rogatus - a planned open source toolset to cover the whole lifecycle

| Value | Label | Frequency | % |
|-------|----------------|-----------|-------|
| NaN | | 12 | 34.3% |
| 0 | Did Not Attend | 10 | 28.6% |
| 4 | Agree | 7 | 20.0% |
| 5 | Strongly Agree | 6 | 17.1% |

| Valid | Invalid | Minimum | Maximum | Mean | StdDev |
|-------|---------|---------|---------|------|--------|
| 23 | 12 | 0 | 5 | 2.52 | 2.29 |

🥵 p3_ocul

Label

Collaborative markup of library & researcher data: Examples from OCUL

| Value | Label | Frequency | % |
|-------|----------------|-----------|-------|
| NaN | | 12 | 34.3% |
| 0 | Did Not Attend | 11 | 31.4% |
| 3 | Neutral | 1 | 2.9% |
| 4 | Agree | 6 | 17.1% |
| 5 | Strongly Agree | 5 | 14.3% |

| Valid | Invalid | Minimum | Maximum | Mean | StdDev |
|-------|---------|---------|---------|------|--------|
| 23 | 12 | 0 | 5 | 2.26 | 2.26 |

₱ p3_usfedstat ■ p3_usfe

Label

Improving User Access to Metadata for Public and Restricted Use US Federal Statistical Files

| Value | Label | Frequency | % |
|-------|----------------|-----------|-------|
| NaN | | 12 | 34.3% |
| 0 | Did Not Attend | 11 | 31.4% |
| 3 | Neutral | 1 | 2.9% |
| 4 | Agree | 6 | 17.1% |
| 5 | Strongly Agree | 5 | 14.3% |

| Valid | Invalid | Minimum | Maximum | Mean | StdDev |
|-------|---------|---------|---------|------|--------|
| 23 | 12 | 0 | 5 | 2.26 | 2.26 |

🥵 p3_ucla

Label

DDI-Lifecycle and Colectica at the UCLA Social Science Data Archive

| Value | Label | Frequency | % |
|-------|----------------|-----------|-------|
| NaN | | 12 | 34.3% |
| 0 | Did Not Attend | 10 | 28.6% |

| 4 | Agree | 8 | 22.9% |
|---|----------------|---|-------|
| 5 | Strongly Agree | 5 | 14.3% |

| Valid | Invalid | Minimum | Maximum | Mean | StdDev |
|-------|---------|---------|---------|------|--------|
| 23 | 12 | 0 | 5 | 2.48 | 2.25 |

🦠 p3_aging

Label

Applying the DDI to a longitudinal study of aging

| Value | Label | Frequency | % |
|-------|----------------|-----------|-------|
| NaN | | 12 | 34.3% |
| 0 | Did Not Attend | 17 | 48.6% |
| 4 | Agree | 5 | 14.3% |
| 5 | Strongly Agree | 1 | 2.9% |

| Valid | Invalid | Minimum | Maximum | Mean | StdDev |
|-------|---------|---------|---------|------|--------|
| 23 | 12 | 0 | 5 | 1.09 | 1.88 |

₱ p3_colectiaexcel ₱

Label

Colectica for Excel: Using DDI Lifecycle with Spreadsheets

| Value | Label | Frequency | % |
|-------|----------------|-----------|-------|
| NaN | | 12 | 34.3% |
| 0 | Did Not Attend | 3 | 8.6% |
| 4 | Agree | 7 | 20.0% |
| 5 | Strongly Agree | 13 | 37.1% |

| Valid | Invalid | Minimum | Maximum | Mean | StdDev |
|-------|---------|---------|---------|------|--------|
| 23 | 12 | 0 | 5 | 4.04 | 1.66 |

🥸 p3_gsim

Label

Generic Statistical Information Model and DDI

| Value | Label | Frequency | % |
|-------|----------------|-----------|-------|
| NaN | | 12 | 34.3% |
| 0 | Did Not Attend | 3 | 8.6% |
| 4 | Agree | 15 | 42.9% |
| 5 | Strongly Agree | 5 | 14.3% |

| Valid | Invalid | Minimum | Maximum | Mean | StdDev |
|-------|---------|---------|---------|------|--------|
| 23 | 12 | 0 | 5 | 3.7 | 1.52 |

% p3_iab

Label

Administrative Data in the IAB Metadata Management System

| Value | Label | Frequency | % |
|-------|----------------|-----------|-------|
| NaN | | 12 | 34.3% |
| 0 | Did Not Attend | 17 | 48.6% |
| 4 | Agree | 3 | 8.6% |
| 5 | Strongly Agree | 3 | 8.6% |

| Valid | Invalid | Minimum | Maximum | Mean | StdDev |
|-------|---------|---------|---------|------|--------|
| 23 | 12 | 0 | 5 | 1.17 | 2.04 |

₱ p3_portal ■ page 1 page 2 pag

Label

Collaborative Research: A Metadata Portal for the Social Sciences

| Value | Label | Frequency | % |
|-------|----------------|-----------|-------|
| NaN | | 12 | 34.3% |
| 0 | Did Not Attend | 11 | 31.4% |
| 4 | Agree | 6 | 17.1% |
| 5 | Strongly Agree | 6 | 17.1% |

| Valid | Invalid | Minimum | Maximum | Mean | StdDev |
|-------|---------|---------|---------|------|--------|
| 23 | 12 | 0 | 5 | 2.35 | 2.33 |

🥸 p3_rand

Label

Data and Metadata Harmonization for the RAND Survey Meta Data Repository

| Value | Label | Frequency | % |
|-------|----------------|-----------|-------|
| NaN | | 13 | 37.1% |
| 0 | Did Not Attend | 14 | 40.0% |
| 3 | Neutral | 1 | 2.9% |
| 4 | Agree | 4 | 11.4% |
| 5 | Strongly Agree | 3 | 8.6% |

| Valid | Invalid | Minimum | Maximum | Mean | StdDev |
|-------|---------|---------|---------|------|--------|
| 22 | 13 | 0 | 5 | 1.55 | 2.13 |

% p3_dataforge

Label

DataForge: A DDI-Enabled Toolkit for Researchers and Data Managers

| Value | Label | Frequency | % |
|-------|----------------|-----------|-------|
| NaN | | 12 | 34.3% |
| 0 | Did Not Attend | 6 | 17.1% |
| 4 | Agree | 11 | 31.4% |
| 5 | Strongly Agree | 6 | 17.1% |

| Valid | Invalid | Minimum | Maximum | Mean | StdDev |
|-------|---------|---------|---------|------|--------|
| 23 | 12 | 0 | 5 | 3.22 | 2 |

g3_researchperspective

Label

DDI and Metadata from the Researchers Perspective

| Value | Label | Frequency | % |
|-------|----------------|-----------|-------|
| NaN | | 12 | 34.3% |
| 0 | Did Not Attend | 7 | 20.0% |
| 2 | Disagree | 1 | 2.9% |

| 4 | Agree | 8 | 22.9% |
|---|----------------|---|-------|
| 5 | Strongly Agree | 7 | 20.0% |

| Valid | Invalid | Minimum | Maximum | Mean | StdDev |
|-------|---------|---------|---------|------|--------|
| 23 | 12 | 0 | 5 | 3 | 2.13 |

% p3_qualitative

Label

DDI Extensions for Qualitative Data

| Value | Label | Frequency | % |
|-------|----------------|-----------|-------|
| NaN | | 12 | 34.3% |
| 0 | Did Not Attend | 15 | 42.9% |
| 4 | Agree | 6 | 17.1% |
| 5 | Strongly Agree | 2 | 5.7% |

| Valid | Invalid | Minimum | Maximum | Mean | StdDev |
|-------|---------|---------|---------|------|--------|
| 23 | 12 | 0 | 5 | 1.48 | 2.09 |

₱ p3_longitudinal ■ p4_longitudinal ■ p4_lon

Label

Generic Longitudinal Business Process Model

| Value | Label | Frequency | % |
|-------|----------------|-----------|-------|
| NaN | | 12 | 34.3% |
| 0 | Did Not Attend | 14 | 40.0% |
| 2 | Disagree | 1 | 2.9% |
| 3 | Neutral | 1 | 2.9% |
| 4 | Agree | 3 | 8.6% |
| 5 | Strongly Agree | 4 | 11.4% |

| Valid | Invalid | Minimum | Maximum | Mean | StdDev |
|-------|---------|---------|---------|------|--------|
| 23 | 12 | 0 | 5 | 1.61 | 2.15 |

🥸 p3_ddistandard

Label

DDI - A Metadata Standard for the Community

| Value | Label | Frequency | % |
|-------|----------------|-----------|-------|
| NaN | | 12 | 34.3% |
| 0 | Did Not Attend | 6 | 17.1% |
| 3 | Neutral | 1 | 2.9% |
| 4 | Agree | 10 | 28.6% |
| 5 | Strongly Agree | 6 | 17.1% |

| Valid | Invalid | Minimum | Maximum | Mean | StdDev |
|-------|---------|---------|---------|------|--------|
| 23 | 12 | 0 | 5 | 3.17 | 1.99 |

₱ p3_sas ■ p3_sas ■

Label

Using SAS to generate DDI-C XML from Information Managed in Excel Spreadsheets

| Value | Label | Frequency | % |
|-------|----------------|-----------|-------|
| NaN | | 12 | 34.3% |
| 0 | Did Not Attend | 13 | 37.1% |
| 3 | Neutral | 1 | 2.9% |
| 4 | Agree | 8 | 22.9% |
| 5 | Strongly Agree | 1 | 2.9% |

| Valid | Invalid | Minimum | Maximum | Mean | StdDev |
|-------|---------|---------|---------|------|--------|
| 23 | 12 | 0 | 5 | 1.74 | 2.05 |

₱ p3_redcap ■ p3_redcap

Label

REDCap and DDI an update

| Value | Label | Frequency | % |
|-------|----------------|-----------|-------|
| NaN | | 12 | 34.3% |
| 0 | Did Not Attend | 14 | 40.0% |

| 4 | Agree | 7 | 20.0% |
|---|----------------|---|-------|
| 5 | Strongly Agree | 2 | 5.7% |

| Va | id Invali | d Minimum | Maximum | Mean | StdDev |
|----|-----------|-----------|---------|------|--------|
| | | 2 0 | 5 | 1.65 | 2.12 |

% p3_mqds

Label

MQDS - the Michigan Questionnaire Documentation System

| Value | Label | Frequency | % |
|-------|----------------|-----------|-------|
| NaN | | 12 | 34.3% |
| 0 | Did Not Attend | 17 | 48.6% |
| 4 | Agree | 3 | 8.6% |
| 5 | Strongly Agree | 3 | 8.6% |

| Valid | Invalid | Minimum | Maximum | Mean | StdDev |
|-------|---------|---------|---------|------|--------|
| 23 | 12 | 0 | 5 | 1.17 | 2.04 |

₱ p3_keynote ■ p4_keynote ■ p4_keynot

Label

The Conference Keynote Address

| Value | Label | Frequency | % |
|-------|-------------------|-----------|-------|
| NaN | | 12 | 34.3% |
| 0 | Did Not Attend | 4 | 11.4% |
| 1 | Strongly Disagree | 1 | 2.9% |
| 3 | Neutral | 4 | 11.4% |
| 4 | Agree | 10 | 28.6% |
| 5 | Strongly Agree | 4 | 11.4% |

| Valid | l Invalid | Minimum | Maximum | Mean | StdDev |
|-------|-----------|---------|---------|------|--------|
| 23 | | 0 | 5 | 3.17 | 1.72 |

tr3_capturing

Label

Training: DDI: Capturing metadata throughout the research process for preservation and discovery

| Value | Label | Frequency | % |
|-------|----------------|-----------|-------|
| NaN | | 12 | 34.3% |
| 0 | Did Not Attend | 15 | 42.9% |
| 4 | Agree | 4 | 11.4% |
| 5 | Strongly Agree | 4 | 11.4% |

| Valid | Invalid | Minimum | Maximum | Mean | StdDev |
|-------|---------|---------|---------|------|--------|
| 23 | 12 | 0 | 5 | 1.57 | 2.21 |

☆ tr3_relational

Label

Training: DDI and Relational Databases

| Value | Label | Frequency | % |
|-------|----------------|-----------|-------|
| NaN | | 13 | 37.1% |
| 0 | Did Not Attend | 17 | 48.6% |
| 3 | Neutral | 1 | 2.9% |
| 4 | Agree | 2 | 5.7% |
| 5 | Strongly Agree | 2 | 5.7% |

| StdDev | Mean | Maximum | Minimum | Invalid | Valid |
|--------|------|---------|---------|---------|-------|
| 1.84 | 0.95 | 5 | 0 | 13 | 22 |

☆ tr3_metadata

Label

Training: DDI: Metadata to support collection processes, discovery, and comparability

| Value | Label | Frequency | % |
|-------|----------------|-----------|-------|
| NaN | | 12 | 34.3% |
| 0 | Did Not Attend | 16 | 45.7% |
| 4 | Agree | 4 | 11.4% |

| 5 | Strongly Agree | | | 3 | 8.6% |
|-------|----------------|---------|---------|------|--------|
| Valid | Invalid | Minimum | Maximum | Mean | StdDev |
| 23 | 12 | 0 | 5 | 1.35 | 2.1 |

% tr3_colectica

Label

Training: Hands on DDI 3 with Colectica

| Value | Label | Frequency | % |
|-------|----------------|-----------|-------|
| NaN | | 13 | 37.1% |
| 0 | Did Not Attend | 20 | 57.1% |
| 4 | Agree | 1 | 2.9% |
| 5 | Strongly Agree | 1 | 2.9% |

| Valid | Invalid | Minimum | Maximum | Mean | StdDev |
|-------|---------|---------|---------|------|--------|
| 22 | 13 | 0 | 5 | 0.41 | 1.33 |

☆ good_value

Label

Do you feel that the NADDI conference was a good value?

| Value | Label | Frequency | % |
|-------|-------|-----------|-------|
| NaN | | 2 | 5.7% |
| 1 | yes | 33 | 94.3% |

| Valid | Invalid | Minimum | Maximum | Mean | StdDev |
|-------|---------|---------|---------|------|--------|
| 33 | 2 | 1 | 1 | 1 | 0 |

futuresuggestions

Label

Do you have any other suggestions for the future of this conference?

Type

Text

| Invalid |
|---------|
| |

35 0



🕯 postconference_complete

Label

Complete?

| Value | Label | Frequency | % |
|-------|----------|-----------|--------|
| 2 | Complete | 35 | 100.0% |

| Valid | Invalid | Minimum | Maximum | Mean | StdDev |
|-------|---------|---------|---------|------|--------|
| 35 | 0 | 2 | 2 | 2 | 0 |

NADDI 2014

Subtitle: Documenting Reproducible Research

Temporal Coverage

2014-05

Spatial Coverage

Vancouver, British Columbia

Funding Information

Funding Information

Role

Sponsor

NADDI 2015

Subtitle: Research Data Management: Enhancing Discoverability with Open Metadata Standards

Spatial Coverage

Madison, WI

Data Collection

Post Conference Evaluation

III NADDI 2015

| Ф. | Statement |
|----|-----------|
| | Statement |

| Name | Location Introduction |
|-----------|-----------------------|
| Туре | |
| Statement | |

Statement Text

Please give us some feedback on the conference.

This is a survey of people who attended the 2015 North American Data Documentation Initiative Conference. Your participation in the survey is completely optional.

Your responses will be helpful in evaluating this year's conference and in planning future conferences.

Questions about the survey can be addressed to Barry Radler at bradler@wisc.edu.

Thank you for attending the conference.

Overall Satisfaction

| Label Overall Satisfaction | Location Introduction |
|----------------------------|-----------------------|
| Туре | Order |
| Sequence | InOrderOfAppearance |



| Name | Location Introduction > Overall Satisfaction |
|-----------|--|
| Туре | |
| Statement | |

Statement Text

Overall, how satisfied were you with the ...



| Name location | Label | Location Introduction > Overall Satisfaction |
|------------------|----------------|--|
| Туре | Selection Type | Display Style |
| Multiple Choice | SelectOne | |

Question

Location of the conference?

Choices

| 1 | Very Dissatisfied |
|---|-------------------|
| 2 | Dissatisfied |
| 3 | Neutral |
| 4 | Satisfied |
| 5 | Very Satisfied |

facilities

| Name facilities | Label | Location Introduction > Overall Satisfaction |
|--------------------|----------------|--|
| Туре | Selection Type | Display Style |
| Multiple Choice | SelectOne | |

Question

Conference facilities?

Choices

| 1 | Very Dissatisfied |
|---|-------------------|
| 2 | Dissatisfied |
| 3 | Neutral |
| 4 | Satisfied |
| 5 | Very Satisfied |

ॐ food

| Name food | Label | Location Introduction > Overall Satisfaction |
|-----------------|----------------|--|
| Туре | Selection Type | Display Style |
| Multiple Choice | SelectOne | |

Question

Food options?

| 1 | Very Dissatisfied |
|---|-------------------|
| 2 | Dissatisfied |

| 3 | Neutral |
|---|----------------|
| 4 | Satisfied |
| 5 | Very Satisfied |

? registration

| Name | Label | Location |
|-----------------|----------------|-------------------------------------|
| registration | | Introduction > Overall Satisfaction |
| Туре | Selection Type | Display Style |
| Multiple Choice | SelectOne | |

Question

Registration and check-in?

Choices

| 1 | Very Dissatisfied |
|---|-------------------|
| 2 | Dissatisfied |
| 3 | Neutral |
| 4 | Satisfied |
| 5 | Very Satisfied |

content

| Name content | Label | Location Introduction > Overall Satisfaction |
|----------------------|--------------------------|--|
| Type Multiple Choice | Selection Type SelectOne | Display Style |

Question

Conference content?

Choices

| 1 | Very Dissatisfied |
|---|-------------------|
| 2 | Dissatisfied |
| 3 | Neutral |
| 4 | Satisfied |
| 5 | Very Satisfied |

future_topics

| Name future_topics | Label | Location Introduction > Overall Satisfaction |
|--------------------|----------------|--|
| Type Text | Minimum Length | Maximum Length |

Question

What topics would you like to see addressed in future NADDI conferences?

| Session Satisfaction | | |
|----------------------------|---------------------------|--|
| Label Session Satisfaction | Location Introduction | |
| Type Sequence | Order InOrderOfAppearance | |

| • Statement | |
|-------------------|-------------------------------------|
| Name | Introduction > Session Satisfaction |
| Type Statement | |

Statement Text

Overall, how satisfied were you with each of the following presentations?

If you did not attend the presentation please mark "Did Not Attend".

| Statement | | |
|-------------------|-------------------------------------|--|
| Name | Introduction > Session Satisfaction | |
| Type Statement | | |

Statement Text

######## Wednesday Workshops

| <pre>wed_ddipower</pre> | | | |
|-------------------------|--------------------------|-------------------------------------|--|
| Name wed_ddipower | Label | Introduction > Session Satisfaction | |
| Type Multiple Choice | Selection Type SelectOne | Display Style | |

Question

Workshop: Discover the Power of DDI Metadata

| 0 | Did Not Attend |
|---|-----------------------|
| 1 | Very Dissatisfied |
| 2 | Somewhat Dissatisfied |

| 3 | Neutral |
|---|--------------------|
| 4 | Somewhat Satisfied |
| 5 | Very Satisfied |

| <pre>wed_mt</pre> | | | |
|-------------------------|--------------------------|-------------------------------------|--|
| Name wed_mt | Label | Introduction > Session Satisfaction | |
| Type Multiple Choice | Selection Type SelectOne | Display Style | |

Question

Workshop: Open Data and Metadata Management

Choices

| 0 | Did Not Attend |
|---|-----------------------|
| 1 | Very Dissatisfied |
| 2 | Somewhat Dissatisfied |
| 3 | Neutral |
| 4 | Somewhat Satisfied |
| 5 | Very Satisfied |



Statement Text

######### Thursday Morning

| ₹ th_a_keynote | | |
|-------------------------|--------------------------|-------------------------------------|
| Name th_a_keynote | Label | Introduction > Session Satisfaction |
| Type Multiple Choice | Selection Type SelectOne | Display Style |

Question

Keynote Address: From 'Data Discoverability' to 'Data Navigability'

| 0 | Did Not Attend |
|---|-----------------------|
| 1 | Very Dissatisfied |
| 2 | Somewhat Dissatisfied |
| 3 | Neutral |
| 4 | Somewhat Satisfied |
| 5 | Very Satisfied |

🗣 th_a_data_capture

| Name th_a_data_capture | Label | Introduction > Session Satisfaction |
|-------------------------|--------------------------|-------------------------------------|
| Type Multiple Choice | Selection Type SelectOne | Display Style |

Question

Data Capture: Tracking data from source to results

Choices

| 0 | Did Not Attend |
|---|-----------------------|
| 1 | Very Dissatisfied |
| 2 | Somewhat Dissatisfied |
| 3 | Neutral |
| 4 | Somewhat Satisfied |
| 5 | Very Satisfied |

th_a_clinical

| Name th_a_clinical | Label | Location Introduction > Session Satisfaction |
|-------------------------|--------------------------|--|
| Type Multiple Choice | Selection Type SelectOne | Display Style |

Question

International clinical research collaborations using DDI Lifecycle - CHARM's growing pains.

| 0 | Did Not Attend |
|---|-----------------------|
| 1 | Very Dissatisfied |
| 2 | Somewhat Dissatisfied |
| 3 | Neutral |

| 4 | Somewhat Satisfied |
|---|--------------------|
| 5 | Very Satisfied |

th_b_datapolicies

| Name th_b_datapolicies | Label | Location Introduction > Session Satisfaction |
|-------------------------|--------------------------|--|
| Type Multiple Choice | Selection Type SelectOne | Display Style |

Question

University Data Policies and Data Services

Choices

| 0 | Did Not Attend |
|---|-----------------------|
| 1 | Very Dissatisfied |
| 2 | Somewhat Dissatisfied |
| 3 | Neutral |
| 4 | Somewhat Satisfied |
| 5 | Very Satisfied |

th_b_dataservices

| Name | Label | Location |
|-------------------|----------------|------------------------|
| th_b_dataservices | | Introduction > Session |
| | | Satisfaction |
| Туре | Selection Type | Display Style |
| Multiple Choice | SelectOne | |

Question

Research Data Services at the University of Wisconsin-Madison

| 0 | Did Not Attend |
|---|-----------------------|
| 1 | Very Dissatisfied |
| 2 | Somewhat Dissatisfied |
| 3 | Neutral |
| 4 | Somewhat Satisfied |
| 5 | Very Satisfied |



| Name | Introduction > Session Satisfaction |
|-------------------|-------------------------------------|
| Type Statement | |

Statement Text

########## Thursday Afternoon

🗣 th_a_citations

| Name th_a_citations | Label | Introduction > Session Satisfaction |
|---------------------|--------------------------|-------------------------------------|
| '' | Selection Type SelectOne | Display Style |

Question

Supporting Extended Citations in DDI4

Choices

| 0 | Did Not Attend |
|---|-----------------------|
| 1 | Very Dissatisfied |
| 2 | Somewhat Dissatisfied |
| 3 | Neutral |
| 4 | Somewhat Satisfied |
| 5 | Very Satisfied |

🗣 th_a_publichealth

| Name th_a_publichealth | Label | Introduction > Session Satisfaction |
|-------------------------|--------------------------|-------------------------------------|
| Type Multiple Choice | Selection Type SelectOne | Display Style |

Question

Data Discoverability in Public Health

| 0 | Did Not Attend |
|---|-----------------------|
| 1 | Very Dissatisfied |
| 2 | Somewhat Dissatisfied |
| 3 | Neutral |
| 4 | Somewhat Satisfied |

5 Very Satisfied

th_a_translate

| Name th_a_translate | Label | Location Introduction > Session Satisfaction |
|----------------------|--------------------------|--|
| Type Multiple Choice | Selection Type SelectOne | Display Style |

Question

Overviewing the Translating Research in Elder Care Monitoring System (TMS) Data Platform

Choices

| 0 | Did Not Attend |
|---|-----------------------|
| 1 | Very Dissatisfied |
| 2 | Somewhat Dissatisfied |
| 3 | Neutral |
| 4 | Somewhat Satisfied |
| 5 | Very Satisfied |

<page-header>

| Name thu_b_rogatus | Label | Location Introduction > Session Satisfaction |
|-------------------------|--------------------------|--|
| Type Multiple Choice | Selection Type SelectOne | Display Style |

Question

Data Management Module – a new extension for the Rogatus system

Choices

| 0 | Did Not Attend |
|---|-----------------------|
| 1 | Very Dissatisfied |
| 2 | Somewhat Dissatisfied |
| 3 | Neutral |
| 4 | Somewhat Satisfied |
| 5 | Very Satisfied |

f_a_edsurvey

| Name f_a_edsurvey | Label | Introduction > Session Satisfaction |
|-------------------------|--------------------------|-------------------------------------|
| Type Multiple Choice | Selection Type SelectOne | Display Style |

Question

First results from the survey on metadata management in the educational sciences

Choices

| 0 | Did Not Attend |
|---|-----------------------|
| 1 | Very Dissatisfied |
| 2 | Somewhat Dissatisfied |
| 3 | Neutral |
| 4 | Somewhat Satisfied |
| 5 | Very Satisfied |



| Name | Introduction > Session Satisfaction | |
|-------------------|-------------------------------------|--|
| Type Statement | | |

Statement Text

########### Friday Morning

f_a_discoveringstandards

| Name | Label | Location |
|--------------------------|----------------|------------------------|
| f_a_discoveringstandards | | Introduction > Session |
| | | Satisfaction |
| Туре | Selection Type | Display Style |
| Multiple Choice | SelectOne | |

Question

Plenary Session: Discovering Standards

| 0 | Did Not Attend |
|---|-----------------------|
| 1 | Very Dissatisfied |
| 2 | Somewhat Dissatisfied |
| 3 | Neutral |
| 4 | Somewhat Satisfied |

5 Very Satisfied



| Name f_a_midus | Label | Location Introduction > Session Satisfaction |
|-------------------------|--------------------------|--|
| Type Multiple Choice | Selection Type SelectOne | Display Style |

Question

A Next Generation, Reusable, Web-based Data Catalog

Choices

| 0 | Did Not Attend |
|---|-----------------------|
| 1 | Very Dissatisfied |
| 2 | Somewhat Dissatisfied |
| 3 | Neutral |
| 4 | Somewhat Satisfied |
| 5 | Very Satisfied |



| Name f_a_wls | Label | Location Introduction > Session Satisfaction |
|----------------------|--------------------------|--|
| Type Multiple Choice | Selection Type SelectOne | Display Style |

Question

Starting in the middle: The Wisconsin Longitudinal Study and DDI

Choices

| 0 | Did Not Attend |
|---|-----------------------|
| 1 | Very Dissatisfied |
| 2 | Somewhat Dissatisfied |
| 3 | Neutral |
| 4 | Somewhat Satisfied |
| 5 | Very Satisfied |

🐶 f_b_ced2ar

| Name f_b_ced2ar | Label | Introduction > Session Satisfaction |
|----------------------|--------------------------|-------------------------------------|
| Type Multiple Choice | Selection Type SelectOne | Display Style |

Question

Crowdsourcing DDI Development: New features from the CED2AR Project

Choices

| 0 | Did Not Attend |
|---|-----------------------|
| 1 | Very Dissatisfied |
| 2 | Somewhat Dissatisfied |
| 3 | Neutral |
| 4 | Somewhat Satisfied |
| 5 | Very Satisfied |



| Name | Introduction > Session Satisfaction |
|-------------------|-------------------------------------|
| Type Statement | |

Statement Text

############ Friday Afternoon



| Name f_a_vetsa | Label | Introduction > Session Satisfaction |
|----------------------|--------------------------|-------------------------------------|
| Type Multiple Choice | Selection Type SelectOne | Display Style |

Question

Documenting the Vietnam Era Twin Study of Aging

| 0 | Did Not Attend |
|---|-----------------------|
| 1 | Very Dissatisfied |
| 2 | Somewhat Dissatisfied |
| 3 | Neutral |
| 4 | Somewhat Satisfied |

5 Very Satisfied

thu_b_colecticaexcel

| Name thu_b_colecticaexcel | Label | Location Introduction > Session Satisfaction |
|---------------------------|--------------------------|--|
| | Selection Type SelectOne | Display Style |

Question

Documenting Spreadsheets with Colectica for Excel

Choices

| 0 | Did Not Attend |
|---|-----------------------|
| 1 | Very Dissatisfied |
| 2 | Somewhat Dissatisfied |
| 3 | Neutral |
| 4 | Somewhat Satisfied |
| 5 | Very Satisfied |

🗣 f_b_curation

| Name f_b_curation | Label | Introduction > Session Satisfaction |
|----------------------|--------------------------|-------------------------------------|
| Type Multiple Choice | Selection Type SelectOne | Display Style |

Question

An Open Source, DDI-Based Data Curation System for Social Science Data

Choices

| 0 | Did Not Attend |
|---|-----------------------|
| 1 | Very Dissatisfied |
| 2 | Somewhat Dissatisfied |
| 3 | Neutral |
| 4 | Somewhat Satisfied |
| 5 | Very Satisfied |

🐓 f_b_ddidots

| Name f_b_ddidots | Label | Introduction > Session Satisfaction |
|-------------------------|--------------------------|-------------------------------------|
| Type Multiple Choice | Selection Type SelectOne | Display Style |

Question

Connecting the Dots with DDI

Choices

| 0 | Did Not Attend |
|---|-----------------------|
| 1 | Very Dissatisfied |
| 2 | Somewhat Dissatisfied |
| 3 | Neutral |
| 4 | Somewhat Satisfied |
| 5 | Very Satisfied |

🐶 f_a_ddimf

| Name f_a_ddimf | Label | Location Introduction > Session Satisfaction |
|----------------------|--------------------------|--|
| Type Multiple Choice | Selection Type SelectOne | Display Style |

Question

DDI Moving Forward: Update, Feedback, and Suggestions for the Project

Choices

| 0 | Did Not Attend |
|---|-----------------------|
| 1 | Very Dissatisfied |
| 2 | Somewhat Dissatisfied |
| 3 | Neutral |
| 4 | Somewhat Satisfied |
| 5 | Very Satisfied |

f_a_marketing

| Name f_a_marketing | Label | Introduction > Session Satisfaction |
|-------------------------|--------------------------|-------------------------------------|
| Type Multiple Choice | Selection Type SelectOne | Display Style |

Question

Marketing and Generating Partnerships Group Discussion

Choices

| 0 | Did Not Attend |
|---|-----------------------|
| 1 | Very Dissatisfied |
| 2 | Somewhat Dissatisfied |
| 3 | Neutral |
| 4 | Somewhat Satisfied |
| 5 | Very Satisfied |

💎 f_a_close

| Name f_a_close | Label | Introduction > Session Satisfaction |
|----------------------|--------------------------|-------------------------------------|
| Type Multiple Choice | Selection Type SelectOne | Display Style |

Question

Plenary Session: Conference Wrap-Up and Future of NADDI

Choices

| 0 | Did Not Attend |
|---|-----------------------|
| 1 | Very Dissatisfied |
| 2 | Somewhat Dissatisfied |
| 3 | Neutral |
| 4 | Somewhat Satisfied |
| 5 | Very Satisfied |

Conclusion

| Label Conclusion | Location Introduction |
|---------------------|---------------------------|
| Type Sequence | Order InOrderOfAppearance |

🧚 good_value

| Name | Label | Location |
|-----------------|----------------|---------------------------|
| good_value | | Introduction > Conclusion |
| Туре | Selection Type | Display Style |
| Multiple Choice | SelectOne | |

Question

Do you feel that the NADDI conference was a good value?

| 1 | Yes |
|---|-----|
| 2 | No |

futuresuggestions

| Name futuresuggestions | Label | Location Introduction > Conclusion |
|------------------------|----------------|------------------------------------|
| Туре | Minimum Length | Maximum Length |
| Text | | |

Question

Do you have any other suggestions for the future of this conference?



File Name

NADDI2015Evaluation.sav



Type

Text

| Valid | Invalid |
|-------|---------|
| 35 | 0 |

🥸 location1

Type

Text

| Valid | Invalid |
|-------|---------|
| 35 | 0 |



Type

Date/Time (Date)

| Va | id Invalid | d Minimum | Maximum | Mean | StdDev |
|----|------------|-------------|-------------|-----------|--------|
| | 35 | 13660755536 | 13660755559 | 136607555 | 7.02 |



Type

Date/Time (Date)

| Valid | Invalid | Minimum | Maximum | Mean | StdDev |
|-------|---------|-------------|-------------|-------------|--------|
| 35 | 0 | 13647916800 | 13647916800 | 13647916800 | 0 |



Type

Date/Time (Date)

| Valid | Invalid | Minimum | Maximum | Mean | StdDev |
|-------|---------|---------|---------|----------|--------|
| 35 | 0 | 51536 | 51559 | 51547.23 | 7.02 |

internal.created.weekday

| Value | Label | Frequency | % |
|-------|-------|-----------|--------|
| 9 | | 35 | 100.0% |

| Valid | Invalid | Minimum | Maximum | Mean | StdDev |
|-------|---------|---------|---------|------|--------|
| 35 | 0 | 9 | 9 | 9 | 0 |

internal.completed

Type

Date/Time (Date)

| Valid | Invalid | Minimum | Maximum | Mean | StdDev |
|-------|---------|-------------|-------------|-----------|------------|
| 33 | 2 | 13663367962 | 13668579926 | 136636886 | 1081882.07 |

internal.completed.date

Type

Date/Time (Date)

| Valid | Invalid | Minimum | Maximum | Mean | StdDev |
|-------|---------|-------------|-------------|-----------|----------|
| 35 | 0 | 13648003200 | 13648435200 | 136480328 | 88763.64 |



Type

Date/Time (Date)

| Valid | Invalid | Minimum | Maximum | Mean | StdDev |
|-------|---------|---------|---------|----------|----------|
| 35 | 0 | 8171 | 86094 | 68526.17 | 21301.87 |

internal.completed.weekday

| Value | Label | Frequency | % |
|-------|-------|-----------|-------|
| 10 | | 30 | 85.7% |
| 11 | | 2 | 5.7% |
| 12 | | 1 | 2.9% |
| 13 | | 1 | 2.9% |
| 15 | | 1 | 2.9% |

| Valid | Invalid | Minimum | Maximum | Mean | StdDev |
|-------|---------|---------|---------|-------|--------|
| 35 | 0 | 10 | 15 | 10.34 | 1.03 |

internal.cancelled

Type

Date/Time (Date)

| Valid | Invalid |
|-------|---------|
| 0 | 35 |

internal.cancelled.date

Type

Date/Time (Date)

| Invalid | Valid |
|---------|-------|
| 35 | 0 |

internal.cancelled.time

Type

Date/Time (Date)

| Valid | Invalid |
|-------|---------|
| 0 | 35 |

internal.cancelled.weekday

| Value | Label | Frequency | % |
|-------|-------|-----------|--------|
| NaN | | 35 | 100.0% |

| Valid | Invalid |
|-------|---------|
| 0 | 35 |



Label

Location of the conference?

Source Questions

location

Location of the conference?

| Value | Label | Frequency | % |
|-------|----------------|-----------|-------|
| 4 | Satisfied | 3 | 8.6% |
| 5 | Very Satisfied | 32 | 91.4% |

| Valid | Invalid | Minimum | Maximum | Mean | StdDev |
|-------|---------|---------|---------|------|--------|
| 35 | 0 | 4 | 5 | 4.91 | 0.28 |



Label

Conference facilities?

Source Questions

facilities

Conference facilities?

| Value | Label | Frequency | % |
|-------|----------------|-----------|-------|
| 4 | Satisfied | 11 | 31.4% |
| 5 | Very Satisfied | 24 | 68.6% |

| Valid | Invalid | Minimum | Maximum | Mean | StdDev |
|-------|---------|---------|---------|------|--------|
| 35 | 0 | 4 | 5 | 4.69 | 0.47 |



Food options?

Source Questions

food

Food options?

| Value | Label | Frequency | % |
|-------|----------------|-----------|-------|
| NaN | | 1 | 2.9% |
| 2 | Dissatisfied | 1 | 2.9% |
| 3 | Neutral | 2 | 5.7% |
| 4 | Satisfied | 16 | 45.7% |
| 5 | Very Satisfied | 15 | 42.9% |

| Valid | Invalid | Minimum | Maximum | Mean | StdDev |
|-------|---------|---------|---------|------|--------|
| 34 | 1 | 2 | 5 | 4.32 | 0.73 |



Label

Registration and check-in?

Source Questions

registration

Registration and check-in?

| Value | Label | Frequency | % |
|-------|----------------|-----------|-------|
| 3 | Neutral | 1 | 2.9% |
| 4 | Satisfied | 11 | 31.4% |
| 5 | Very Satisfied | 23 | 65.7% |

| Valid | Invalid | Minimum | Maximum | Mean | StdDev |
|-------|---------|---------|---------|------|--------|
| 35 | 0 | 3 | 5 | 4.63 | 0.55 |



Label

Conference content?

Source Questions

content

Conference content?

| Value | Label | Frequency | % |
|-------|----------------|-----------|-------|
| NaN | | 1 | 2.9% |
| 4 | Satisfied | 7 | 20.0% |
| 5 | Very Satisfied | 27 | 77.1% |

| Valid | Invalid | Minimum | Maximum | Mean | StdDev |
|-------|---------|---------|---------|------|--------|
| 34 | 1 | 4 | 5 | 4.79 | 0.41 |



Label

What topics would you like to see addressed in future NADDI conferences?

Source Questions

future_topics

What topics would you like to see addressed in future NADDI conferences?

Type

Text

| Valid | Invalid |
|-------|---------|
| 35 | 0 |



Label

Workshop: Discover the Power of DDI Metadata

Source Questions

wed_ddipower

Workshop: Discover the Power of DDI Metadata

| Value | Label | Frequency | % |
|-------|--------------------|-----------|-------|
| 0 | Did Not Attend | 21 | 60.0% |
| 4 | Somewhat Satisfied | 2 | 5.7% |
| 5 | Very Satisfied | 12 | 34.3% |

| Valid | Invalid | Minimum | Maximum | Mean | StdDev |
|-------|---------|---------|---------|------|--------|
| 35 | 0 | 0 | 5 | 1.94 | 2.42 |



Workshop: Open Data and Metadata Management

Source Questions

wed_mt

Workshop: Open Data and Metadata Management

| Value | Label | Frequency | % |
|-------|--------------------|-----------|-------|
| 0 | Did Not Attend | 20 | 57.1% |
| 3 | Neutral | 1 | 2.9% |
| 4 | Somewhat Satisfied | 5 | 14.3% |
| 5 | Very Satisfied | 9 | 25.7% |

| Valid | Invalid | Minimum | Maximum | Mean | StdDev |
|-------|---------|---------|---------|------|--------|
| 35 | 0 | 0 | 5 | 1.94 | 2.31 |



Label

Keynote Address: From 'Data Discoverability' to 'Data Navigability'

Source Questions

th_a_keynote

Keynote Address: From 'Data Discoverability' to 'Data Navigability'

| Value | Label | Frequency | % |
|-------|--------------------|-----------|-------|
| 0 | Did Not Attend | 2 | 5.7% |
| 3 | Neutral | 2 | 5.7% |
| 4 | Somewhat Satisfied | 11 | 31.4% |
| 5 | Very Satisfied | 20 | 57.1% |

| Valid | Invalid | Minimum | Maximum | Mean | StdDev |
|-------|---------|---------|---------|------|--------|
| 35 | 0 | 0 | 5 | 4.29 | 1.23 |



Label

Data Capture: Tracking data from source to results

Source Questions

th_a_data_capture

Data Capture: Tracking data from source to results

| Value | Label | Frequency | % |
|-------|--------------------|-----------|-------|
| NaN | | 4 | 11.4% |
| 0 | Did Not Attend | 11 | 31.4% |
| 3 | Neutral | 5 | 14.3% |
| 4 | Somewhat Satisfied | 4 | 11.4% |
| 5 | Very Satisfied | 11 | 31.4% |

| Valid | Invalid | Minimum | Maximum | Mean | StdDev |
|-------|---------|---------|---------|------|--------|
| 31 | 4 | 0 | 5 | 2.77 | 2.2 |



Label

International clinical research collaborations using DDI Lifecycle - CHARM's growing pains.

Source Questions

th_a_clinical

International clinical research collaborations using DDI Lifecycle - CHARM's growing pains.

| Value | Label | Frequency | % |
|-------|--------------------|-----------|-------|
| NaN | | 1 | 2.9% |
| 0 | Did Not Attend | 12 | 34.3% |
| 3 | Neutral | 3 | 8.6% |
| 4 | Somewhat Satisfied | 4 | 11.4% |
| 5 | Very Satisfied | 15 | 42.9% |

| Valid | Invalid | Minimum | Maximum | Mean | StdDev |
|-------|---------|---------|---------|------|--------|
| 34 | 1 | 0 | 5 | 2.94 | 2.28 |



Label

University Data Policies and Data Services

Source Questions

th_b_datapolicies

University Data Policies and Data Services

| Value | Label | Frequency | % |
|-------|--------------------|-----------|-------|
| 0 | Did Not Attend | 22 | 62.9% |
| 4 | Somewhat Satisfied | 4 | 11.4% |
| 5 | Very Satisfied | 9 | 25.7% |

| Valid | Invalid | Minimum | Maximum | Mean | StdDev |
|-------|---------|---------|---------|------|--------|
| 35 | 0 | 0 | 5 | 1.74 | 2.32 |

th_b_dataservices

Label

Research Data Services at the University of Wisconsin-Madison

Source Questions

th_b_dataservices

Research Data Services at the University of Wisconsin-Madison

| Value | Label | Frequency | % |
|-------|--------------------|-----------|-------|
| NaN | | 1 | 2.9% |
| 0 | Did Not Attend | 20 | 57.1% |
| 3 | Neutral | 1 | 2.9% |
| 4 | Somewhat Satisfied | 6 | 17.1% |
| 5 | Very Satisfied | 7 | 20.0% |

| Valid | Invalid | Minimum | Maximum | Mean | StdDev |
|-------|---------|---------|---------|------|--------|
| 34 | 1 | 0 | 5 | 1.82 | 2.25 |

th_a_citations

Label

Supporting Extended Citations in DDI4

Source Questions

th_a_citations

Supporting Extended Citations in DDI4

| Value | Label | Frequency | % |
|-------|----------------|-----------|-------|
| NaN | | 1 | 2.9% |
| 0 | Did Not Attend | 8 | 22.9% |

| 3 | Neutral | 3 | 8.6% |
|---|--------------------|----|-------|
| 4 | Somewhat Satisfied | 14 | 40.0% |
| 5 | Very Satisfied | 9 | 25.7% |

| Valid | Invalid | Minimum | Maximum | Mean | StdDev |
|-------|---------|---------|---------|------|--------|
| 34 | 1 | 0 | 5 | 3.24 | 1.91 |



Data Discoverability in Public Health

Source Questions

th_a_publichealth

Data Discoverability in Public Health

| Value | Label | Frequency | % |
|-------|--------------------|-----------|-------|
| 0 | Did Not Attend | 9 | 25.7% |
| 3 | Neutral | 2 | 5.7% |
| 4 | Somewhat Satisfied | 8 | 22.9% |
| 5 | Very Satisfied | 16 | 45.7% |

| Valid | Invalid | Minimum | Maximum | Mean | StdDev |
|-------|---------|---------|---------|------|--------|
| 35 | 0 | 0 | 5 | 3.37 | 2.09 |



Labe

Overviewing the Translating Research in Elder Care Monitoring System (TMS) Data Platform

Source Questions

th_a_translate

Overviewing the Translating Research in Elder Care Monitoring System (TMS) Data Platform

| Value | Label | Frequency | % |
|-------|--------------------|-----------|-------|
| NaN | | 2 | 5.7% |
| 0 | Did Not Attend | 18 | 51.4% |
| 4 | Somewhat Satisfied | 3 | 8.6% |
| 5 | Very Satisfied | 12 | 34.3% |

| Valid | Invalid | Minimum | Maximum | Mean | StdDev |
|-------|---------|---------|---------|------|--------|
|-------|---------|---------|---------|------|--------|

| 33 | 2 | 0 | 5 | 2.18 | 2.44 |
|----|---|---|---|------|------|
| | | | | | |



Data Management Module? a new extension for the Rogatus system

Source Questions

thu_b_rogatus

Data Management Module – a new extension for the Rogatus system

| Value | Label | Frequency | % |
|-------|--------------------|-----------|-------|
| 0 | Did Not Attend | 17 | 48.6% |
| 3 | Neutral | 2 | 5.7% |
| 4 | Somewhat Satisfied | 6 | 17.1% |
| 5 | Very Satisfied | 10 | 28.6% |

| Valid | Invalid | Minimum | Maximum | Mean | StdDev |
|-------|---------|---------|---------|------|--------|
| 35 | 0 | 0 | 5 | 2.29 | 2.31 |



Label

Documenting Spreadsheets with Colectica for Excel

Source Questions

thu_b_colecticaexcel

Documenting Spreadsheets with Colectica for Excel

| Value | Label | Frequency | % |
|-------|--------------------|-----------|-------|
| NaN | | 2 | 5.7% |
| 0 | Did Not Attend | 19 | 54.3% |
| 4 | Somewhat Satisfied | 2 | 5.7% |
| 5 | Very Satisfied | 12 | 34.3% |

| Valid | Invalid | Minimum | Maximum | Mean | StdDev |
|-------|---------|---------|---------|------|--------|
| 33 | 2 | 0 | 5 | 2.06 | 2.45 |



Plenary Session: Discovering Standards

Source Questions

$f_a_discovering standards$

Plenary Session: Discovering Standards

| Value | Label | Frequency | % |
|-------|--------------------|-----------|-------|
| 0 | Did Not Attend | 5 | 14.3% |
| 4 | Somewhat Satisfied | 4 | 11.4% |
| 5 | Very Satisfied | 26 | 74.3% |

| Valid | Invalid | Minimum | Maximum | Mean | StdDev |
|-------|---------|---------|---------|------|--------|
| 35 | 0 | 0 | 5 | 4.17 | 1.76 |



Label

A Next Generation, Reusable, Web-based Data Catalog

Source Questions

f_a_midus

A Next Generation, Reusable, Web-based Data Catalog

| Value | Label | Frequency | % |
|-------|--------------------|-----------|-------|
| 0 | Did Not Attend | 7 | 20.0% |
| 3 | Neutral | 2 | 5.7% |
| 4 | Somewhat Satisfied | 5 | 14.3% |
| 5 | Very Satisfied | 21 | 60.0% |

| Valid | Invalid | Minimum | Maximum | Mean | StdDev |
|-------|---------|---------|---------|------|--------|
| 35 | 0 | 0 | 5 | 3.74 | 1.98 |



Label

Starting in the middle: The Wisconsin Longitudinal Study and DDI

Source Questions

f_a_wls

Starting in the middle: The Wisconsin Longitudinal Study and DDI

| Value | Label | Frequency | % |
|-------|-----------------------|-----------|-------|
| NaN | | 1 | 2.9% |
| 0 | Did Not Attend | 15 | 42.9% |
| 2 | Somewhat Dissatisfied | 2 | 5.7% |
| 4 | Somewhat Satisfied | 5 | 14.3% |
| 5 | Very Satisfied | 12 | 34.3% |

| Valid | Invalid | Minimum | Maximum | Mean | StdDev |
|-------|---------|---------|---------|------|--------|
| 34 | 1 | 0 | 5 | 2.47 | 2.34 |



Crowdsourcing DDI Development: New features from the CED2AR Project

Source Questions

f_b_ced2ar

Crowdsourcing DDI Development: New features from the CED2AR Project

| Value | Label | Frequency | % |
|-------|--------------------|-----------|-------|
| 0 | Did Not Attend | 21 | 60.0% |
| 3 | Neutral | 1 | 2.9% |
| 4 | Somewhat Satisfied | 3 | 8.6% |
| 5 | Very Satisfied | 10 | 28.6% |

| Valid | Invalid | Minimum | Maximum | Mean | StdDev |
|-------|---------|---------|---------|------|--------|
| 35 | 0 | 0 | 5 | 1.86 | 2.34 |



Label

Documenting the Vietnam Era Twin Study of Aging

Source Questions

f_a_vetsa

Documenting the Vietnam Era Twin Study of Aging

| Value | Label | Frequency | % |
|-------|----------------|-----------|-------|
| NaN | | 1 | 2.9% |
| 0 | Did Not Attend | 23 | 65.7% |

| 4 | Somewhat Satisfied | 1 | 2.9% |
|---|--------------------|----|-------|
| 5 | Very Satisfied | 10 | 28.6% |

| Valid | Invalid | Minimum | Maximum | Mean | StdDev |
|-------|---------|---------|---------|------|--------|
| 34 | 1 | 0 | 5 | 1.59 | 2.34 |



An Open Source, DDI?Based Data Curation System for Social Science Data

Source Questions

f_b_curation

An Open Source, DDI-Based Data Curation System for Social Science Data

| Value | Label | Frequency | % |
|-------|--------------------|-----------|-------|
| 0 | Did Not Attend | 14 | 40.0% |
| 4 | Somewhat Satisfied | 9 | 25.7% |
| 5 | Very Satisfied | 12 | 34.3% |

| Valid | Invalid | Minimum | Maximum | Mean | StdDev |
|-------|---------|---------|---------|------|--------|
| 35 | 0 | 0 | 5 | 2.74 | 2.31 |



Label

First results from the survey on metadata management in the educational sciences

Source Questions

f_a_edsurvey

First results from the survey on metadata management in the educational sciences

| Value | Label | Frequency | % |
|-------|--------------------|-----------|-------|
| 0 | Did Not Attend | 24 | 68.6% |
| 4 | Somewhat Satisfied | 2 | 5.7% |
| 5 | Very Satisfied | 9 | 25.7% |

| Valid | Invalid | Minimum | Maximum | Mean | StdDev |
|-------|---------|---------|---------|------|--------|
| 35 | 0 | 0 | 5 | 1.51 | 2.28 |



Connecting the Dots with DDI

Source Questions

f_b_ddidots

Connecting the Dots with DDI

| Value | Label | Frequency | % |
|-------|--------------------|-----------|-------|
| 0 | Did Not Attend | 12 | 34.3% |
| 3 | Neutral | 5 | 14.3% |
| 4 | Somewhat Satisfied | 6 | 17.1% |
| 5 | Very Satisfied | 12 | 34.3% |

| Valid | Invalid | Minimum | Maximum | Mean | StdDev |
|-------|---------|---------|---------|------|--------|
| 35 | 0 | 0 | 5 | 2.83 | 2.18 |



Label

DDI Moving Forward: Update, Feedback, and Suggestions for the Project

Source Questions

f_a_ddimf

DDI Moving Forward: Update, Feedback, and Suggestions for the Project

| Value | Label | Frequency | % |
|-------|-----------------------|-----------|-------|
| 0 | Did Not Attend | 4 | 11.4% |
| 2 | Somewhat Dissatisfied | 2 | 5.7% |
| 3 | Neutral | 2 | 5.7% |
| 4 | Somewhat Satisfied | 10 | 28.6% |
| 5 | Very Satisfied | 17 | 48.6% |

| Valid | Invalid | Minimum | Maximum | Mean | StdDev |
|-------|---------|---------|---------|------|--------|
| 35 | 0 | 0 | 5 | 3.86 | 1.63 |



Label

Marketing and Generating Partnerships Group Discussion

Source Questions

f_a_marketing

Marketing and Generating Partnerships Group Discussion

| Value | Label | Frequency | % |
|-------|--------------------|-----------|-------|
| 0 | Did Not Attend | 5 | 14.3% |
| 3 | Neutral | 1 | 2.9% |
| 4 | Somewhat Satisfied | 7 | 20.0% |
| 5 | Very Satisfied | 22 | 62.9% |

| Valid | Invalid | Minimum | Maximum | Mean | StdDev |
|-------|---------|---------|---------|------|--------|
| 35 | 0 | 0 | 5 | 4.03 | 1.74 |



Label

Plenary Session: Conference Wrap-Up and Future of NADDI

Source Questions

f_a_close

Plenary Session: Conference Wrap-Up and Future of NADDI

| Value | Label | Frequency | % |
|-------|--------------------|-----------|-------|
| NaN | | 2 | 5.7% |
| 0 | Did Not Attend | 6 | 17.1% |
| 3 | Neutral | 2 | 5.7% |
| 4 | Somewhat Satisfied | 6 | 17.1% |
| 5 | Very Satisfied | 19 | 54.3% |

| Valid | Invalid | Minimum | Maximum | Mean | StdDev |
|-------|---------|---------|---------|------|--------|
| 33 | 2 | 0 | 5 | 3.79 | 1.9 |



Label

Do you feel that the NADDI conference was a good value?

Source Questions

good_value

Do you feel that the NADDI conference was a good value?

| Valu | e Label | Frequency | % |
|------|---------|-----------|-------|
| Nai | 1 | 4 | 11.4% |
| | . Yes | 31 | 88.6% |

| Valid | Invalid | Minimum | Maximum | Mean | StdDev |
|-------|---------|---------|---------|------|--------|
| 31 | 4 | 1 | 1 | 1 | 0 |



Do you have any other suggestions for the future of this conference?

Source Questions

futuresuggestions

Do you have any other suggestions for the future of this conference?

Type

Text

| Valid | Invalid |
|-------|---------|
| 35 | 0 |



Subtitle: Document, Discover, and Interoperate

Spatial Coverage

Edmonton, Alberta

Data Collection

Post Conference Evaluation 2016





Statement Text

Please give us some feedback on the conference.

This is a survey of people who attended the 2015 North American Data Documentation Initiative Conference. Your participation in the survey is completely optional.

Your responses will be helpful in evaluating this year's conference and in planning future conferences.

Questions about the survey can be addressed to James Doiron at jdoiron@ualberta.ca

Thank you for attending the NADDI 2016 conference!

Demographics

| Label Demographics | Location Sequence |
|--------------------|---------------------|
| Туре | Order |
| Sequence | InOrderOfAppearance |

demo_reason_interested

| Name demo_reason_interested | Label | Location Sequence > Demographics |
|-----------------------------|--------------------------|----------------------------------|
| Type Multiple Choice | Selection Type SelectOne | Display Style |

Question

Please indicate the reason that DDI/NADDI most interests you.

Choices

| 1 | Research use |
|---|------------------------------|
| 2 | Tool development/programming |
| 3 | Libraries/archiving |
| 4 | Other |

🗣 demo_reason_interested_text

| Name demo_reason_interested_text | Label | Location Sequence > Demographics |
|----------------------------------|----------------|----------------------------------|
| Туре | Minimum Length | Maximum Length |
| Text | | |

Question

Please indicate the reason that DDI/NADDI most interests you - other, please specify

| 2.1 | | | | | |
|-----|-----|------|-------|---------|----|
| | | 0.00 | 300 | ro | _ |
| | E . | ામા | 11.03 | E (0) | L= |

| Name | Label | Location |
|-----------|-------|-------------------------|
| demo_role | | Sequence > Demographics |

| Туре | Selection Type | Display Style |
|-----------------|----------------|---------------|
| Multiple Choice | SelectOne | |

Question

Please indicate your primary designation/role:

Choices

| 1 | Faculty/Academic |
|---|------------------------|
| 2 | Student |
| 3 | Research staff/support |
| 4 | Private sector |
| 5 | Other |

demo_role_text

| Name | Label | Location |
|----------------|----------------|-------------------------|
| demo_role_text | | Sequence > Demographics |
| Туре | Minimum Length | Maximum Length |
| Text | | |

Question

Please indicate your primary designation/role - other, please specify

💎 demo_attended

| Name demo_attended | Label | Location Sequence > Demographics |
|--------------------|----------------|----------------------------------|
| Туре | Selection Type | Display Style |
| Multiple Choice | SelectOne | |

Question

Have you attended a NADDI conference previously?

Choices

| 1 | Yes |
|---|-----|
| 2 | No |

🧚 demo_learned_naddi

| Name | Label | Location |
|--------------------|----------------|-------------------------|
| demo_learned_naddi | | Sequence > Demographics |
| Туре | Selection Type | Display Style |
| Multiple Choice | SelectOne | |

Question

Where did you first hear about NADDI?

| 1 | Word of mouth |
|---|---|
| 2 | Website (i.e., NADDI, DDI Alliance, IASSIST, etc) |
| 3 | List serv (i.e., NADDI, DDI Alliance, IASSIST, etc) |
| 4 | Other |

demo_learned_naddi_text

| Sequence > Demographics |
|-------------------------|
| gth Maximum Length |
| |

Question

Where did you first hear about NADDI? - other, please specify

Overall Satisfaction

| Label Overall Satisfaction | Location Sequence |
|----------------------------|---------------------|
| Overall Satisfaction | sequence |
| Туре | Order |
| Sequence | InOrderOfAppearance |

Statement

| Name | Location Sequence > Overall Satisfaction |
|-----------|--|
| Туре | |
| Statement | |

Statement Text

Overall, how satisfied were you with the \dots

location

| Name location | Label | Location Sequence > Overall Satisfaction |
|------------------|----------------|--|
| Туре | Selection Type | Display Style |
| Multiple Choice | SelectOne | |

Question

Location of the conference?

| 1 | Very Dissatisfied |
|---|-------------------|
| 2 | Dissatisfied |
| 3 | Neutral |
| 4 | Satisfied |

5 Very Satisfied

facilities

| Name facilities | Label | Location Sequence > Overall Satisfaction |
|-----------------|----------------|--|
| Туре | Selection Type | Display Style |
| Multiple Choice | SelectOne | |

Question

Conference facilities?

Choices

| 1 | Very Dissatisfied |
|---|-------------------|
| 2 | Dissatisfied |
| 3 | Neutral |
| 4 | Satisfied |
| 5 | Very Satisfied |

💎 food

| Name food | Label | Location Sequence > Overall Satisfaction |
|-----------------|----------------|--|
| Type | Selection Type | Display Style |
| Multiple Choice | SelectOne | |

Question

Food options?

Choices

| 1 | Very Dissatisfied |
|---|-------------------|
| 2 | Dissatisfied |
| 3 | Neutral |
| 4 | Satisfied |
| 5 | Very Satisfied |

registration

| Name registration | Label | Location Sequence > Overall Satisfaction |
|-------------------|----------------|--|
| Туре | Selection Type | Display Style |
| Multiple Choice | SelectOne | |

Question

Registration and check-in?

Choices

| 1 | Very Dissatisfied |
|---|-------------------|
| 2 | Dissatisfied |
| 3 | Neutral |
| 4 | Satisfied |
| 5 | Very Satisfied |

🤏 content

| Name | Label | Location |
|-----------------|----------------|---------------------------------|
| content | | Sequence > Overall Satisfaction |
| Туре | Selection Type | Display Style |
| Multiple Choice | SelectOne | |

Question

Conference content?

Choices

| 1 | Very Dissatisfied |
|---|-------------------|
| 2 | Dissatisfied |
| 3 | Neutral |
| 4 | Satisfied |
| 5 | Very Satisfied |

future_topics

| Name | Label | Location |
|---------------|----------------|---------------------------------|
| future_topics | | Sequence > Overall Satisfaction |
| Туре | Minimum Length | Maximum Length |
| Text | | |

Question

What topics would you like to see addressed in future NADDI conferences?

Workshop Satisfaction

| Label Workshop Satisfaction | Location Sequence |
|-----------------------------|---------------------------|
| Type Sequence | Order InOrderOfAppearance |



| Name | Location Sequence > Workshop Satisfaction |
|-------------------|---|
| Type Statement | |

Statement Text

Overall, how satisfied were you with each of the following workshops (if you did not attend the workshop or session please mark "Did not attend"):

| • wed_dataverse | | |
|----------------------|--------------------------|----------------------------------|
| Name wed_dataverse | Label | Sequence > Workshop Satisfaction |
| Type Multiple Choice | Selection Type SelectOne | Display Style |

Question

Documenting and Managing Your Data With Dataverse

Choices

| 0 | Did Not Attend |
|---|-----------------------|
| 1 | Very Dissatisfied |
| 2 | Somewhat Dissatisfied |
| 3 | Neutral |
| 4 | Somewhat Satisfied |
| 5 | Very Satisfied |

Name wed_dv_comments Label Location Sequence > Workshop Satisfaction Type Minimum Length Maximum Length

Question

 $\label{lem:comments} \mbox{Commenting and Managing Your Data With Dataverse}$

| • wed_colectica | | |
|-------------------------|--------------------------|---|
| Name wed_colectica | Label | Location Sequence > Workshop Satisfaction |
| Type Multiple Choice | Selection Type SelectOne | Display Style |

Question

Documenting Questionnaires and Datasets with DDI: A hands-on Introduction with Colectica

Choices

| 0 | Did Not Attend |
|---|-----------------------|
| 1 | Very Dissatisfied |
| 2 | Somewhat Dissatisfied |
| 3 | Neutral |
| 4 | Somewhat Satisfied |
| 5 | Very Satisfied |

wed_col_comments

| Name wed_col_comments | Label | Sequence > Workshop Satisfaction |
|-----------------------|----------------|----------------------------------|
| Type Text | Minimum Length | Maximum Length |

Question

Comments on Documenting Questionnaires and Datasets with DDI: A hands-on Introduction with Colectica

| wed_mtna | | | |
|-------------------------|--------------------------|----------------------------------|--|
| Name | Label | Location | |
| wed_mtna | | Sequence > Workshop Satisfaction | |
| Type Multiple Choice | Selection Type SelectOne | Display Style | |

Question

Delivering Open Data and Statistics as a Service

| 0 | Did Not Attend |
|---|-----------------------|
| 1 | Very Dissatisfied |
| 2 | Somewhat Dissatisfied |
| 3 | Neutral |
| 4 | Somewhat Satisfied |
| 5 | Very Satisfied |



| Name wed_mtna_comments | Label | Location Sequence > Workshop Satisfaction |
|------------------------|----------------|---|
| Type Text | Minimum Length | Maximum Length |

Question

Comments on Delivering Open Data and Statistics as a Service

💎 wed_opendata

| Name wed_opendata | Label | Sequence > Workshop Satisfaction |
|-------------------------|--------------------------|----------------------------------|
| Type Multiple Choice | Selection Type SelectOne | Display Style |

Question

Documenting Open Data: Metadata for Discovery, Access and Reuse

Choices

| 0 | Did Not Attend |
|---|-----------------------|
| 1 | Very Dissatisfied |
| 2 | Somewhat Dissatisfied |
| 3 | Neutral |
| 4 | Somewhat Satisfied |
| 5 | Very Satisfied |

wed_od_comments

| Name wed_od_comments | Label | Sequence > Workshop Satisfaction |
|----------------------|----------------|----------------------------------|
| Type Text | Minimum Length | Maximum Length |

Question

Comments on Documenting Open Data: Metadata for Discovery, Access and Reuse

Session Satistfaction

| Label | Location |
|-----------------------|---------------------------|
| Session Satistfaction | Sequence |
| Type Sequence | Order InOrderOfAppearance |



| ession Satistfaction |
|----------------------|
| |
| |

Statement Text

Overall, how satisfied were you with each of the following conference sessions (if you did not attend the workshop or session please mark "Did not attend"):

| Statement | |
|-------------------|---|
| Name | Location Sequence > Session Satistfaction |
| Type Statement | |

Statement Text

############# Thursday

| thu_keynote | | |
|-------------------------|--------------------------|---|
| Name thu_keynote | Label | Location Sequence > Session Satistfaction |
| Type Multiple Choice | Selection Type SelectOne | Display Style |

Question

Keynote address (Lawrence Richer): How do we introduce metadata to researchers and clinicians?

Choices

| 0 | Did Not Attend |
|---|-----------------------|
| 1 | Very Dissatisfied |
| 2 | Somewhat Dissatisfied |
| 3 | Neutral |
| 4 | Somewhat Satisfied |
| 5 | Very Satisfied |

Name thu_midus Label Location Sequence > Session Satistfaction Type Selection Type Multiple Choice SelectOne Location Sequence > Session Satistfaction Display Style

Question

Premiere of the MIDUS Colectica Portal

| 0 | Did Not Attend |
|---|-----------------------|
| 1 | Very Dissatisfied |
| 2 | Somewhat Dissatisfied |
| 3 | Neutral |
| 4 | Somewhat Satisfied |
| 5 | Very Satisfied |

| ? | thu | _cdca |
|---|-----|-------|
| | | |

| Name thu_cdca | Label | Location Sequence > Session Satistfaction |
|------------------|----------------|---|
| Туре | Selection Type | Display Style |
| Multiple Choice | SelectOne | |

Question

Developing metadata and documentation for the Child Data Centre of Alberta (CDCA), a data sharing platform to facilitate secondary research

Choices

| 0 | Did Not Attend |
|---|-----------------------|
| 1 | Very Dissatisfied |
| 2 | Somewhat Dissatisfied |
| 3 | Neutral |
| 4 | Somewhat Satisfied |
| 5 | Very Satisfied |



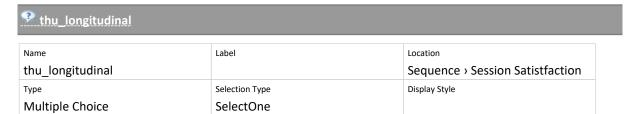
| Name | Label | Location |
|-----------------|----------------|----------------------------------|
| thu_qual_ddi4 | | Sequence > Session Satistfaction |
| Туре | Selection Type | Display Style |
| Multiple Choice | SelectOne | |

Question

Qualitative Data in DDI Views (DDI4)

| 0 | Did Not Attend |
|---|-----------------------|
| 1 | Very Dissatisfied |
| 2 | Somewhat Dissatisfied |
| 3 | Neutral |
| 4 | Somewhat Satisfied |

5 Very Satisfied



Question

Lessons learned in supporting major longitudinal research projects with metadata, and in using metadata for rules-based data ingestion in a secure data repository

Choices

| 0 | Did Not Attend |
|---|-----------------------|
| 1 | Very Dissatisfied |
| 2 | Somewhat Dissatisfied |
| 3 | Neutral |
| 4 | Somewhat Satisfied |
| 5 | Very Satisfied |

thu_bridge

| Name thu bridge | Label | Location Sequence > Session Satistfaction |
|--------------------|----------------|---|
| Туре | Selection Type | Display Style |
| Multiple Choice | SelectOne | |

Question

Bridging the divide between Special Collections and contemporary research data description)

Choices

| 0 | Did Not Attend |
|---|-----------------------|
| 1 | Very Dissatisfied |
| 2 | Somewhat Dissatisfied |
| 3 | Neutral |
| 4 | Somewhat Satisfied |
| 5 | Very Satisfied |

🍄 thu_hail

| Name | Label | Location |
|----------|-------|----------------------------------|
| thu_hail | | Sequence > Session Satistfaction |

| Туре | Selection Type | Display Style |
|-----------------|----------------|---------------|
| Multiple Choice | SelectOne | |

Question

Hail Data!

Choices

| 0 | Did Not Attend |
|---|-----------------------|
| 1 | Very Dissatisfied |
| 2 | Somewhat Dissatisfied |
| 3 | Neutral |
| 4 | Somewhat Satisfied |
| 5 | Very Satisfied |

thu_timespace

| Name thu_timespace | Label | Location Sequence > Session Satistfaction |
|--------------------|----------------|---|
| Туре | Selection Type | Display Style |
| Multiple Choice | SelectOne | |

Question

Metadata Requirements for Time-Based Media

Choices

| 0 | Did Not Attend |
|---|-----------------------|
| 1 | Very Dissatisfied |
| 2 | Somewhat Dissatisfied |
| 3 | Neutral |
| 4 | Somewhat Satisfied |
| 5 | Very Satisfied |

🌮 thu_geospatial

| Name thu_geospatial | Label | Location Sequence > Session Satistfaction |
|------------------------|----------------|---|
| Туре | Selection Type | Display Style |
| Multiple Choice | SelectOne | |

Question

Geospatial content in DDI

| 0 | Did Not Attend |
|---|-------------------|
| 1 | Very Dissatisfied |

| 2 | Somewhat Dissatisfied |
|---|-----------------------|
| 3 | Neutral |
| 4 | Somewhat Satisfied |
| 5 | Very Satisfied |

thu_poster 🎔

| Name thu_poster | Label | Location Sequence > Session Satistfaction |
|-------------------------|--------------------------|---|
| Type Multiple Choice | Selection Type SelectOne | Display Style |

Question

Poster Session: Let's Interoperate!

Choices

| 0 | Did Not Attend |
|---|-----------------------|
| 1 | Very Dissatisfied |
| 2 | Somewhat Dissatisfied |
| 3 | Neutral |
| 4 | Somewhat Satisfied |
| 5 | Very Satisfied |

Statement

| Name | Location Sequence > Session Satistfaction |
|-------------------|---|
| Type Statement | |

Statement Text

############# Friday

fri_plenary

| Name fri_plenary | Label | Location Sequence > Session Satistfaction |
|---------------------|----------------|---|
| Туре | Selection Type | Display Style |
| Multiple Choice | SelectOne | |

Question

Closing plenary (Larry Hoyle)

| 0 |
|---|
|---|

| 1 | Very Dissatisfied |
|---|-----------------------|
| 2 | Somewhat Dissatisfied |
| 3 | Neutral |
| 4 | Somewhat Satisfied |
| 5 | Very Satisfied |

👎 fri_mtna

| Name fri_mtna | Label | Location Sequence > Session Satistfaction |
|------------------|----------------|---|
| Туре | Selection Type | Display Style |
| Multiple Choice | SelectOne | |

Question

MTNA-RDS: Metadata Powered Statistical Data as a Service

Choices

| 0 | Did Not Attend |
|---|-----------------------|
| 1 | Very Dissatisfied |
| 2 | Somewhat Dissatisfied |
| 3 | Neutral |
| 4 | Somewhat Satisfied |
| 5 | Very Satisfied |

💎 fri_ddiweb

| Name | Label | Location |
|-----------------|----------------|----------------------------------|
| fri_ddiweb | | Sequence > Session Satistfaction |
| Туре | Selection Type | Display Style |
| Multiple Choice | SelectOne | |

Question

DDI Website Renewal: The good, the bad, and the ugly

| 0 | Did Not Attend |
|---|-----------------------|
| 1 | Very Dissatisfied |
| 2 | Somewhat Dissatisfied |
| 3 | Neutral |
| 4 | Somewhat Satisfied |
| 5 | Very Satisfied |



| → Session Satistfaction |
|-------------------------|
| |
| |

Question

Supporting different flavours of DDI in odesi: An overview of metadata from two data repository systems

Choices

| 0 | Did Not Attend |
|---|-----------------------|
| 1 | Very Dissatisfied |
| 2 | Somewhat Dissatisfied |
| 3 | Neutral |
| 4 | Somewhat Satisfied |
| 5 | Very Satisfied |

💎 fri_colectica_portal

| Name fri_colectica_portal | Label | Location Sequence > Session Satistfaction |
|---------------------------|----------------|---|
| Туре | Selection Type | Display Style |
| Multiple Choice | SelectOne | |

Question

A Reusable Web Portal for Complex Data

Choices

| 0 | Did Not Attend |
|---|-----------------------|
| 1 | Very Dissatisfied |
| 2 | Somewhat Dissatisfied |
| 3 | Neutral |
| 4 | Somewhat Satisfied |
| 5 | Very Satisfied |

👎 friday_json

| Name friday_json | Label | Location Sequence > Session Satistfaction |
|------------------|----------------|---|
| Туре | Selection Type | Display Style |
| Multiple Choice | SelectOne | |

Question

Metadata Management in JSON

Choices

| 0 | Did Not Attend |
|---|-----------------------|
| 1 | Very Dissatisfied |
| 2 | Somewhat Dissatisfied |
| 3 | Neutral |
| 4 | Somewhat Satisfied |
| 5 | Very Satisfied |

🗣 friday_bls

| Name friday_bls | Label | Location Sequence > Session Satistfaction |
|-------------------------|--------------------------|---|
| Type Multiple Choice | Selection Type SelectOne | Display Style |

Question

Using DDI and Colectica to document the US Consumer Expenditure Survey

Choices

| 0 | Did Not Attend |
|---|-----------------------|
| 1 | Very Dissatisfied |
| 2 | Somewhat Dissatisfied |
| 3 | Neutral |
| 4 | Somewhat Satisfied |
| 5 | Very Satisfied |

fri_curation

| Name | Label | Location |
|-----------------|----------------|----------------------------------|
| fri_curation | | Sequence > Session Satistfaction |
| Туре | Selection Type | Display Style |
| Multiple Choice | SelectOne | |

Question

Ensuring Long Term Access to Quality Data: A DDI-based Curation System

| 0 | Did Not Attend |
|---|-----------------------|
| 1 | Very Dissatisfied |
| 2 | Somewhat Dissatisfied |
| 3 | Neutral |
| 4 | Somewhat Satisfied |

5 Very Satisfied

Conclusion

| Label | Location |
|------------|---------------------|
| Conclusion | Sequence |
| Туре | Order |
| Sequence | InOrderOfAppearance |

good_value

| Name good_value | Label | Location Sequence > Conclusion |
|-----------------|----------------|--------------------------------|
| Туре | Selection Type | Display Style |
| Multiple Choice | SelectOne | |

Question

Do you feel that the NADDI conference was a good value?

Choices

| 1 | Yes |
|---|-----|
| 2 | No |

futuresuggestions

| Name futuresuggestions | Label | Location Sequence > Conclusion |
|------------------------|----------------|--------------------------------|
| Type Text | Minimum Length | Maximum Length |

Question

Do you have any other suggestions for the future of this conference?



File Name

NADDI2016Evaluation.sav



Type

Text

| | Valid | Invalid |
|---|-------|---------|
| ĺ | 26 | 0 |



Text

| Valid | Invalid |
|-------|---------|
| 26 | 0 |



Type

Date/Time (Date)

| Valid | Invalid | Minimum | Maximum | Mean | StdDev |
|-------|---------|-------------|-------------|-----------|--------|
| 24 | 2 | 13689712078 | 13689712105 | 136897120 | 13.79 |



Type

Date/Time (Date)

| StdDev | Mean | Maximum | Minimum | Invalid | Valid |
|-----------|-----------|-------------|-------------|---------|-------|
| 187831.17 | 136793996 | 13679452800 | 13678761600 | 0 | 26 |

internal.created.time

Type

Date/Time (Date)

| Valid | Invalid | Minimum | Maximum | Mean | StdDev |
|-------|---------|---------|---------|----------|--------|
| 26 | 0 | 61368 | 64105 | 63900.31 | 678.9 |

internal.created.weekday

| Value | Label | Frequency | % |
|-------|-------|-----------|-------|
| 8 | | 24 | 92.3% |
| 31 | | 2 | 7.7% |

| Valid | Invalid | Minimum | Maximum | Mean | StdDev |
|-------|---------|---------|---------|------|--------|
| 26 | 0 | 8 | 31 | 9.77 | 6.25 |



Date/Time (Date)

| Valid | Invalid | Minimum | Maximum | Mean | StdDev |
|-------|---------|-------------|-------------|-----------|---------|
| 24 | 2 | 13689713968 | 13689720385 | 136897172 | 2337.11 |



Type

Date/Time (Date)

| Valid | Invalid | Minimum | Maximum | Mean | StdDev |
|-------|---------|-------------|-------------|-----------|-----------|
| 26 | 0 | 13678761600 | 13679452800 | 136793996 | 187831.17 |



Type

Date/Time (Date)

| Valid | Invalid | Minimum | Maximum | Mean | StdDev |
|-------|---------|---------|---------|-------|---------|
| 26 | 0 | 61495 | 72385 | 68683 | 3034.42 |

internal.completed.weekday

| Value | Label | Frequency | % |
|-------|-------|-----------|-------|
| 8 | | 24 | 92.3% |
| 31 | | 2 | 7.7% |

| Valid | Invalid | Minimum | Maximum | Mean | StdDev |
|-------|---------|---------|---------|------|--------|
| 26 | 0 | 8 | 31 | 9.77 | 6.25 |

🤏 internal.cancelled

Type

Date/Time (Date)

| Invalid | Valid |
|---------|-------|
| 26 | 0 |



Date/Time (Date)

| Invalid | Valid |
|---------|-------|
| 26 | 0 |

internal.cancelled.time

Type

Date/Time (Date)

| Valid | Invalid |
|-------|---------|
| 0 | 26 |

internal.cancelled.weekday

| Valid | Invalid |
|-------|---------|
| 0 | 26 |

demo_reason_interested

Label

Please indicate the reason that DDI/NADDI most interests you.

| Value | Label | Frequency | % |
|-------|------------------------------|-----------|-------|
| 1 | Research use | 9 | 34.6% |
| 2 | Tool development/programming | 7 | 26.9% |
| 3 | Libraries/archiving | 8 | 30.8% |
| 4 | Other | 2 | 7.7% |

| Valid | Invalid | Minimum | Maximum | Mean | StdDev |
|-------|---------|---------|---------|------|--------|
| 26 | 0 | 1 | 4 | 2.12 | 0.99 |

demo_reason_interested_text

Label

Please indicate the reason that DDI/NADDI most interests you - other, please specify

Type

Text

| Valid | Invalid |
|-------|---------|
| 26 | 0 |



Please indicate your primary designation/role:

| Value | Label | Frequency | % |
|-------|------------------------|-----------|-------|
| 1 | Faculty/Academic | 10 | 38.5% |
| 2 | Student | 2 | 7.7% |
| 3 | Research staff/support | 10 | 38.5% |
| 4 | Private sector | 3 | 11.5% |
| 5 | Other | 1 | 3.8% |

| Valid | Invalid | Minimum | Maximum | Mean | StdDev |
|-------|---------|---------|---------|------|--------|
| 26 | 0 | 1 | 5 | 2.35 | 1.23 |



Label

Please indicate your primary designation/role - other, please specify

Type

Text

| Valid | Invalid |
|-------|---------|
| 26 | 0 |



Label

Have you attended a NADDI conference previously?

| Value | Label | Frequency | % |
|-------|-------|-----------|-------|
| 1 | Yes | 14 | 53.8% |
| 2 | No | 11 | 42.3% |

| Valid | Invalid | Minimum | Maximum | Mean | StdDev |
|-------|---------|---------|---------|------|--------|
| 25 | 1 | 1 | 2 | 1.44 | 0.51 |



Where did you first hear about NADDI?

| Value | Label | Frequency | % |
|-------|---|-----------|-------|
| 1 | Word of mouth | 14 | 53.8% |
| 2 | Website (i.e., NADDI, DDI Alliance, IASSIST, etc) | 1 | 3.8% |
| 3 | List serv (i.e., NADDI, DDI Alliance, IASSIST, etc) | 4 | 15.4% |
| 4 | Other | 7 | 26.9% |

| Valid | Invalid | Minimum | Maximum | Mean | StdDev |
|-------|---------|---------|---------|------|--------|
| 26 | 0 | 1 | 4 | 2.15 | 1.35 |

demo_learned_naddi_text

Label

Where did you first hear about NADDI? - other, please specify

Type

Text

| Valid | Invalid |
|-------|---------|
| 26 | 0 |

location

Label

Location of the conference?

Source Questions

location

Location of the conference?

| Value | Label | Frequency | % |
|-------|-------------------|-----------|-------|
| 1 | Very Dissatisfied | 2 | 7.7% |
| 3 | Neutral | 3 | 11.5% |
| 4 | Satisfied | 6 | 23.1% |
| 5 | Very Satisfied | 15 | 57.7% |

| Valid | Invalid | Minimum | Maximum | Mean | StdDev |
|-------|---------|---------|---------|------|--------|
| 26 | 0 | 1 | 5 | 4.23 | 1.18 |



Conference facilities?

| Value | Label | Frequency | % |
|-------|-------------------|-----------|-------|
| 1 | Very Dissatisfied | 1 | 3.8% |
| 2 | Dissatisfied | 1 | 3.8% |
| 3 | Neutral | 1 | 3.8% |
| 4 | Satisfied | 5 | 19.2% |
| 5 | Very Satisfied | 18 | 69.2% |

| Valid | Invalid | Minimum | Maximum | Mean | StdDev |
|-------|---------|---------|---------|------|--------|
| 26 | 0 | 1 | 5 | 4.46 | 1.03 |



Label

Food options?

Source Questions

food

Food options?

| Value | Label | Frequency | % |
|-------|-------------------|-----------|-------|
| 1 | Very Dissatisfied | 1 | 3.8% |
| 3 | Neutral | 5 | 19.2% |
| 4 | Satisfied | 10 | 38.5% |
| 5 | Very Satisfied | 10 | 38.5% |

| Valid | Invalid | Minimum | Maximum | Mean | StdDev |
|-------|---------|---------|---------|------|--------|
| 26 | 0 | 1 | 5 | 4.08 | 0.98 |



Label

Registration and check-in?

| Value | Label | Frequency | % |
|-------|-------------------|-----------|------|
| 1 | Very Dissatisfied | 1 | 3.8% |

| 3 | Neutral | 3 | 11.5% |
|---|----------------|----|-------|
| 4 | Satisfied | 4 | 15.4% |
| 5 | Very Satisfied | 18 | 69.2% |

| | Valid | Invalid | Minimum | Maximum | Mean | StdDev |
|---|-------|---------|---------|---------|------|--------|
| Ī | 26 | 0 | 1 | 5 | 4.46 | 0.99 |



Conference content?

| Value | Label | Frequency | % |
|-------|----------------|-----------|-------|
| 3 | Neutral | 1 | 3.8% |
| 4 | Satisfied | 11 | 42.3% |
| 5 | Very Satisfied | 14 | 53.8% |

| Valid | Invalid | Minimum | Maximum | Mean | StdDev |
|-------|---------|---------|---------|------|--------|
| 26 | 0 | 3 | 5 | 4.5 | 0.58 |



Label

What topics would you like to see addressed in future NADDI conferences?

Type

Text

| Valid | Invalid |
|-------|---------|
| 26 | 0 |



Label

Documenting and Managing Your Data With Dataverse

| Value | Label | Frequency | % |
|-------|--------------------|-----------|-------|
| 0 | Did Not Attend | 18 | 69.2% |
| 4 | Somewhat Satisfied | 1 | 3.8% |
| 5 | Very Satisfied | 6 | 23.1% |

| Valid | Invalid | Minimum | Maximum | Mean | StdDev |
|-------|---------|---------|---------|------|--------|
| 25 | 1 | 0 | 5 | 1.36 | 2.23 |



Comments on Documenting and Managing Your Data With Dataverse

Type

Text

| Valid | Invalid |
|-------|---------|
| 26 | 0 |



Label

Documenting Questionnaires and Datasets with DDI: A hands-on Introduction with Colectica

| Value | Label | Frequency | % |
|-------|--------------------|-----------|-------|
| 0 | Did Not Attend | 14 | 53.8% |
| 4 | Somewhat Satisfied | 4 | 15.4% |
| 5 | Very Satisfied | 5 | 19.2% |

| Valid | Invalid | Minimum | Maximum | Mean | StdDev |
|-------|---------|---------|---------|------|--------|
| 23 | 3 | 0 | 5 | 1.78 | 2.3 |

wed_col_comments

Label

Comments on Documenting Questionnaires and Datasets with DDI: A hands-on Introduction with Colectica

Type

Text

| Valid | Invalid |
|-------|---------|
| 26 | 0 |



Label

Delivering Open Data and Statistics as a Service

| Value | Label | Frequency | % |
|-------|--------------------|-----------|-------|
| 0 | Did Not Attend | 17 | 65.4% |
| 3 | Neutral | 1 | 3.8% |
| 4 | Somewhat Satisfied | 2 | 7.7% |
| 5 | Very Satisfied | 5 | 19.2% |

| Valid | Invalid | Minimum | Maximum | Mean | StdDev |
|-------|---------|---------|---------|------|--------|
| 25 | 1 | 0 | 5 | 1.44 | 2.18 |



Lahel

Comments on Delivering Open Data and Statistics as a Service

Type

Text

| Valid | d Invalid |
|-------|-----------|
| 20 | 0 |



Label

Documenting Open Data: Metadata for Discovery, Access and Reuse

| Value | Label | Frequency | % |
|-------|--------------------|-----------|-------|
| 0 | Did Not Attend | 17 | 65.4% |
| 3 | Neutral | 2 | 7.7% |
| 4 | Somewhat Satisfied | 2 | 7.7% |
| 5 | Very Satisfied | 2 | 7.7% |

| Valid | Invalid | Minimum | Maximum | Mean | StdDev |
|-------|---------|---------|---------|------|--------|
| 23 | 3 | 0 | 5 | 1.04 | 1.85 |



Label

Comments on Documenting Open Data: Metadata for Discovery, Access and Reuse

Type

Text

| Valid | Invalid |
|-------|---------|
| 26 | 0 |



Keynote address (Lawrence Richer): How do we introduce metadata to researchers and clinicians?

| Value | Label | Frequency | % |
|-------|--------------------|-----------|-------|
| 0 | Did Not Attend | 1 | 3.8% |
| 3 | Neutral | 3 | 11.5% |
| 4 | Somewhat Satisfied | 3 | 11.5% |
| 5 | Very Satisfied | 17 | 65.4% |

| Valid | Invalid | Minimum | Maximum | Mean | StdDev |
|-------|---------|---------|---------|------|--------|
| 24 | 2 | 0 | 5 | 4.42 | 1.18 |



Label

Premiere of the MIDUS Colectica Portal

| Value | Label | Frequency | % |
|-------|--------------------|-----------|-------|
| 0 | Did Not Attend | 2 | 7.7% |
| 3 | Neutral | 1 | 3.8% |
| 4 | Somewhat Satisfied | 7 | 26.9% |
| 5 | Very Satisfied | 14 | 53.8% |

| Valid | Invalid | Minimum | Maximum | Mean | StdDev |
|-------|---------|---------|---------|------|--------|
| 24 | 2 | 0 | 5 | 4.21 | 1.41 |



Label

Developing metadata and documentation for the Child Data Centre of Alberta (CDCA), a data sharing platform to facilitate secondary research

| Value | Label | Frequency | % |
|-------|--------------------|-----------|-------|
| 0 | Did Not Attend | 2 | 7.7% |
| 4 | Somewhat Satisfied | 7 | 26.9% |

| 5 | Very Satisfied | | | 15 | 57.7% |
|-------|----------------|---------|---------|------|--------|
| Valid | Invalid | Minimum | Maximum | Mean | StdDev |
| 24 | 2 | 0 | 5 | 4.29 | 1.4 |



Qualitative Data in DDI Views (DDI4)

| Value | Label | Frequency | % |
|-------|-----------------------|-----------|-------|
| 0 | Did Not Attend | 3 | 11.5% |
| 1 | Very Dissatisfied | 1 | 3.8% |
| 2 | Somewhat Dissatisfied | 2 | 7.7% |
| 3 | Neutral | 6 | 23.1% |
| 4 | Somewhat Satisfied | 6 | 23.1% |
| 5 | Very Satisfied | 6 | 23.1% |

| Valid | Invalid | Minimum | Maximum | Mean | StdDev |
|-------|---------|---------|---------|------|--------|
| 24 | 2 | 0 | 5 | 3.21 | 1.64 |



Label

Lessons learned in supporting major longitudinal research projects with metadata, and in using metadata for rules-based data ingestion in a secure data repository

| Value | Label | Frequency | % |
|-------|--------------------|-----------|-------|
| 0 | Did Not Attend | 3 | 11.5% |
| 3 | Neutral | 2 | 7.7% |
| 4 | Somewhat Satisfied | 12 | 46.2% |
| 5 | Very Satisfied | 7 | 26.9% |

| Valid | Invalid | Minimum | Maximum | Mean | StdDev |
|-------|---------|---------|---------|------|--------|
| 24 | 2 | 0 | 5 | 3.71 | 1.55 |



Label

Bridging the divide between Special Collections and contemporary research data description)

| Value | Label | Frequency | % |
|-------|-----------------------|-----------|-------|
| 0 | Did Not Attend | 4 | 15.4% |
| 2 | Somewhat Dissatisfied | 1 | 3.8% |
| 3 | Neutral | 2 | 7.7% |
| 4 | Somewhat Satisfied | 9 | 34.6% |
| 5 | Very Satisfied | 9 | 34.6% |

| Valid | Invalid | Minimum | Maximum | Mean | StdDev |
|-------|---------|---------|---------|------|--------|
| 25 | 1 | 0 | 5 | 3.56 | 1.76 |



Hail Data!

| Value | Label | Frequency | % |
|-------|--------------------|-----------|-------|
| 0 | Did Not Attend | 2 | 7.7% |
| 3 | Neutral | 2 | 7.7% |
| 4 | Somewhat Satisfied | 5 | 19.2% |
| 5 | Very Satisfied | 16 | 61.5% |

| Valid | Invalid | Minimum | Maximum | Mean | StdDev |
|-------|---------|---------|---------|------|--------|
| 25 | 1 | 0 | 5 | 4.24 | 1.42 |



Label

Metadata Requirements for Time-Based Media

| Value | Label | Frequency | % |
|-------|--------------------|-----------|-------|
| 0 | Did Not Attend | 4 | 15.4% |
| 1 | Very Dissatisfied | 1 | 3.8% |
| 3 | Neutral | 5 | 19.2% |
| 4 | Somewhat Satisfied | 9 | 34.6% |
| 5 | Very Satisfied | 6 | 23.1% |

| Valid | Invalid | Minimum | Maximum | Mean | StdDev |
|-------|---------|---------|---------|------|--------|
| 25 | 1 | 0 | 5 | 3.28 | 1.72 |



Geospatial content in DDI

| Value | Label | Frequency | % |
|-------|-----------------------|-----------|-------|
| 0 | Did Not Attend | 3 | 11.5% |
| 2 | Somewhat Dissatisfied | 1 | 3.8% |
| 3 | Neutral | 4 | 15.4% |
| 4 | Somewhat Satisfied | 9 | 34.6% |
| 5 | Very Satisfied | 7 | 26.9% |

| Valid | Invalid | Minimum | Maximum | Mean | StdDev |
|-------|---------|---------|---------|------|--------|
| 24 | 2 | 0 | 5 | 3.54 | 1.59 |



Label

Poster Session: Let's Interoperate!

| Value | Label | Frequency | % |
|-------|--------------------|-----------|-------|
| 0 | Did Not Attend | 6 | 23.1% |
| 3 | Neutral | 2 | 7.7% |
| 4 | Somewhat Satisfied | 9 | 34.6% |
| 5 | Very Satisfied | 8 | 30.8% |

| Valid | Invalid | Minimum | Maximum | Mean | StdDev |
|-------|---------|---------|---------|------|--------|
| 25 | 1 | 0 | 5 | 3.28 | 1.97 |



Label

Closing plenary (Larry Hoyle)

| Value | Label | Frequency | % |
|-------|--------------------|-----------|-------|
| 0 | Did Not Attend | 4 | 15.4% |
| 3 | Neutral | 3 | 11.5% |
| 4 | Somewhat Satisfied | 9 | 34.6% |
| 5 | Very Satisfied | 9 | 34.6% |

| StdDev | Mean | Maximum | Minimum | Invalid | Valid |
|--------|------|---------|---------|---------|-------|
| 1.73 | 3.6 | 5 | 0 | 1 | 25 |



MTNA-RDS: Metadata Powered Statistical Data as a Service

| Value | Label | Frequency | % |
|-------|--------------------|-----------|-------|
| 0 | Did Not Attend | 3 | 11.5% |
| 3 | Neutral | 1 | 3.8% |
| 4 | Somewhat Satisfied | 9 | 34.6% |
| 5 | Very Satisfied | 12 | 46.2% |

| Valid | Invalid | Minimum | Maximum | Mean | StdDev |
|-------|---------|---------|---------|------|--------|
| 25 | 1 | 0 | 5 | 3.96 | 1.59 |



Label

DDI Website Renewal: The good, the bad, and the ugly

| Value | Label | Frequency | % |
|-------|-----------------------|-----------|-------|
| 0 | Did Not Attend | 3 | 11.5% |
| 2 | Somewhat Dissatisfied | 1 | 3.8% |
| 4 | Somewhat Satisfied | 6 | 23.1% |
| 5 | Very Satisfied | 15 | 57.7% |

| Valid | Invalid | Minimum | Maximum | Mean | StdDev |
|-------|---------|---------|---------|------|--------|
| 25 | 1 | 0 | 5 | 4.04 | 1.67 |



Label

Supporting different flavours of DDI in odesi: An overview of metadata from two data repository systems

| Value | Label | Frequency | % |
|-------|--------------------|-----------|-------|
| 0 | Did Not Attend | 5 | 19.2% |
| 3 | Neutral | 2 | 7.7% |
| 4 | Somewhat Satisfied | 7 | 26.9% |

| 5 | Very Satisfied | | | 9 | 34.6% |
|-------|----------------|---------|---------|------|--------|
| Valid | Invalid | Minimum | Maximum | Mean | StdDev |
| 23 | 3 | 0 | 5 | 3.43 | 1.95 |



A Reusable Web Portal for Complex Data

| Value | Label | Frequency | % |
|-------|--------------------|-----------|-------|
| 0 | Did Not Attend | 6 | 23.1% |
| 4 | Somewhat Satisfied | 7 | 26.9% |
| 5 | Very Satisfied | 9 | 34.6% |

| Valid | Invalid | Minimum | Maximum | Mean | StdDev |
|-------|---------|---------|---------|------|--------|
| 22 | 4 | 0 | 5 | 3.32 | 2.12 |



Label

Metadata Management in JSON

| Value | Label | Frequency | % |
|-------|--------------------|-----------|-------|
| 0 | Did Not Attend | 5 | 19.2% |
| 3 | Neutral | 5 | 19.2% |
| 4 | Somewhat Satisfied | 6 | 23.1% |
| 5 | Very Satisfied | 5 | 19.2% |

| Valid | Invalid | Minimum | Maximum | Mean | StdDev |
|-------|---------|---------|---------|------|--------|
| 21 | 5 | 0 | 5 | 3.05 | 1.88 |



Label

Using DDI and Colectica to document the US Consumer Expenditure Survey

| Value | Label | Frequency | % |
|-------|--------------------|-----------|-------|
| 0 | Did Not Attend | 6 | 23.1% |
| 4 | Somewhat Satisfied | 3 | 11.5% |

| 5 | Very Satisfied | | | 5 | 19.2% |
|-------|----------------|---------|---------|------|--------|
| Valid | Invalid | Minimum | Maximum | Mean | StdDev |
| 14 | 12 | 0 | 5 | 2.64 | 2.41 |



Ensuring Long Term Access to Quality Data: A DDI-based Curation System

| Value | Label | Frequency | % |
|-------|--------------------|-----------|-------|
| 0 | Did Not Attend | 7 | 26.9% |
| 3 | Neutral | 1 | 3.8% |
| 4 | Somewhat Satisfied | 2 | 7.7% |
| 5 | Very Satisfied | 4 | 15.4% |

| Valid | Invalid | Minimum | Maximum | Mean | StdDev |
|-------|---------|---------|---------|------|--------|
| 14 | 12 | 0 | 5 | 2.21 | 2.36 |



Label

Do you feel that the NADDI conference was a good value?

| Value | Label | Frequency | % |
|-------|-------|-----------|-------|
| 1 | Yes | 24 | 92.3% |

| Valid | Invalid | Minimum | Maximum | Mean | StdDev |
|-------|---------|---------|---------|------|--------|
| 24 | 2 | 1 | 1 | 1 | 0 |



Label

Do you have any other suggestions for the future of this conference?

Type

Text

| Valid | Invalid |
|-------|---------|
| 26 | 0 |

NADDI 2017

Subtitle: Metadata Across the Research Data Lifecycle

Spatial Coverage

Ithaca, New York

Data Collection

NADDI 2017



Statement

| Name | Location NADDI 2017 |
|-------------------|---------------------|
| Type Statement | |

Statement Text

Please give us some feedback on the conference.

This is a survey of people who attended the 2015 North American Data Documentation Initiative Conference. Your participation in the survey is completely optional. Your responses will be helpful in evaluating this year's conference and in planning future conferences. Questions about the survey can be addressed to Bill Block at block@cornell.edu

Thank you for attending the NADDI 2017 conference!

Demographics

| Label Demographics | Location NADDI 2017 |
|--------------------|---------------------------|
| Type Sequence | Order InOrderOfAppearance |

demo_reason_interested

| Name demo_reason_interested | Label | Location NADDI 2017 > Demographics |
|-----------------------------|----------------|------------------------------------|
| Туре | Selection Type | Display Style |
| Multiple Choice | SelectOne | |

Question

Please indicate the reason that DDI/NADDI most interests you.

Choices

| 1 | Research use |
|---|------------------------------|
| 2 | Tool development/programming |
| 3 | Libraries/archiving |
| 4 | Other |

demo_reason_interested_text

| Name demo_reason_interested_text | Label | Location NADDI 2017 → Demographics |
|----------------------------------|----------------|------------------------------------|
| Type Text | Minimum Length | Maximum Length |

Question

Please indicate the reason that DDI/NADDI most interests you - other, please specify

demo_role

| Name | Label | Location |
|-----------------|----------------|---------------------------|
| demo_role | | NADDI 2017 > Demographics |
| Туре | Selection Type | Display Style |
| Multiple Choice | SelectOne | |

Question

Please indicate your primary designation/role:

Choices

| 1 | Faculty/Academic |
|---|------------------------|
| 2 | Student |
| 3 | Research staff/support |
| 4 | Private sector |
| 5 | Other |

demo_role_text

| Name | Label | Location |
|----------------|----------------|---------------------------|
| demo_role_text | | NADDI 2017 > Demographics |
| Туре | Minimum Length | Maximum Length |
| Text | | |

Question

Please indicate your primary designation/role - other, please specify

demo_attended

| Name demo_attended | Label | Location NADDI 2017 > Demographics |
|-------------------------|--------------------------|------------------------------------|
| Type Multiple Choice | Selection Type SelectOne | Display Style |

Question

Have you attended a NADDI conference previously?

Choices

| 1 | Yes |
|---|-----|
| 2 | No |

demo_learned_naddi

| Name demo_learned_naddi | Label | NADDI 2017 > Demographics |
|-------------------------|----------------|---------------------------|
| Туре | Selection Type | Display Style |
| Multiple Choice | SelectOne | |

Question

Where did you first hear about NADDI?

Choices

| 1 | Word of mouth |
|---|---|
| 2 | Website (i.e., NADDI, DDI Alliance, IASSIST, etc) |
| 3 | List serv (i.e., NADDI, DDI Alliance, IASSIST, etc) |
| 4 | Other |

demo_learned_naddi_text

| Name demo_learned_naddi_text | Label | Location NADDI 2017 > Demographics |
|------------------------------|----------------|------------------------------------|
| Туре | Minimum Length | Maximum Length |
| Text | | |

Question

Where did you first hear about NADDI? - other, please specify

Overall Satisfaction

| Label Overall Satisfaction | Location NADDI 2017 |
|----------------------------|---------------------|
| Туре | Order |
| Sequence | InOrderOfAppearance |



| Name | Location NADDI 2017 > Overall Satisfaction |
|-------------------|--|
| Type Statement | |

Statement Text

Overall, how satisfied were you with the \dots

| location | | |
|----------------------|--------------------------|--|
| Name location | Label | Location NADDI 2017 > Overall Satisfaction |
| Type Multiple Choice | Selection Type SelectOne | Display Style |

Question

Location of the conference?

Choices

| 1 | Very dissatistfied |
|---|--------------------|
| 2 | Dissatisfied |
| 3 | Neutral |
| 4 | Satisfied |
| 5 | Very Satisfied |

| <u> </u> | | |
|----------|-----------|----------|
| Name | I all all | 1 |
| Name | Label | Location |

| Name | Label | Location |
|-----------------|----------------|-----------------------------------|
| food | | NADDI 2017 > Overall Satisfaction |
| Туре | Selection Type | Display Style |
| Multiple Choice | SelectOne | |

Question

Food Options?

Choices

| 1 | Very Dissatisfied |
|---|-------------------|
| 2 | Dissatisfied |
| 3 | Neutral |
| 4 | Satisfied |
| 5 | Very Satisfied |

| ₹ registration | | |
|-------------------|-------|--|
| Name registration | Label | Location NADDI 2017 > Overall Satisfaction |

| Туре | Selection Type | Display Style |
|-----------------|----------------|---------------|
| Multiple Choice | SelectOne | |

Question

Registration and check-in?

Choices

| 1 | Very Dissatisfied |
|---|-------------------|
| 2 | Dissatisfied |
| 3 | Neutral |
| 4 | Satisfied |
| 5 | Very Satisfied |

💎 content

| Name | Label | Location |
|-----------------|----------------|-----------------------------------|
| content | | NADDI 2017 > Overall Satisfaction |
| Туре | Selection Type | Display Style |
| Multiple Choice | SelectOne | |

Question

Conference Content?

Choices

| 1 | Very Dissatisfied |
|---|-------------------|
| 2 | Dissatisfied |
| 3 | Neutral |
| 4 | Satisfied |
| 5 | Very Satisfied |

future_topics

| Name | Label | Location |
|---------------|----------------|-----------------------------------|
| future_topics | | NADDI 2017 > Overall Satisfaction |
| Туре | Minimum Length | Maximum Length |
| Text | | |

Question

What topics would you like to see addressed in future conferences?

Workshop Satisfaction

| Label Workshop Satisfaction | Location NADDI 2017 |
|-----------------------------|---------------------|
| Туре | Order |
| Sequence | InOrderOfAppearance |



| Name | Location NADDI 2017 > Workshop Satisfaction |
|-----------|---|
| Туре | |
| Statement | |

Statement Text

Overall, how satisfied were you with each of the following workshops (if you did not attend the workshop or session please mark "Did not attend"):

| workshop_morning | | |
|-----------------------|--------------------------|------------------------------------|
| Name workshop_morning | Label | NADDI 2017 > Workshop Satisfaction |
| Type Multiple Choice | Selection Type SelectOne | Display Style |

Question

Getting Started with DDI

Choices

| 0 | Did Not Attend |
|---|-----------------------|
| 1 | Very Dissatisfied |
| 2 | Somewhat Dissatisfied |
| 3 | Neutral |
| 4 | Somewhat Satisfied |
| 5 | Very Satisfied |

Name workshop_morning_comments Label Location NADDI 2017 > Workshop Satisfaction Type Text Minimum Length Maximum Length

Question

Comments on the morning workshop



| Name workshop_afternoon | Label | Location NADDI 2017 > Workshop Satisfaction |
|----------------------------|--------------------------|---|
| Type Multiple Choice | Selection Type SelectOne | Display Style |

Question

Document Questionnaires and Datasets with DDI: a Hands-on Introduction with Colectica

Choices

| 0 | Did Not Attend | | |
|--------------|-----------------------|----------------|------------------------------------|
| 1 | Very Dissatisfied | | |
| 2 | Somewhat Dissatisfied | | |
| 3 | Neutral | | |
| 4 | Somewhat Satisfied | | |
| 5 | Very Satisfied | | |
| Name | | Label | NADDI 2017 > Workshop Satisfaction |
| Type Text | | Minimum Length | Maximum Length |

Question

Comments on the afternoon workshop

Session Satisfaction

| Label | Location | |
|----------------------|---------------------|--|
| Session Satisfaction | NADDI 2017 | |
| Туре | Order | |
| Sequence | InOrderOfAppearance | |

Statement

| Name | Location NADDI 2017 > Session Satisfaction |
|-----------|--|
| Type | |
| Statement | |

Statement Text

Overall, how satisfied were you with each of the following conference sessions (if you did not attend the workshop or session please mark "Did not attend"):



| Name | Location | |
|------|-----------------------------------|--|
| | NADDI 2017 > Session Satisfaction | |

| Туре | |
|-----------|--|
| Statement | |

Statement Text

Thursday

| thu_welcome | |
|-------------|--|
|-------------|--|

| Name thu_welcome | Label | Location NADDI 2017 > Session Satisfaction |
|---------------------|----------------|--|
| Туре | Selection Type | Display Style |
| Multiple Choice | SelectOne | |

Question

Welcome Remarks and Introduction of Keynote Speaker

Choices

| 0 | Did Not Attend |
|---|-----------------------|
| 1 | Very Dissatisfied |
| 2 | Somewhat Dissatisfied |
| 3 | Neutral |
| 4 | Somewhat Satisfied |
| 5 | Very Satisfied |

thu_keynote

| Name | Label | Location |
|-----------------|----------------|-----------------------------------|
| thu_keynote | | NADDI 2017 > Session Satisfaction |
| Туре | Selection Type | Display Style |
| Multiple Choice | SelectOne | |

Question

Keynote Address: Why we Need Survey Data and Data Archives to Understand Mass Incarceration

Choices

| 0 | Did Not Attend |
|---|-----------------------|
| 1 | Very Dissatisfied |
| 2 | Somewhat Dissatisfied |
| 3 | Neutral |
| 4 | Somewhat Satisfied |
| 5 | Very Satisfied |

thu_capture_early

| Name thu capture early | Label | Location NADDI 2017 > Session Satisfaction |
|---------------------------|----------------|--|
| Туре | Selection Type | Display Style |
| Multiple Choice | SelectOne | |

Question

Capturing Metadata Early in the Research Data Lifecycle

Choices

| 0 | Did Not Attend |
|---|-----------------------|
| 1 | Very Dissatisfied |
| 2 | Somewhat Dissatisfied |
| 3 | Neutral |
| 4 | Somewhat Satisfied |
| 5 | Very Satisfied |

🌮 thu_dats

| Name thu dats | Label | Location NADDI 2017 > Session Satisfaction |
|------------------|----------------|--|
| Type | Selection Type | Display Style |
| Multiple Choice | SelectOne | .,,,,,, |

Question

DDI to DATS: ICPSR Metadata in the DataMed Portal

Choices

| 0 | Did Not Attend |
|---|-----------------------|
| 1 | Very Dissatisfied |
| 2 | Somewhat Dissatisfied |
| 3 | Neutral |
| 4 | Somewhat Satisfied |
| 5 | Very Satisfied |

🖓 thu_roper_ddi

| Name | Label | Location |
|-----------------|----------------|-----------------------------------|
| thu_roper_ddi | | NADDI 2017 > Session Satisfaction |
| Туре | Selection Type | Display Style |
| Multiple Choice | SelectOne | |

Question

Two Paths Converge - DDI Translation to and From the Roper Center for Public Opinion Research

Choices

| 0 | Did Not Attend |
|---|-----------------------|
| 1 | Very Dissatisfied |
| 2 | Somewhat Dissatisfied |
| 3 | Neutral |
| 4 | Somewhat Satisfied |
| 5 | Very Satisfied |

thu_datadict_ddi4

| Name | Label | Location |
|-------------------|----------------|-----------------------------------|
| thu_datadict_ddi4 | | NADDI 2017 > Session Satisfaction |
| Туре | Selection Type | Display Style |
| Multiple Choice | SelectOne | |

Question

Sample Use Cases for the Data Dictionary View in DDI Views

Choices

| 0 | Did Not Attend |
|---|-----------------------|
| 1 | Very Dissatisfied |
| 2 | Somewhat Dissatisfied |
| 3 | Neutral |
| 4 | Somewhat Satisfied |
| 5 | Very Satisfied |

thu_meta_educ

| Name thu meta educ | Label | Location NADDI 2017 > Session Satisfaction |
|-----------------------|----------------|--|
| Туре | Selection Type | Display Style |
| Multiple Choice | SelectOne | |

Question

Metadata in Educational Large Scale Assessment

Choices

| 0 | Did Not Attend |
|---|-----------------------|
| 1 | Very Dissatisfied |
| 2 | Somewhat Dissatisfied |
| 3 | Neutral |
| 4 | Somewhat Satisfied |
| 5 | Very Satisfied |



Question

Using Standards to Help Acheive Long Term Goals at the Minnesota Population Center

Choices

| 0 | Did Not Attend |
|---|-----------------------|
| 1 | Very Dissatisfied |
| 2 | Somewhat Dissatisfied |
| 3 | Neutral |
| 4 | Somewhat Satisfied |
| 5 | Very Satisfied |

thu_bls_ce

| Name thu bls ce | Label | Location NADDI 2017 > Session Satisfaction |
|----------------------|--------------------------|--|
| Type Multiple Choice | Selection Type SelectOne | Display Style |

Question

Documenting the Consumer Expenditure Surveys with DDI and Colectica: an Update

Choices

| 0 | Did Not Attend |
|---|-----------------------|
| 1 | Very Dissatisfied |
| 2 | Somewhat Dissatisfied |
| 3 | Neutral |
| 4 | Somewhat Satisfied |
| 5 | Very Satisfied |

thu_colectica_quest

| Name | Label | Location |
|---------------------|----------------|-----------------------------------|
| thu_colectica_quest | | NADDI 2017 > Session Satisfaction |
| Туре | Selection Type | Display Style |
| Multiple Choice | SelectOne | |

Question

Question Banks and Colectica Questionnaires

Choices

| 0 | Did Not Attend |
|---|-----------------------|
| 1 | Very Dissatisfied |
| 2 | Somewhat Dissatisfied |
| 3 | Neutral |
| 4 | Somewhat Satisfied |
| 5 | Very Satisfied |

thu_colectica_datasets

| Name thu_colectica_datasets | Label | Location NADDI 2017 > Session Satisfaction |
|-----------------------------|--------------------------|--|
| Type Multiple Choice | Selection Type SelectOne | Display Style |

Question

Preparing Data Files for Preservation with Colectica Datasets

Choices

| 0 | Did Not Attend |
|---|-----------------------|
| 1 | Very Dissatisfied |
| 2 | Somewhat Dissatisfied |
| 3 | Neutral |
| 4 | Somewhat Satisfied |
| 5 | Very Satisfied |

thu_posters

| Name | Label | Location |
|-----------------|----------------|-----------------------------------|
| thu_posters | | NADDI 2017 > Session Satisfaction |
| Туре | Selection Type | Display Style |
| Multiple Choice | SelectOne | |

Question

Poster Presentation

Choices

| 0 | Did Not Attend |
|---|-----------------------|
| 1 | Very Dissatisfied |
| 2 | Somewhat Dissatisfied |

| 3 | Neutral |
|---|--------------------|
| 4 | Somewhat Satisfied |
| 5 | Very Satisfied |

Statement

| Name | Location |
|-----------|-----------------------------------|
| | NADDI 2017 > Session Satisfaction |
| Туре | |
| Statement | |

Statement Text

Friday

fri_ddiusedataverse

| Name fri_ddiusedataverse | Label | Location NADDI 2017 > Session Satisfaction |
|-----------------------------|----------------|--|
| Туре | Selection Type | Display Style |
| Multiple Choice | SelectOne | |

Question

DDI Use in Dataverse

Choices

| 0 | Did Not Attend |
|---|-----------------------|
| 1 | Very Dissatisfied |
| 2 | Somewhat Dissatisfied |
| 3 | Neutral |
| 4 | Somewhat Satisfied |
| 5 | Very Satisfied |

🗣 fri_dataverse

| Name | Label | Location |
|-----------------|----------------|-----------------------------------|
| fri_dataverse | | NADDI 2017 > Session Satisfaction |
| Туре | Selection Type | Display Style |
| Multiple Choice | SelectOne | |

Question

Developing a DDI-driven Data Visualization Application in Dataverse

Choices

| 0 | Did Not Attend |
|---|-------------------|
| 1 | Very Dissatisfied |

| 2 | Somewhat Dissatisfied |
|---|-----------------------|
| 3 | Neutral |
| 4 | Somewhat Satisfied |
| 5 | Very Satisfied |

fri_nsf_transforms

| Name | Label | Location |
|--------------------|----------------|-----------------------------------|
| fri_nsf_transforms | | NADDI 2017 > Session Satisfaction |
| Туре | Selection Type | Display Style |
| Multiple Choice | SelectOne | |

Question

Automated Capture and Description of Data Transformations

Choices

| 0 | Did Not Attend |
|---|-----------------------|
| 1 | Very Dissatisfied |
| 2 | Somewhat Dissatisfied |
| 3 | Neutral |
| 4 | Somewhat Satisfied |
| 5 | Very Satisfied |

fri_crowdsource

| Name | Label | Location |
|-----------------|----------------|-----------------------------------|
| fri_crowdsource | | NADDI 2017 > Session Satisfaction |
| Туре | Selection Type | Display Style |
| Multiple Choice | SelectOne | |

Question

Experiments with Crowdsourcing Metadata in a Social Science Environment

Choices

| 0 | Did Not Attend |
|---|-----------------------|
| 1 | Very Dissatisfied |
| 2 | Somewhat Dissatisfied |
| 3 | Neutral |
| 4 | Somewhat Satisfied |
| 5 | Very Satisfied |

fri_gamification

| Name | Label | Location |
|------------------|----------------|-----------------------------------|
| fri_gamification | | NADDI 2017 > Session Satisfaction |
| Туре | Selection Type | Display Style |
| Multiple Choice | SelectOne | |

Question

Metadata-driven Gamification: Exploring a New System foro Crowdsourcing Antebellum History

Choices

| 0 | Did Not Attend |
|---|-----------------------|
| 1 | Very Dissatisfied |
| 2 | Somewhat Dissatisfied |
| 3 | Neutral |
| 4 | Somewhat Satisfied |
| 5 | Very Satisfied |

🗣 fri_ndacan

| Name fri ndacan | Label | Location NADDI 2017 > Session Satisfaction |
|--------------------|----------------|--|
| Туре | Selection Type | Display Style |
| Multiple Choice | SelectOne | |

Question

The History and Future of the National Data Archive on Child Abuse and Neglect (NDACAN)

Choices

| 0 | Did Not Attend |
|---|-----------------------|
| 1 | Very Dissatisfied |
| 2 | Somewhat Dissatisfied |
| 3 | Neutral |
| 4 | Somewhat Satisfied |
| 5 | Very Satisfied |

🗣 fri_wrapup

| Name | Label | Location |
|-----------------|----------------|-----------------------------------|
| fri_wrapup | | NADDI 2017 > Session Satisfaction |
| Туре | Selection Type | Display Style |
| Multiple Choice | SelectOne | |

Question

Conference Wrapup

Choices

| 0 | Did Not Attend |
|---|-----------------------|
| 1 | Very Dissatisfied |
| 2 | Somewhat Dissatisfied |
| 3 | Neutral |
| 4 | Somewhat Satisfied |
| 5 | Very Satisfied |

Conclusion

| Label Conclusion | Location NADDI 2017 |
|------------------|---------------------|
| Туре | Order |
| Sequence | InOrderOfAppearance |

good_value

| Name good_value | Label | Location NADDI 2017 > Conclusion |
|-----------------|----------------|----------------------------------|
| Туре | Selection Type | Display Style |
| Multiple Choice | SelectOne | |

Question

Do you feel that the conference was a good value?

Choices

| 1 | Yes |
|---|-----|
| 2 | No |

futuresuggestions

| Name futuresuggestions | Label | Location NADDI 2017 > Conclusion |
|------------------------|----------------|----------------------------------|
| Туре | Minimum Length | Maximum Length |
| Text | | |

Question

Do you have any other suggestions for the future of this conference?



File Name

NADDI2017Evaluation.sav

Case Quantity

41



Text

| Valid | Invalid |
|-------|---------|
| 41 | 0 |



Type

Text

| Valid | Invalid |
|-------|---------|
| 41 | 0 |



Type

Date/Time (Date)

| Valid | Invalid | Minimum | Maximum | Mean | StdDev |
|-------|---------|-------------|-------------|-----------|------------|
| 41 | 0 | 13713733418 | 13737145860 | 137188912 | 3017583.04 |

internal.created.date

Type

Date/Time (Date)

| Valid | Invalid | Minimum | Maximum | Mean | StdDev |
|-------|---------|-------------|-------------|-----------|------------|
| 41 | 0 | 13710902400 | 13742006400 | 137119792 | 5220451.36 |

internal.created.time

Type

Date/Time (Date)

| n StdDev | Mean | Maximum | Minimum | Invalid | Valid |
|----------|----------|---------|---------|---------|-------|
| 3369.98 | 50579.78 | 66218 | 49801 | 0 | 41 |



| Value Label | Frequency | % |
|-------------|-----------|---|
|-------------|-----------|---|

| 2 | Tuesday | 1 | 2.4% |
|---|---------|----|-------|
| 5 | Friday | 1 | 2.4% |
| 7 | | 39 | 95.1% |

| Valid | Invalid | Minimum | Maximum | Mean | StdDev |
|-------|---------|---------|---------|------|--------|
| 41 | 0 | 2 | 7 | 6.83 | 0.83 |

internal.completed

Type

Date/Time (Date)

| Valid | Invalid | Minimum | Maximum | Mean | StdDev |
|-------|---------|-------------|-------------|-----------|------------|
| 34 | 7 | 13718558082 | 13729198404 | 137204398 | 3953794.12 |

internal.completed.date

Type

Date/Time (Date)

| Valid | Invalid | Minimum | Maximum | Mean | StdDev |
|-------|---------|-------------|-------------|-------------|-----------|
| 35 | 6 | 13710902400 | 13711852800 | 13710988800 | 196576.06 |

internal.completed.time

Type

Date/Time (Date)

| Valid | Invalid | Minimum | Maximum | Mean | StdDev |
|-------|---------|---------|---------|----------|---------|
| 35 | 6 | 43978 | 79826 | 59469.91 | 6599.53 |

internal.completed.weekday

| Value | Label | Frequency | % |
|-------|-------|-----------|-------|
| NaN | | 6 | 14.6% |
| 7 | | 27 | 65.9% |
| 8 | | 1 | 2.4% |
| 10 | | 1 | 2.4% |
| 11 | | 5 | 12.2% |
| 18 | | 1 | 2.4% |

| StdDev | Mean | Maximum | Minimum | Invalid | Valid |
|--------|------|---------|---------|---------|-------|
| 2.28 | 8 | 18 | 7 | 6 | 35 |

internal.cancelled

Type

Date/Time (Date)

| Invalid | Valid |
|---------|-------|
| 41 | 0 |

internal.cancelled.date

Type

Date/Time (Date)

| Invalid | Valid |
|---------|-------|
| 41 | 0 |

internal.cancelled.time

Type

Date/Time (Date)

| Valid | Invalid |
|-------|---------|
| 0 | 41 |

internal.cancelled.weekday

| Value | Label | Frequency | % |
|-------|-------|-----------|--------|
| NaN | | 41 | 100.0% |

| Invalid | Valid |
|---------|-------|
| 41 | 0 |

demo_reason_interested

Label

Please indicate the reason that DDI/NADDI most interests you.

| Value Label | Frequency | % |
|-------------|-----------|---|
|-------------|-----------|---|

| NaN | | 1 | 2.4% |
|-----|-------------------------------|----|-------|
| 1 | Research use | 6 | 14.6% |
| 2 | Tool development/ programming | 15 | 36.6% |
| 3 | Libraries/ archiving | 16 | 39.0% |
| 4 | Other | 3 | 7.3% |

| Valid | Invalid | Minimum | Maximum | Mean | StdDev |
|-------|---------|---------|---------|------|--------|
| 40 | 1 | 1 | 4 | 2.4 | 0.84 |



Please indicate the reason that DDI/NADDI most interests you - other, please specify

Type

Text

| Valid | Invalid |
|-------|---------|
| 41 | 0 |



Label

Please indicate your primary designation/role:

| Value | Label | Frequency | % |
|-------|-------------------------|-----------|-------|
| NaN | | 1 | 2.4% |
| 1 | Faculty/ academic | 7 | 17.1% |
| 3 | Research staff/ support | 30 | 73.2% |
| 4 | Private sector | 2 | 4.9% |
| 5 | Other | 1 | 2.4% |

| Valid | Invalid | Minimum | Maximum | Mean | StdDev |
|-------|---------|---------|---------|------|--------|
| 40 | 1 | 1 | 5 | 2.75 | 0.9 |



Label

Please indicate your primary designation/role - other, please specify

Type

Text

| Valid | Invalid |
|-------|---------|
| 41 | 0 |



Label

Have you attended a NADDI conference previously?

| Value | Label | Frequency | % |
|-------|-------|-----------|-------|
| NaN | | 1 | 2.4% |
| 1 | Yes | 14 | 34.1% |
| 2 | No | 26 | 63.4% |

| Valid | Invalid | Minimum | Maximum | Mean | StdDev |
|-------|---------|---------|---------|------|--------|
| 40 | 1 | 1 | 2 | 1.65 | 0.48 |



Label

Where did you first hear about NADDI?

| Value | Label | Frequency | % |
|-------|---|-----------|-------|
| NaN | | 1 | 2.4% |
| 1 | Word of mouth | 25 | 61.0% |
| 2 | Website (i.e., NADDI, DDI Alliance, IASSIST, etc) | 5 | 12.2% |
| 3 | List serv (i.e., NADDI, DDI Alliance, IASSIST, etc) | 5 | 12.2% |
| 4 | Other | 5 | 12.2% |

| Valid | Invalid | Minimum | Maximum | Mean | StdDev |
|-------|---------|---------|---------|------|--------|
| 40 | 1 | 1 | 4 | 1.75 | 1.1 |



Label

Where did you first hear about NADDI? - other, please specify

Type

Text

| Invalid | Valid |
|---------|-------|
| 0 | 41 |



Location of the conference?

| Value | Label | Frequency | % |
|-------|----------------|-----------|-------|
| NaN | | 2 | 4.9% |
| 3 | Neutral | 2 | 4.9% |
| 4 | Satisfied | 7 | 17.1% |
| 5 | Very Satisfied | 30 | 73.2% |

| Valid | Invalid | Minimum | Maximum | Mean | StdDev |
|-------|---------|---------|---------|------|--------|
| 39 | 2 | 3 | 5 | 4.72 | 0.56 |



Label

Food options?

| Value | Label | Frequency | % |
|-------|----------------|-----------|-------|
| NaN | | 2 | 4.9% |
| 3 | Neutral | 3 | 7.3% |
| 4 | Satisfied | 9 | 22.0% |
| 5 | Very Satisfied | 27 | 65.9% |

| Valid | Invalid | Minimum | Maximum | Mean | StdDev |
|-------|---------|---------|---------|------|--------|
| 39 | 2 | 3 | 5 | 4.62 | 0.63 |



Label

Registration and check-in?

| Value | Label | Frequency | % |
|-------|-----------|-----------|-------|
| NaN | | 2 | 4.9% |
| 3 | Neutral | 3 | 7.3% |
| 4 | Satisfied | 8 | 19.5% |

| 5 | Very Satisfied | | 28 | 68.3% |
|---|----------------|------|----|-------|
| | | | | a. 15 |

| Valid | Invalid | Minimum | Maximum | Mean | StdDev |
|-------|---------|---------|---------|------|--------|
| 39 | 2 | 3 | 5 | 4.64 | 0.63 |



Conference content?

| Value | Label | Frequency | % |
|-------|----------------|-----------|-------|
| NaN | | 2 | 4.9% |
| 2 | Dissatisfied | 1 | 2.4% |
| 3 | Neutral | 3 | 7.3% |
| 4 | Satisfied | 21 | 51.2% |
| 5 | Very Satisfied | 14 | 34.1% |

| Valid | Invalid | Minimum | Maximum | Mean | StdDev |
|-------|---------|---------|---------|------|--------|
| 39 | 2 | 2 | 5 | 4.23 | 0.71 |



Label

What topics would you like to see addressed in future conferences?

Type

Text

| Valid | Invalid |
|-------|---------|
| 41 | 0 |



Label

Getting Started with DDI

| Value | Label | Frequency | % |
|-------|-------------------|-----------|-------|
| NaN | | 3 | 7.3% |
| 0 | Did Not Attend | 21 | 51.2% |
| 1 | Very Dissatisfied | 1 | 2.4% |
| 3 | Neutral | 6 | 14.6% |

| 4 | Somewhat Satisfied | 4 | 9.8% |
|---|--------------------|---|-------|
| 5 | Very Satisfied | 6 | 14.6% |

| Valid | Invalid | Minimum | Maximum | Mean | StdDev |
|-------|---------|---------|---------|------|--------|
| 38 | 3 | 0 | 5 | 1.71 | 2.07 |

workshop_morning_comments

Label

Comments on the morning workshop

Type

Text

| Val | id | Invalid |
|-----|----|---------|
| 4 | 11 | 0 |

workshop_afternoon

Label

Document Questionnaires and Datasets with DDI: a Hands-on Introduction with Colectica

| Value | Label | Frequency | % |
|-------|--------------------|-----------|-------|
| NaN | | 3 | 7.3% |
| 0 | Did Not Attend | 22 | 53.7% |
| 3 | Neutral | 4 | 9.8% |
| 4 | Somewhat Satisfied | 6 | 14.6% |
| 5 | Very Satisfied | 6 | 14.6% |

| Valid | Invalid | Minimum | Maximum | Mean | StdDev |
|-------|---------|---------|---------|------|--------|
| 38 | 3 | 0 | 5 | 1.74 | 2.13 |

workshop_afternoon_comments

Labe

Comments on the afternoon workshop

Type

Text

| Invalid | Valid | |
|---------|-------|--|
| 0 | 41 | |



Welcome Remarks and Introduction of Keynote Speaker

| Value | Label | Frequency | % |
|-------|--------------------|-----------|-------|
| NaN | | 6 | 14.6% |
| 0 | Did Not Attend | 2 | 4.9% |
| 3 | Neutral | 2 | 4.9% |
| 4 | Somewhat Satisfied | 3 | 7.3% |
| 5 | Very Satisfied | 28 | 68.3% |

| Valid | Invalid | Minimum | Maximum | Mean | StdDev |
|-------|---------|---------|---------|------|--------|
| 35 | 6 | 0 | 5 | 4.51 | 1.25 |



Label

Keynote Address: Why we Need Survey Data and Data Archives to Understand Mass Incarceration

| Value | Label | Frequency | % |
|-------|--------------------|-----------|-------|
| NaN | | 6 | 14.6% |
| 0 | Did Not Attend | 1 | 2.4% |
| 3 | Neutral | 3 | 7.3% |
| 4 | Somewhat Satisfied | 9 | 22.0% |
| 5 | Very Satisfied | 22 | 53.7% |

| Valid | Invalid | Minimum | Maximum | Mean | StdDev |
|-------|---------|---------|---------|------|--------|
| 35 | 6 | 0 | 5 | 4.43 | 1.01 |



Label

Capturing Metadata Early in the Research Data Lifecycle

| Value | Label | Frequency | % |
|-------|----------------|-----------|-------|
| NaN | | 7 | 17.1% |
| 0 | Did Not Attend | 1 | 2.4% |
| 3 | Neutral | 5 | 12.2% |

| 4 | Somewhat Satisfied | 9 | 22.0% |
|---|--------------------|----|-------|
| 5 | Very Satisfied | 19 | 46.3% |

| Valid | Invalid | Minimum | Maximum | Mean | StdDev |
|-------|---------|---------|---------|------|--------|
| 34 | 7 | 0 | 5 | 4.29 | 1.06 |



DDI to DATS: ICPSR Metadata in the DataMed Portal

| Value | Label | Frequency | % |
|-------|-----------------------|-----------|-------|
| NaN | | 7 | 17.1% |
| 0 | Did Not Attend | 2 | 4.9% |
| 2 | Somewhat Dissatisfied | 1 | 2.4% |
| 3 | Neutral | 4 | 9.8% |
| 4 | Somewhat Satisfied | 9 | 22.0% |
| 5 | Very Satisfied | 18 | 43.9% |

| Valid | Invalid | Minimum | Maximum | Mean | StdDev |
|-------|---------|---------|---------|------|--------|
| 34 | 7 | 0 | 5 | 4.12 | 1.32 |



Label

Two Paths Converge - DDI Translation to and From the Roper Center for Public Opinion Research

| Value | Label | Frequency | % |
|-------|--------------------|-----------|-------|
| NaN | | 7 | 17.1% |
| 0 | Did Not Attend | 1 | 2.4% |
| 3 | Neutral | 1 | 2.4% |
| 4 | Somewhat Satisfied | 9 | 22.0% |
| 5 | Very Satisfied | 23 | 56.1% |

| Valid | Invalid | Minimum | Maximum | Mean | StdDev |
|-------|---------|---------|---------|------|--------|
| 34 | 7 | 0 | 5 | 4.53 | 0.96 |



LabelSample Use Cases for the Data Dictionary View in DDI Views

| Value | Label | Frequency | % |
|-------|-----------------------|-----------|-------|
| NaN | | 7 | 17.1% |
| 0 | Did Not Attend | 3 | 7.3% |
| 1 | Very Dissatisfied | 2 | 4.9% |
| 2 | Somewhat Dissatisfied | 3 | 7.3% |
| 3 | Neutral | 5 | 12.2% |
| 4 | Somewhat Satisfied | 13 | 31.7% |
| 5 | Very Satisfied | 8 | 19.5% |

| Valid | Invalid | Minimum | Maximum | Mean | StdDev |
|-------|---------|---------|---------|------|--------|
| 34 | 7 | 0 | 5 | 3.38 | 1.54 |



Metadata in Educational Large Scale Assessment

| Value | Label | Frequency | % |
|-------|--------------------|-----------|-------|
| NaN | | 7 | 17.1% |
| 0 | Did Not Attend | 2 | 4.9% |
| 3 | Neutral | 6 | 14.6% |
| 4 | Somewhat Satisfied | 6 | 14.6% |
| 5 | Very Satisfied | 20 | 48.8% |

| Valid | Invalid | Minimum | Maximum | Mean | StdDev |
|-------|---------|---------|---------|------|--------|
| 34 | 7 | 0 | 5 | 4.18 | 1.31 |



Label

Using Standards to Help Achieve Long Term Goals at the Minnesota Population Center

| Value | Label | Frequency | % |
|-------|-------------------|-----------|-------|
| NaN | | 7 | 17.1% |
| 0 | Did Not Attend | 3 | 7.3% |
| 1 | Very Dissatisfied | 2 | 4.9% |

| 3 | Neutral | 6 | 14.6% |
|---|--------------------|----|-------|
| 4 | Somewhat Satisfied | 9 | 22.0% |
| 5 | Very Satisfied | 14 | 34.1% |

| Valid | Invalid | Minimum | Maximum | Mean | StdDev |
|-------|---------|---------|---------|------|--------|
| 34 | 7 | 0 | 5 | 3.71 | 1.59 |



Documenting the Consumer Expenditure Surveys with DDI and Colectica: an Update

| Value | Label | Frequency | % |
|-------|-----------------------|-----------|-------|
| NaN | | 7 | 17.1% |
| 0 | Did Not Attend | 4 | 9.8% |
| 2 | Somewhat Dissatisfied | 1 | 2.4% |
| 3 | Neutral | 8 | 19.5% |
| 4 | Somewhat Satisfied | 7 | 17.1% |
| 5 | Very Satisfied | 14 | 34.1% |

| Valid | Invalid | Minimum | Maximum | Mean | StdDev |
|-------|---------|---------|---------|------|--------|
| 34 | 7 | 0 | 5 | 3.65 | 1.61 |



Label

Question Banks and Colectica Questionnaires

| Value | Label | Frequency | % |
|-------|--------------------|-----------|-------|
| NaN | | 7 | 17.1% |
| 0 | Did Not Attend | 4 | 9.8% |
| 3 | Neutral | 1 | 2.4% |
| 4 | Somewhat Satisfied | 7 | 17.1% |
| 5 | Very Satisfied | 22 | 53.7% |

| Valid | Invalid | Minimum | Maximum | Mean | StdDev |
|-------|---------|---------|---------|------|--------|
| 34 | 7 | 0 | 5 | 4.15 | 1.62 |



Preparing Data Files for Preservation with Colectica Datasets

| Value | Label | Frequency | % |
|-------|--------------------|-----------|-------|
| NaN | | 7 | 17.1% |
| 0 | Did Not Attend | 5 | 12.2% |
| 3 | Neutral | 2 | 4.9% |
| 4 | Somewhat Satisfied | 7 | 17.1% |
| 5 | Very Satisfied | 20 | 48.8% |

| Valid | Invalid | Minimum | Maximum | Mean | StdDev |
|-------|---------|---------|---------|------|--------|
| 34 | 7 | 0 | 5 | 3.94 | 1.76 |



Label

Poster Presentation

| Value | Label | Frequency | % |
|-------|--------------------|-----------|-------|
| NaN | | 7 | 17.1% |
| 0 | Did Not Attend | 4 | 9.8% |
| 3 | Neutral | 3 | 7.3% |
| 4 | Somewhat Satisfied | 6 | 14.6% |
| 5 | Very Satisfied | 21 | 51.2% |

| Valid | Invalid | Minimum | Maximum | Mean | StdDev |
|-------|---------|---------|---------|------|--------|
| 34 | 7 | 0 | 5 | 4.06 | 1.63 |



Label

DDI Use in Dataverse

| Value | Label | Frequency | % |
|-------|-----------------------|-----------|-------|
| NaN | | 8 | 19.5% |
| 0 | Did Not Attend | 1 | 2.4% |
| 2 | Somewhat Dissatisfied | 1 | 2.4% |
| 3 | Neutral | 6 | 14.6% |

| 4 | Somewhat Satisfied | 10 | 24.4% |
|---|--------------------|----|-------|
| 5 | Very Satisfied | 15 | 36.6% |

| Valid | Invalid | Minimum | Maximum | Mean | StdDev |
|-------|---------|---------|---------|------|--------|
| 33 | 8 | 0 | 5 | 4.09 | 1.13 |



Developing a DDI-driven Data Visualization Application in Dataverse

| Value | Label | Frequency | % |
|-------|--------------------|-----------|-------|
| NaN | | 8 | 19.5% |
| 0 | Did Not Attend | 1 | 2.4% |
| 3 | Neutral | 1 | 2.4% |
| 4 | Somewhat Satisfied | 9 | 22.0% |
| 5 | Very Satisfied | 22 | 53.7% |

| Valid | Invalid | Minimum | Maximum | Mean | StdDev |
|-------|---------|---------|---------|------|--------|
| 33 | 8 | 0 | 5 | 4.52 | 0.97 |

fri_nsf_transforms

Label

Automated Capture and Description of Data Transformations

| Value | Label | Frequency | % |
|-------|--------------------|-----------|-------|
| NaN | | 9 | 22.0% |
| 0 | Did Not Attend | 2 | 4.9% |
| 3 | Neutral | 4 | 9.8% |
| 4 | Somewhat Satisfied | 7 | 17.1% |
| 5 | Very Satisfied | 19 | 46.3% |

| Valid | Invalid | Minimum | Maximum | Mean | StdDev |
|-------|---------|---------|---------|------|--------|
| 32 | 9 | 0 | 5 | 4.22 | 1.31 |



Label

Experiments with Crowdsourcing Metadata in a Social Science Environment

| Value | Label | Frequency | % |
|-------|--------------------|-----------|-------|
| NaN | | 9 | 22.0% |
| 0 | Did Not Attend | 1 | 2.4% |
| 3 | Neutral | 1 | 2.4% |
| 4 | Somewhat Satisfied | 11 | 26.8% |
| 5 | Very Satisfied | 19 | 46.3% |

| Valid | Invalid | Minimum | Maximum | Mean | StdDev |
|-------|---------|---------|---------|------|--------|
| 32 | 9 | 0 | 5 | 4.44 | 0.98 |



Label

Metadata-driven Gamification: Exploring a New System for Crowdsourcing Antebellum History

| Value | Label | Frequency | % |
|-------|--------------------|-----------|-------|
| NaN | | 10 | 24.4% |
| 0 | Did Not Attend | 1 | 2.4% |
| 3 | Neutral | 2 | 4.9% |
| 4 | Somewhat Satisfied | 4 | 9.8% |
| 5 | Very Satisfied | 24 | 58.5% |

| Valid | Invalid | Minimum | Maximum | Mean | StdDev |
|-------|---------|---------|---------|------|--------|
| 31 | . 10 | 0 | 5 | 4.58 | 1.03 |



Label

The History and Future of the National Data Archive on Child Abuse and Neglect (NDACAN)

| Value | Label | Frequency | % |
|-------|-----------------------|-----------|-------|
| NaN | | 9 | 22.0% |
| 0 | Did Not Attend | 1 | 2.4% |
| 2 | Somewhat Dissatisfied | 1 | 2.4% |
| 3 | Neutral | 3 | 7.3% |
| 4 | Somewhat Satisfied | 12 | 29.3% |
| 5 | Very Satisfied | 15 | 36.6% |

| Valid | Invalid | Minimum | Maximum | Mean | StdDev |
|-------|---------|---------|---------|------|--------|
| 32 | 9 | 0 | 5 | 4.19 | 1.09 |



Conference Wrapup

| Value | Label | Frequency | % |
|-------|--------------------|-----------|-------|
| NaN | | 10 | 24.4% |
| 0 | Did Not Attend | 3 | 7.3% |
| 3 | Neutral | 3 | 7.3% |
| 4 | Somewhat Satisfied | 4 | 9.8% |
| 5 | Very Satisfied | 21 | 51.2% |

| Valid | Invalid | Minimum | Maximum | Mean | StdDev |
|-------|---------|---------|---------|------|--------|
| 31 | 10 | 0 | 5 | 4.19 | 1.54 |



Label

Do you feel that the conference was a good value?

| Value | Label | Frequency | % |
|-------|-------|-----------|-------|
| NaN | | 7 | 17.1% |
| 1 | Yes | 34 | 82.9% |

| Valid | Invalid | Minimum | Maximum | Mean | StdDev |
|-------|---------|---------|---------|------|--------|
| 34 | 7 | 1 | 1 | 1 | 0 |



Label

Do you have any other suggestions for the future of this conference?

Type

Text

| Valid | Invalid |
|-------|---------|
| 41 | 0 |

I NADDI 2018

Subtitle: Benefits of Describing National Statistics with Common Standards

Spatial Coverage

Washington, D.C.

Data Collection

NADDI 2018

NADDI 2018 Post Conference Evaluation

Demographics

| Label Demographics | NADDI 2018 Post Conference Evaluation |
|--------------------|---------------------------------------|
| Type Sequence | Order InOrderOfAppearance |

demo_reason_interested

| Name demo_reason_interested | Label | NADDI 2018 Post Conference Evaluation > Demographics |
|-----------------------------|--------------------------|--|
| Type Multiple Choice | Selection Type SelectOne | Display Style |

Question

Please indicate the reason that DDI/NADDI most interests you.

Choices

| 1 | Research use |
|---|------------------------------|
| 2 | Tool development/programming |
| 3 | Libraries/archiving |
| 4 | Other |

demo_reason_interested_text

| Name | Label | Location |
|-----------------------------|----------------|----------------------------|
| demo_reason_interested_text | | NADDI 2018 Post Conference |
| | | Evaluation > Demographics |
| Туре | Minimum Length | Maximum Length |
| Text | | |

Please indicate the reason that DDI/NADDI most interests you - other, please specify

Name demo_role Label Location NADDI 2018 Post Conference Evaluation > Demographics Type Selection Type Multiple Choice SelectOne Location NADDI 2018 Post Conference Evaluation > Demographics

Question

Please indicate your primary designation/role:

Choices

| 1 | Faculty/Academic |
|---|------------------------|
| 2 | Student |
| 3 | Research staff/support |
| 4 | Private sector |
| 5 | Other |

| demo_role_text | | |
|---------------------|----------------|--|
| Name demo_role_text | Label | NADDI 2018 Post Conference Evaluation > Demographics |
| Type Text | Minimum Length | Maximum Length |

Question

Please indicate your primary designation/role - other, please specify

| demo_attended | | |
|-------------------------|--------------------------|--|
| Name demo_attended | Label | NADDI 2018 Post Conference Evaluation > Demographics |
| Type Multiple Choice | Selection Type SelectOne | Display Style |

Question

Have you attended a NADDI conference previously?

| 1 | Yes |
|---|-----|
| 2 | No |

demo_learned_naddi

| Name demo_learned_naddi | Label | NADDI 2018 Post Conference Evaluation > Demographics |
|-------------------------|--------------------------|--|
| Type Multiple Choice | Selection Type SelectOne | Display Style |

Question

Where did you first hear about NADDI?

Choices

| 1 | Word of mouth |
|---|---|
| 2 | Website (i.e., NADDI, DDI Alliance, IASSIST, etc) |
| 3 | List serv (i.e., NADDI, DDI Alliance, IASSIST, etc) |
| 4 | Other |

demo_learned_naddi_text

| Name demo_learned_naddi_text | Label | NADDI 2018 Post Conference Evaluation > Demographics |
|------------------------------|----------------|--|
| Type Text | Minimum Length | Maximum Length |

Question

Where did you first hear about NADDI? - other, please specify

Overall Satisfaction

| Label | Location |
|----------------------|----------------------------|
| Overall Satisfaction | NADDI 2018 Post Conference |
| | Evaluation |
| Туре | Order |
| Sequence | InOrderOfAppearance |

Statement

| Name | NADDI 2018 Post Conference Evaluation > Overall Satisfaction |
|-------------------|--|
| Type Statement | |

Statement Text

Overall, how satisfied were you with the ...



| Name location | Label | NADDI 2018 Post Conference Evaluation > Overall Satisfaction |
|----------------------|--------------------------|--|
| Type Multiple Choice | Selection Type SelectOne | Display Style |

Location of the conference?

Choices

| 1 | Very Dissatisfied |
|---|-------------------|
| 2 | Dissatisfied |
| 3 | Neutral |
| 4 | Satisfied |
| 5 | Very Satisfied |

facilities

| Name | Label | Location |
|-----------------|----------------|-----------------------------------|
| facilities | | NADDI 2018 Post Conference |
| | | Evaluation > Overall Satisfaction |
| Туре | Selection Type | Display Style |
| Multiple Choice | SelectOne | |

Question

Conference facilities?

Choices

| 1 | Very Dissatisfied |
|---|-------------------|
| 2 | Dissatisfied |
| 3 | Neutral |
| 4 | Satisfied |
| 5 | Very Satisfied |

💎 food

| Name | Label | Location |
|-----------------|----------------|-----------------------------------|
| food | | NADDI 2018 Post Conference |
| | | Evaluation > Overall Satisfaction |
| Туре | Selection Type | Display Style |
| Multiple Choice | SelectOne | |

Question

Food options?

Choices

| 1 | Very Dissatisfied |
|---|-------------------|
| 2 | Dissatisfied |
| 3 | Neutral |
| 4 | Satisfied |
| 5 | Very Satisfied |

💎 registration

| Name registration | Label | NADDI 2018 Post Conference Evaluation > Overall Satisfaction |
|-------------------------|--------------------------|--|
| Type Multiple Choice | Selection Type SelectOne | Display Style |

Question

Registration and check-in?

Choices

| 1 | Very Dissatisfied |
|---|-------------------|
| 2 | Dissatisfied |
| 3 | Neutral |
| 4 | Satisfied |
| 5 | Very Satisfied |

content

| Name | Label | Location |
|-----------------|----------------|-----------------------------------|
| content | | NADDI 2018 Post Conference |
| | | Evaluation > Overall Satisfaction |
| Туре | Selection Type | Display Style |
| Multiple Choice | SelectOne | |

Question

Conference content?

| 1 | Very Dissatisfied |
|---|-------------------|
| 2 | Dissatisfied |
| 3 | Neutral |
| 4 | Satisfied |
| 5 | Very Satisfied |



| Name future_topics | Label | NADDI 2018 Post Conference Evaluation > Overall Satisfaction |
|--------------------|----------------|--|
| Type Text | Minimum Length | Maximum Length |

What topics would you like to see addressed in future NADDI conferences?

Workshops

| Label Workshops | NADDI 2018 Post Conference Evaluation |
|--------------------|---------------------------------------|
| Type Sequence | Order InOrderOfAppearance |

workshop-intro

| Name workshop-intro | NADDI 2018 Post Conference Evaluation > Workshops |
|------------------------|---|
| Type Statement | |

Statement Text

Overall, how satisfied were you with each of the following workshops (if you did not attend the workshop or session please mark "Did not attend"):

wed_longitudinal

| Name wed_longitudinal | Label | NADDI 2018 Post Conference Evaluation > Workshops |
|-----------------------|--------------------------|---|
| Type Multiple Choice | Selection Type SelectOne | Display Style |

Question

Longitudinal research center in a box

| 0 | Did Not Attend |
|---|-----------------------|
| 1 | Very Dissatisfied |
| 2 | Somewhat Dissatisfied |
| 3 | Neutral |
| 4 | Somewhat Satisfied |

5 Very Satisfied

| wed_longitudinal_comments | | |
|--------------------------------|----------------|---|
| Name wed_longitudinal_comments | Label | NADDI 2018 Post Conference Evaluation > Workshops |
| Type Text | Minimum Length | Maximum Length |

Question

Comments on Longitudinal research center in a box

| wed_colectica | | |
|-------------------------|--------------------------|---|
| Name wed_colectica | Label | NADDI 2018 Post Conference Evaluation > Workshops |
| Type Multiple Choice | Selection Type SelectOne | Display Style |

Question

Document Questionnaires and Datasets with DDI: A Hands-On Introduction with Colectica

Choices

| 0 | Did Not Attend |
|---|-----------------------|
| 1 | Very Dissatisfied |
| 2 | Somewhat Dissatisfied |
| 3 | Neutral |
| 4 | Somewhat Satisfied |
| 5 | Very Satisfied |

| •• wed_colectica_comments | | |
|---------------------------|----------------|---|
| wed_colectica_comments | Label | NADDI 2018 Post Conference Evaluation > Workshops |
| Type Text | Minimum Length | Maximum Length |

Question

Comments on Document Questionnaires and Datasets with DDI: A Hands-On Introduction with Colectica

| Location NADDI 2018 Post Conference | |
|-------------------------------------|----------------------------|
| Evaluation | |
| | NADDI 2018 Post Conference |

| Туре | Order |
|----------|---------------------|
| Sequence | InOrderOfAppearance |

| thu_intro | |
|-------------------|---|
| Name thu_intro | NADDI 2018 Post Conference Evaluation > Thursday Sessions |
| Type Statement | |

Statement Text

Overall, how satisfied were you with each of the following sessions (if you did not attend the workshop or session please mark "Did not attend"):

| ₹ thu_keynote | | |
|-------------------------|--------------------------|---|
| Name thu_keynote | Label | NADDI 2018 Post Conference Evaluation > Thursday Sessions |
| Type Multiple Choice | Selection Type SelectOne | Display Style |

Question

Keynote Panel: John Abowd, Robert Groves, John Thompson, and Maggie Levenstein

Choices

| 0 | Did Not Attend |
|---|-----------------------|
| 1 | Very Dissatisfied |
| 2 | Somewhat Dissatisfied |
| 3 | Neutral |
| 4 | Somewhat Satisfied |
| 5 | Very Satisfied |

Name thu_ce Label Location NADDI 2018 Post Conference Evaluation > Thursday Sessions Type Multiple Choice Selection Type SelectOne Display Style

Question

Implementing DDI to Document the Consumer Expenditure Surveys

| 0 Did Not Attend |
|------------------|
|------------------|

| 1 | Very Dissatisfied |
|---|-----------------------|
| 2 | Somewhat Dissatisfied |
| 3 | Neutral |
| 4 | Somewhat Satisfied |
| 5 | Very Satisfied |

| 🗣 thu_ddi_nz | | |
|-------------------------|--------------------------|---|
| Name thu_ddi_nz | Label | NADDI 2018 Post Conference Evaluation > Thursday Sessions |
| Type Multiple Choice | Selection Type SelectOne | Display Style |

Using DDI to drive data governance in the 21st century

Choices

| 0 | Did Not Attend |
|---|-----------------------|
| 1 | Very Dissatisfied |
| 2 | Somewhat Dissatisfied |
| 3 | Neutral |
| 4 | Somewhat Satisfied |
| 5 | Very Satisfied |

| ₹ thu_fed | | |
|------------------------------------|--------------------------|---|
| Name thu_fed | Label | NADDI 2018 Post Conference Evaluation > Thursday Sessions |
| _{Type} Multiple Choice | Selection Type SelectOne | Display Style |

Question

Moving from Compliance to Reproducibility: Metadata for Supplementary Research Collections

| 0 | Did Not Attend |
|---|-----------------------|
| 1 | Very Dissatisfied |
| 2 | Somewhat Dissatisfied |
| 3 | Neutral |
| 4 | Somewhat Satisfied |

5 Very Satisfied

| 😯 thu_statcan | | | |
|----------------------|--------------------------|---|--|
| Name thu_statcan | Label | NADDI 2018 Post Conference Evaluation > Thursday Sessions | |
| Type Multiple Choice | Selection Type SelectOne | Display Style | |

Question

Leveraging metadata, DDI + other standards to implement data as a service at Statistics Canada

Choices

| 0 | Did Not Attend |
|---|-----------------------|
| 1 | Very Dissatisfied |
| 2 | Somewhat Dissatisfied |
| 3 | Neutral |
| 4 | Somewhat Satisfied |
| 5 | Very Satisfied |

thu_poster

| Name thu_poster | Label | NADDI 2018 Post Conference Evaluation > Thursday Sessions |
|--------------------|--------------------------|---|
| | Selection Type SelectOne | Display Style |

Question

Poster Session

Choices

| 0 | Did Not Attend |
|---|-----------------------|
| 1 | Very Dissatisfied |
| 2 | Somewhat Dissatisfied |
| 3 | Neutral |
| 4 | Somewhat Satisfied |
| 5 | Very Satisfied |

thu_fed_standards

| Name thu_fed_standards | Label | NADDI 2018 Post Conference Evaluation > Thursday Sessions |
|-------------------------|--------------------------|---|
| Type Multiple Choice | Selection Type SelectOne | Display Style |

Panel: Work to develop common standards for metadata across federal statistical agencies

Choices

| 0 | Did Not Attend |
|---|-----------------------|
| 1 | Very Dissatisfied |
| 2 | Somewhat Dissatisfied |
| 3 | Neutral |
| 4 | Somewhat Satisfied |
| 5 | Very Satisfied |

thu_colectica

| Name thu_colectica | Label | NADDI 2018 Post Conference Evaluation > Thursday Sessions |
|-------------------------|--------------------------|---|
| Type Multiple Choice | Selection Type SelectOne | Display Style |

Question

Documenting and Publishing Statistical Data with Colectica and DDI

Choices

| 0 | Did Not Attend |
|---|-----------------------|
| 1 | Very Dissatisfied |
| 2 | Somewhat Dissatisfied |
| 3 | Neutral |
| 4 | Somewhat Satisfied |
| 5 | Very Satisfied |

thu_questionnaires

| Name thu_questionnaires | Label | Location NADDI 2018 Post Conference |
|-------------------------|----------------|-------------------------------------|
| | | Evaluation > Thursday Sessions |
| Туре | Selection Type | Display Style |
| Multiple Choice | SelectOne | |

Question

Blaise and Colectica - Building on Metadata Standards

Choices

| 0 | Did Not Attend |
|---|-----------------------|
| 1 | Very Dissatisfied |
| 2 | Somewhat Dissatisfied |
| 3 | Neutral |
| 4 | Somewhat Satisfied |
| 5 | Very Satisfied |

🌮 thu_worldbank

| Name thu_worldbank | Label | NADDI 2018 Post Conference Evaluation > Thursday Sessions |
|----------------------|--------------------------|---|
| Type Multiple Choice | Selection Type SelectOne | Display Style |

Question

Using DDI to build open source solutions for curation and dissemination of microdata: World Bank Tools and experience

Choices

| 0 | Did Not Attend |
|---|-----------------------|
| 1 | Very Dissatisfied |
| 2 | Somewhat Dissatisfied |
| 3 | Neutral |
| 4 | Somewhat Satisfied |
| 5 | Very Satisfied |

Friday Sessions

| Label Friday Sessions | NADDI 2018 Post Conference Evaluation |
|--------------------------|---------------------------------------|
| Type Sequence | Order InOrderOfAppearance |

fri_intro

| Name fri_intro | NADDI 2018 Post Conference Evaluation > Friday Sessions |
|-------------------|---|
| Type Statement | |

Statement Text

Overall, how satisfied were you with each of the following sessions (if you did not attend the workshop or session please mark "Did not attend"):



Question

OpenCBA - a step towards management metadata and paradata

Choices

| 0 | Did Not Attend |
|---|-----------------------|
| 1 | Very Dissatisfied |
| 2 | Somewhat Dissatisfied |
| 3 | Neutral |
| 4 | Somewhat Satisfied |
| 5 | Very Satisfied |

| · In_richochet | | | |
|-------------------------|--------------------------|---|--|
| Name fri_richochet | Label | NADDI 2018 Post Conference Evaluation > Friday Sessions | |
| Type Multiple Choice | Selection Type SelectOne | Display Style | |

Question

Ricochet: Developing standards around biomedical reproducibility

| 0 | Did Not Attend |
|---|-----------------------|
| 1 | Very Dissatisfied |
| 2 | Somewhat Dissatisfied |
| 3 | Neutral |
| 4 | Somewhat Satisfied |
| 5 | Very Satisfied |



| Name fri_admin | Label | NADDI 2018 Post Conference |
|-------------------|----------------|---|
| Туре | Selection Type | Evaluation > Friday Sessions Display Style |
| Multiple Choice | SelectOne | |

Discovering and using administrative data

Choices

| 0 | Did Not Attend |
|---|-----------------------|
| 1 | Very Dissatisfied |
| 2 | Somewhat Dissatisfied |
| 3 | Neutral |
| 4 | Somewhat Satisfied |
| 5 | Very Satisfied |

👎 fri_roper

| Name fri_roper | Label | NADDI 2018 Post Conference Evaluation > Friday Sessions |
|-------------------------|--------------------------|---|
| Type Multiple Choice | Selection Type SelectOne | Display Style |

Question

Improving Roper@Cornell: DDI as a foundation

Choices

| 0 | Did Not Attend |
|---|-----------------------|
| 1 | Very Dissatisfied |
| 2 | Somewhat Dissatisfied |
| 3 | Neutral |
| 4 | Somewhat Satisfied |
| 5 | Very Satisfied |

💎 fri_icpsr

| Name | Label | Location |
|-----------------|----------------|------------------------------|
| fri_icpsr | | NADDI 2018 Post Conference |
| | | Evaluation > Friday Sessions |
| Туре | Selection Type | Display Style |
| Multiple Choice | SelectOne | |

Question

Enhancing ICPSR metadata with DDI-Lifecycle

Choices

| 0 | Did Not Attend |
|---|-----------------------|
| 1 | Very Dissatisfied |
| 2 | Somewhat Dissatisfied |
| 3 | Neutral |
| 4 | Somewhat Satisfied |
| 5 | Very Satisfied |

fri_nz_record

| Name fri_nz_record | Label | NADDI 2018 Post Conference Evaluation > Friday Sessions |
|----------------------|--------------------------|---|
| Type Multiple Choice | Selection Type SelectOne | Display Style |

Question

A role for DDI in management of data as a record

Choices

| 0 | Did Not Attend |
|---|-----------------------|
| 1 | Very Dissatisfied |
| 2 | Somewhat Dissatisfied |
| 3 | Neutral |
| 4 | Somewhat Satisfied |
| 5 | Very Satisfied |

💎 fri_c2metadata

| Name | Label | Location |
|-----------------|----------------|------------------------------|
| fri_c2metadata | | NADDI 2018 Post Conference |
| | | Evaluation > Friday Sessions |
| Туре | Selection Type | Display Style |
| Multiple Choice | SelectOne | |

Question

C2Metadata: Continuous Capture of Metadata

| 0 | Did Not Attend |
|---|-------------------|
| 1 | Very Dissatisfied |

| 2 | Somewhat Dissatisfied |
|---|-----------------------|
| 3 | Neutral |
| 4 | Somewhat Satisfied |
| 5 | Very Satisfied |

💎 fri_wlt

| Name fri_wlt | Label | NADDI 2018 Post Conference Evaluation > Friday Sessions |
|----------------------|--------------------------|---|
| Type Multiple Choice | Selection Type SelectOne | Display Style |

Question

DDI: Where we've been, where we're going

Choices

| 0 | Did Not Attend |
|---|-----------------------|
| 1 | Very Dissatisfied |
| 2 | Somewhat Dissatisfied |
| 3 | Neutral |
| 4 | Somewhat Satisfied |
| 5 | Very Satisfied |

💎 fri_ddi41

| Name fri_ddi41 | Label | NADDI 2018 Post Conference Evaluation > Friday Sessions |
|-------------------------|--------------------------|---|
| Type Multiple Choice | Selection Type SelectOne | Display Style |

Question

A Sample Codebook in DDI4 XML

| 0 | Did Not Attend |
|---|-----------------------|
| 1 | Very Dissatisfied |
| 2 | Somewhat Dissatisfied |
| 3 | Neutral |
| 4 | Somewhat Satisfied |
| 5 | Very Satisfied |



| Name fri_ddi42 | Label | NADDI 2018 Post Conference Evaluation > Friday Sessions |
|-------------------------|--------------------------|---|
| Type Multiple Choice | Selection Type SelectOne | Display Style |

The DDI4 Collections Pattern

Choices

| 0 | Did Not Attend |
|---|-----------------------|
| 1 | Very Dissatisfied |
| 2 | Somewhat Dissatisfied |
| 3 | Neutral |
| 4 | Somewhat Satisfied |
| 5 | Very Satisfied |

Conclusion

| Label Conclusion | NADDI 2018 Post Conference Evaluation | |
|------------------|---------------------------------------|--|
| Type Sequence | Order InOrderOfAppearance | |

good_value

| Name good_value | Label | NADDI 2018 Post Conference Evaluation > Conclusion |
|-------------------------|--------------------------|--|
| Type Multiple Choice | Selection Type SelectOne | Display Style |

Question

Do you feel that the NADDI conference was a good value?

| 1 | Yes |
|---|-----|
| 2 | No |

| 120 | _ | |
|-----|---|----|
| | | |
| | n | nn |

| Name | Label | Location |
|------|-------|----------------------------|
| nps | | NADDI 2018 Post Conference |
| | | Evaluation > Conclusion |

| Туре | Low | High |
|---------|-----|------|
| Integer | 1 | 10 |

How likely is it that you would recommend the NADDI conference to a colleague?

Instructions

Note: Please make this a scale, 1 through 10.

| futuresuggestions futuresuggestions | | |
|-------------------------------------|----------------|--|
| Name futuresuggestions | Label | NADDI 2018 Post Conference Evaluation > Conclusion |
| Type Text | Minimum Length | Maximum Length |

Question

Do you have any other suggestions for the future of this conference?



File Name

NADDI2018Evaluation.sav

Case Quantity

20



Type

Text

| Invalid | Valid |
|---------|-------|
| 0 | 20 |



Type

Text

| Invalid | Valid |
|---------|-------|
| 0 | 20 |



Type

Date/Time (Date)

| Valid | Invalid | Minimum | Maximum | Mean | StdDev |
|-------|---------|-------------|-------------|-----------|---------|
| 20 | 0 | 13744820672 | 13744829427 | 137448276 | 3258.01 |

internal.created.date

Type

Date/Time (Date)

| Valid | Invalid | Minimum | Maximum | Mean | StdDev |
|-------|---------|-------------|-------------|-------------|--------|
| 20 | 0 | 13742265600 | 13742265600 | 13742265600 | 0 |

internal.created.time

Type

Date/Time (Date)

| Valid | Invalid | Minimum | Maximum | Mean | StdDev |
|-------|---------|---------|---------|---------|---------|
| 20 | 0 | 49472 | 58227 | 56409.8 | 3258.01 |

😘 internal.created.weekday

| Value | Label | Frequency | % |
|-------|--------|-----------|--------|
| 5 | Friday | 20 | 100.0% |

| Valid | Invalid | Minimum | Maximum | Mean | StdDev |
|-------|---------|---------|---------|------|--------|
| 20 | 0 | 5 | 5 | 5 | 0 |

internal.completed

Type

Date/Time (Date)

| Valid | Invalid | Minimum | Maximum | Mean | StdDev |
|-------|---------|-------------|-------------|-----------|------------|
| 6 | 14 | 13744821459 | 13747512635 | 137461583 | 1463631.07 |

internal.completed.date

Type

Date/Time (Date)

| StdDev | Mean | Maximum | Minimum | Invalid | Valid |
|----------|-------------|-------------|-------------|---------|-------|
| 47323.23 | 13742308800 | 13742352000 | 13742265600 | 14 | 6 |

internal.completed.time

Type

Date/Time (Date)

| StdDev | Mean | Maximum | Minimum | Invalid | Valid |
|----------|----------|---------|---------|---------|-------|
| 20269.34 | 47986.33 | 63035 | 8342 | 14 | 6 |

internal.completed.weekday

| Value | Label | Frequency | % |
|-------|----------|-----------|-------|
| NaN | | 14 | 70.0% |
| 5 | Friday | 3 | 15.0% |
| 6 | Saturday | 3 | 15.0% |

| Valid | Invalid | Minimum | Maximum | Mean | StdDev |
|-------|---------|---------|---------|------|--------|
| 6 | 14 | 5 | 6 | 5.5 | 0.55 |

internal.cancelled

Type

Date/Time (Date)

| Invalid | Valid | |
|---------|-------|--|
| 20 | 0 | |

internal.cancelled.date

Type

Date/Time (Date)

| Valid | Invalid |
|-------|---------|
| 0 | 20 |

internal.cancelled.time

Type

Date/Time (Date)

| Valid | Invalid |
|-------|---------|
| 0 | 20 |

internal.cancelled.weekday

| Value | Label | Frequency | % |
|-------|-------|-----------|--------|
| NaN | | 20 | 100.0% |

| Invalid | Valid | |
|---------|-------|--|
| 20 | 0 | |

demo_reason_interested

Label

Please indicate the reason that DDI/NADDI most interests you.

| Value | Label | Frequency | % |
|-------|-------------------------------|-----------|-------|
| NaN | | 1 | 5.0% |
| 1 | Research use | 6 | 30.0% |
| 2 | Tool development/ programming | 9 | 45.0% |
| 3 | Libraries/ archiving | 4 | 20.0% |

| Valid | Invalid | Minimum | Maximum | Mean | StdDev |
|-------|---------|---------|---------|------|--------|
| 19 | 1 | 1 | 3 | 1.89 | 0.74 |

demo_reason_interested_text

Label

Please indicate the reason that DDI/NADDI most interests you - other, please specify

Type

Text

| Valid | Invalid |
|-------|---------|
| 20 | 0 |

demo_role

Label

Please indicate your primary designation/role:

| Value | Label | Frequency | % |
|-------|-------------------------|-----------|-------|
| NaN | | 1 | 5.0% |
| 1 | Faculty/ academic | 4 | 20.0% |
| 2 | Student | 1 | 5.0% |
| 3 | Research staff/ support | 8 | 40.0% |
| 4 | Private sector | 5 | 25.0% |
| 5 | Other | 1 | 5.0% |

| Valid | Invalid | Minimum | Maximum | Mean | StdDev |
|-------|---------|---------|---------|------|--------|
| 19 | 1 | 1 | 5 | 2.89 | 1.2 |



Please indicate your primary designation/role - other, please specify

Type

Text

| Valid | Invalid |
|-------|---------|
| 20 | 0 |



Label

Have you attended a NADDI conference previously?

| Value | Label | Frequency | % |
|-------|-------|-----------|-------|
| NaN | | 1 | 5.0% |
| 1 | Yes | 11 | 55.0% |
| 2 | No | 8 | 40.0% |

| Valid | Invalid | Minimum | Maximum | Mean | StdDev |
|-------|---------|---------|---------|------|--------|
| 19 | 1 | 1 | 2 | 1.42 | 0.51 |



Label

Where did you first hear about NADDI?

| Value Label | Frequency | % |
|-------------|-----------|---|
|-------------|-----------|---|

| NaN | | 1 | 5.0% |
|-----|---|---|-------|
| 1 | Word of mouth | 7 | 35.0% |
| 2 | Website (i.e., NADDI, DDI Alliance, IASSIST, etc) | 4 | 20.0% |
| 3 | List serv (i.e., NADDI, DDI Alliance, IASSIST, etc) | 6 | 30.0% |
| 4 | Other | 2 | 10.0% |

| Val | d Invalid | Minimum | Maximum | Mean | StdDev |
|-----|-----------|---------|---------|------|--------|
| 1 | 9 1 | 1 | 4 | 2.16 | 1.07 |



Where did you first hear about NADDI? - other, please specify

Type

Text

| Vali | d | Invalid |
|------|---|---------|
| 2 | 0 | 0 |



Label

Location of the conference?

| Value | Label | Frequency | % |
|-------|----------------|-----------|-------|
| NaN | | 1 | 5.0% |
| 4 | Satisfied | 10 | 50.0% |
| 5 | Very Satisfied | 9 | 45.0% |

| Valid | Invalid | Minimum | Maximum | Mean | StdDev |
|-------|---------|---------|---------|------|--------|
| 19 | 1 | 4 | 5 | 4.47 | 0.51 |



Label

Conference facilities?

| Value | Label | Frequency | % |
|-------|--------------|-----------|------|
| NaN | | 1 | 5.0% |
| 2 | Dissatisfied | 1 | 5.0% |

| 3 | Neutral | 1 | 5.0% |
|---|----------------|---|-------|
| 4 | Satisfied | 8 | 40.0% |
| 5 | Very Satisfied | 9 | 45.0% |

| Valid | Invalid | Minimum | Maximum | Mean | StdDev |
|-------|---------|---------|---------|------|--------|
| 19 | 1 | 2 | 5 | 4.32 | 0.82 |



Food options?

| Value | Label | Frequency | % |
|-------|----------------|-----------|-------|
| NaN | | 1 | 5.0% |
| 2 | Dissatisfied | 1 | 5.0% |
| 3 | Neutral | 2 | 10.0% |
| 4 | Satisfied | 4 | 20.0% |
| 5 | Very Satisfied | 12 | 60.0% |

| Valid | Invalid | Minimum | Maximum | Mean | StdDev |
|-------|---------|---------|---------|------|--------|
| 19 | 1 | 2 | 5 | 4.42 | 0.9 |



Label

Registration and check-in?

| Value | Label | Frequency | % |
|-------|----------------|-----------|-------|
| NaN | | 1 | 5.0% |
| 3 | Neutral | 2 | 10.0% |
| 4 | Satisfied | 7 | 35.0% |
| 5 | Very Satisfied | 10 | 50.0% |

| Valid | Invalid | Minimum | Maximum | Mean | StdDev |
|-------|---------|---------|---------|------|--------|
| 19 | 1 | 3 | 5 | 4.42 | 0.69 |



Label

Conference content?

| Valu | e Label | Frequency | % |
|------|----------------|-----------|-------|
| Nal | J | 1 | 5.0% |
| | 1 Satisfied | 10 | 50.0% |
| | Very Satisfied | 9 | 45.0% |

| Valid | Invalid | Minimum | Maximum | Mean | StdDev |
|-------|---------|---------|---------|------|--------|
| 19 | 1 | 4 | 5 | 4.47 | 0.51 |



Label

What topics would you like to see addressed in future NADDI conferences?

Type

Text

| Valid | Invalid |
|-------|---------|
| 20 | 0 |



Label

Longitudinal research center in a box

| Value | Label | Frequency | % |
|-------|-----------------------|-----------|-------|
| NaN | | 3 | 15.0% |
| 0 | Did Not Attend | 7 | 35.0% |
| 2 | Somewhat Dissatisfied | 1 | 5.0% |
| 4 | Somewhat Satisfied | 3 | 15.0% |
| 5 | Very Satisfied | 6 | 30.0% |

| Valid | Invalid | Minimum | Maximum | Mean | StdDev |
|-------|---------|---------|---------|------|--------|
| 17 | 3 | 0 | 5 | 2.59 | 2.35 |



Label

Comments on Longitudinal research center in a box

Type

Text

| Valid | Invalid |
|-------|---------|
| 20 | 0 |



Label

Document Questionnaires and Datasets with DDI: A Hands-On Introduction with Colectica

| Value | Label | Frequency | % |
|-------|--------------------|-----------|-------|
| NaN | | 2 | 10.0% |
| 0 | Did Not Attend | 5 | 25.0% |
| 3 | Neutral | 2 | 10.0% |
| 4 | Somewhat Satisfied | 2 | 10.0% |
| 5 | Very Satisfied | 9 | 45.0% |

| Valid | Invalid | Minimum | Maximum | Mean | StdDev |
|-------|---------|---------|---------|------|--------|
| 18 | 2 | 0 | 5 | 3.28 | 2.19 |



Label

Comments on Document Questionnaires and Datasets with DDI: A Hands-On Introduction with Colectica

Type

Text

| Valid | Invalid |
|-------|---------|
| 20 | 0 |



Label

Keynote Panel: John Abowd, Robert Groves, John Thompson, and Maggie Levenstein

| Value | Label | Frequency | % |
|-------|--------------------|-----------|-------|
| NaN | | 5 | 25.0% |
| 0 | Did Not Attend | 1 | 5.0% |
| 4 | Somewhat Satisfied | 3 | 15.0% |

| 5 | Very Satisfied | | | 11 | 55.0% |
|-------|----------------|---------|---------|------|--------|
| Valid | Invalid | Minimum | Maximum | Mean | StdDev |
| 15 | 5 | 0 | 5 | 4.47 | 1.3 |



Implementing DDI to Document the Consumer Expenditure Surveys

| Value | Label | Frequency | % |
|-------|--------------------|-----------|-------|
| NaN | | 5 | 25.0% |
| 0 | Did Not Attend | 3 | 15.0% |
| 4 | Somewhat Satisfied | 6 | 30.0% |
| 5 | Very Satisfied | 6 | 30.0% |

| Valid | Invalid | Minimum | Maximum | Mean | StdDev |
|-------|---------|---------|---------|------|--------|
| 15 | 5 | 0 | 5 | 3.6 | 1.92 |



Label

Using DDI to drive data governance in the 21st century

| Value | Label | Frequency | % |
|-------|--------------------|-----------|-------|
| NaN | | 5 | 25.0% |
| 0 | Did Not Attend | 2 | 10.0% |
| 4 | Somewhat Satisfied | 10 | 50.0% |
| 5 | Very Satisfied | 3 | 15.0% |

| Valid | Invalid | Minimum | Maximum | Mean | StdDev |
|-------|---------|---------|---------|------|--------|
| 15 | 5 | 0 | 5 | 3.67 | 1.54 |



Label

Moving from Compliance to Reproducibility: Metadata for Supplementary Research Collections

| Value | Label | Frequency | % |
|-------|-------|-----------|-------|
| NaN | | 5 | 25.0% |

| 0 | Did Not Attend | 2 | 10.0% |
|---|--------------------|---|-------|
| 3 | Neutral | 1 | 5.0% |
| 4 | Somewhat Satisfied | 4 | 20.0% |
| 5 | Very Satisfied | 8 | 40.0% |

| Valid | Invalid | Minimum | Maximum | Mean | StdDev |
|-------|---------|---------|---------|------|--------|
| 15 | 5 | 0 | 5 | 3.93 | 1.71 |



Leveraging metadata, DDI + other standards to implement data as a service at Statistics Canada

| Value | Label | Frequency | % |
|-------|--------------------|-----------|-------|
| NaN | | 5 | 25.0% |
| 0 | Did Not Attend | 2 | 10.0% |
| 3 | Neutral | 1 | 5.0% |
| 4 | Somewhat Satisfied | 6 | 30.0% |
| 5 | Very Satisfied | 6 | 30.0% |

| Valid | Invalid | Minimum | Maximum | Mean | StdDev |
|-------|---------|---------|---------|------|--------|
| 15 | | 0 | 5 | 3.8 | 1.66 |



Label

Poster Session

| Value | Label | Frequency | % |
|-------|-----------------------|-----------|-------|
| NaN | | 6 | 30.0% |
| 0 | Did Not Attend | 4 | 20.0% |
| 2 | Somewhat Dissatisfied | 2 | 10.0% |
| 3 | Neutral | 1 | 5.0% |
| 4 | Somewhat Satisfied | 3 | 15.0% |
| 5 | Very Satisfied | 4 | 20.0% |

| Valid | Invalid | Minimum | Maximum | Mean | StdDev |
|-------|---------|---------|---------|------|--------|
| 14 | 6 | 0 | 5 | 2.79 | 2.08 |



Panel: Work to develop common standards for metadata across federal statistical agencies

| Value | Label | Frequency | % |
|-------|--------------------|-----------|-------|
| NaN | | 5 | 25.0% |
| 0 | Did Not Attend | 2 | 10.0% |
| 3 | Neutral | 2 | 10.0% |
| 4 | Somewhat Satisfied | 3 | 15.0% |
| 5 | Very Satisfied | 8 | 40.0% |

| Valid | Invalid | Minimum | Maximum | Mean | StdDev |
|-------|---------|---------|---------|------|--------|
| 15 | 5 | 0 | 5 | 3.87 | 1.73 |



Label

Documenting and Publishing Statistical Data with Colectica and DDI

| Value | Label | Frequency | % |
|-------|--------------------|-----------|-------|
| NaN | | 5 | 25.0% |
| 0 | Did Not Attend | 1 | 5.0% |
| 3 | Neutral | 1 | 5.0% |
| 4 | Somewhat Satisfied | 2 | 10.0% |
| 5 | Very Satisfied | 11 | 55.0% |

| Valid | Invalid | Minimum | Maximum | Mean | StdDev |
|-------|---------|---------|---------|------|--------|
| 15 | 5 | 0 | 5 | 4.4 | 1.35 |



Label

Blaise and Colectica - Building on Metadata Standards

| Value | Label | Frequency | % |
|-------|--------------------|-----------|-------|
| NaN | | 5 | 25.0% |
| 0 | Did Not Attend | 1 | 5.0% |
| 3 | Neutral | 1 | 5.0% |
| 4 | Somewhat Satisfied | 4 | 20.0% |

| 5 | Very Satisfied | | | 9 | 45.0% |
|-------|----------------|---------|---------|------|--------|
| Valid | Invalid | Minimum | Maximum | Mean | StdDev |
| 15 | 5 | 0 | 5 | 4.27 | 1.33 |



Using DDI to build open source solutions for curation and dissemination of microdata: World Bank Tools and experience

| Value | Label | Frequency | % |
|-------|--------------------|-----------|-------|
| NaN | | 5 | 25.0% |
| 0 | Did Not Attend | 1 | 5.0% |
| 4 | Somewhat Satisfied | 4 | 20.0% |
| 5 | Very Satisfied | 10 | 50.0% |

| Valid | Invalid | Minimum | Maximum | Mean | StdDev |
|-------|---------|---------|---------|------|--------|
| 15 | 5 | 0 | 5 | 4.4 | 1.3 |



Label

OpenCBA - a step towards management metadata and paradata

| Value | Label | Frequency | % |
|-------|--------------------|-----------|-------|
| NaN | | 13 | 65.0% |
| 0 | Did Not Attend | 1 | 5.0% |
| 3 | Neutral | 1 | 5.0% |
| 4 | Somewhat Satisfied | 3 | 15.0% |
| 5 | Very Satisfied | 2 | 10.0% |

| Valid | Invalid | Minimum | Maximum | Mean | StdDev |
|-------|---------|---------|---------|------|--------|
| 7 | 13 | 0 | 5 | 3.57 | 1.72 |



Label

Ricochet: Developing standards around biomedical reproducibility

| Value | Label | Frequency | % |
|-------|--------------------|-----------|-------|
| NaN | | 13 | 65.0% |
| 0 | Did Not Attend | 1 | 5.0% |
| 3 | Neutral | 1 | 5.0% |
| 4 | Somewhat Satisfied | 2 | 10.0% |
| 5 | Very Satisfied | 3 | 15.0% |

| Valid | Invalid | Minimum | Maximum | Mean | StdDev |
|-------|---------|---------|---------|------|--------|
| 7 | 13 | 0 | 5 | 3.71 | 1.8 |



Discovering and using administrative data

| Value | Label | Frequency | % |
|-------|--------------------|-----------|-------|
| NaN | | 13 | 65.0% |
| 0 | Did Not Attend | 1 | 5.0% |
| 3 | Neutral | 1 | 5.0% |
| 4 | Somewhat Satisfied | 2 | 10.0% |
| 5 | Very Satisfied | 3 | 15.0% |

| Valid | Invalid | Minimum | Maximum | Mean | StdDev |
|-------|---------|---------|---------|------|--------|
| 7 | 13 | 0 | 5 | 3.71 | 1.8 |



Label

Improving Roper@Cornell: DDI as a foundation

| Value | Label | Frequency | % |
|-------|--------------------|-----------|-------|
| NaN | | 13 | 65.0% |
| 0 | Did Not Attend | 1 | 5.0% |
| 3 | Neutral | 1 | 5.0% |
| 4 | Somewhat Satisfied | 1 | 5.0% |
| 5 | Very Satisfied | 4 | 20.0% |

| Valid | Invalid | Minimum | Maximum | Mean | StdDev |
|-------|---------|---------|---------|------|--------|
| | | | | | |

| 7 | 13 | 0 | 5 | 3.86 | 1.86 |
|---|----|---|---|------|------|
| | | | | | |



Enhancing ICPSR metadata with DDI-Lifecycle

| Value | Label | Frequency | % |
|-------|--------------------|-----------|-------|
| NaN | | 13 | 65.0% |
| 0 | Did Not Attend | 1 | 5.0% |
| 4 | Somewhat Satisfied | 3 | 15.0% |
| 5 | Very Satisfied | 3 | 15.0% |

| Valid | Invalid | Minimum | Maximum | Mean | StdDev |
|-------|---------|---------|---------|------|--------|
| 7 | 13 | 0 | 5 | 3.86 | 1.77 |



Label

A role for DDI in management of data as a record $% \left\{ \mathbf{r}^{\prime}\right\} =\left\{ \mathbf{r}^{\prime}\right\}$

| Value | Label | Frequency | % |
|-------|--------------------|-----------|-------|
| NaN | | 13 | 65.0% |
| 0 | Did Not Attend | 1 | 5.0% |
| 4 | Somewhat Satisfied | 2 | 10.0% |
| 5 | Very Satisfied | 4 | 20.0% |

| Valid | Invalid | Minimum | Maximum | Mean | StdDev |
|-------|---------|---------|---------|------|--------|
| 7 | 13 | 0 | 5 | 4 | 1.83 |



Label

C2Metadata: Continuous Capture of Metadata

| Value | Label | Frequency | % |
|-------|--------------------|-----------|-------|
| NaN | | 13 | 65.0% |
| 0 | Did Not Attend | 1 | 5.0% |
| 4 | Somewhat Satisfied | 2 | 10.0% |
| 5 | Very Satisfied | 4 | 20.0% |

| Valid | Invalid | Minimum | Maximum | Mean | StdDev |
|-------|---------|---------|---------|------|--------|
| 7 | 13 | 0 | 5 | 4 | 1.83 |



DDI: Where we've been, where we're going

| Value | Label | Frequency | % |
|-------|--------------------|-----------|-------|
| NaN | | 14 | 70.0% |
| 0 | Did Not Attend | 1 | 5.0% |
| 4 | Somewhat Satisfied | 2 | 10.0% |
| 5 | Very Satisfied | 3 | 15.0% |

| Valid | Invalid | Minimum | Maximum | Mean | StdDev |
|-------|---------|---------|---------|------|--------|
| 6 | 14 | 0 | 5 | 3.83 | 1.94 |



Label

A Sample Codebook in DDI4 XML

| Value | Label | Frequency | % |
|-------|-----------------------|-----------|-------|
| NaN | | 14 | 70.0% |
| 0 | Did Not Attend | 1 | 5.0% |
| 1 | Very Dissatisfied | 1 | 5.0% |
| 2 | Somewhat Dissatisfied | 1 | 5.0% |
| 4 | Somewhat Satisfied | 2 | 10.0% |
| 5 | Very Satisfied | 1 | 5.0% |

| Valid | Invalid | Minimum | Maximum | Mean | StdDev |
|-------|---------|---------|---------|------|--------|
| 6 | 14 | 0 | 5 | 2.67 | 1.97 |



Label

The DDI4 Collections Pattern

| Value | Label | Frequency | % |
|-------|-------|-----------|-------|
| NaN | | 14 | 70.0% |

| 0 | Did Not Attend | 1 | 5.0% |
|---|-----------------------|---|-------|
| 2 | Somewhat Dissatisfied | 1 | 5.0% |
| 3 | Neutral | 1 | 5.0% |
| 4 | Somewhat Satisfied | 2 | 10.0% |
| 5 | Very Satisfied | 1 | 5.0% |

| Valid | Invalid | Minimum | Maximum | Mean | StdDev |
|-------|---------|---------|---------|------|--------|
| 6 | 14 | 0 | 5 | 3 | 1.79 |



Do you feel that the NADDI conference was a good value?

| Value | Label | Frequency | % |
|-------|-------|-----------|-------|
| NaN | | 15 | 75.0% |
| 1 | Yes | 4 | 20.0% |
| 2 | No | 1 | 5.0% |

| Valid | Invalid | Minimum | Maximum | Mean | StdDev |
|-------|---------|---------|---------|------|--------|
| 5 | 15 | 1 | 2 | 1.2 | 0.45 |



Label

How likely is it that you would recommend the NADDI conference to a colleague?

| Value | Label | Frequency | % |
|-------|-------|-----------|-------|
| NaN | | 17 | 85.0% |
| 10 | 10 | 3 | 15.0% |

| Valid | Invalid | Minimum | Maximum | Mean | StdDev |
|-------|---------|---------|---------|------|--------|
| 3 | 17 | 10 | 10 | 10 | 0 |



Label

Do you have any other suggestions for the future of this conference?

Type

Text

| V | /alid | Invalid |
|---|-------|---------|
| | 20 | 0 |



Spatial Coverage

Ottawa, Canada

Data Collection

NADDI 2019

NADDI 2019 Post Conference Evaluation

Demographics

| Label Demographics | NADDI 2019 Post Conference Evaluation | |
|--------------------|---------------------------------------|--|
| Type Sequence | Order InOrderOfAppearance | |

demo_reason_interested

| Name | Label | Location |
|------------------------|----------------|----------------------------|
| demo_reason_interested | | NADDI 2019 Post Conference |
| | | Evaluation > Demographics |
| Туре | Selection Type | Display Style |
| Multiple Choice | SelectOne | |

Question

Please indicate the reason that DDI/NADDI most interests you.

Choices

| 1 | Research use |
|---|------------------------------|
| 2 | Tool development/programming |
| 3 | Libraries/archiving |
| 4 | Other |

demo_reason_interested_text

| Name | Label | Location |
|-----------------------------|-------|----------------------------|
| demo_reason_interested_text | | NADDI 2019 Post Conference |
| | | Evaluation > Demographics |

| Туре | Minimum Length | Maximum Length |
|------|----------------|----------------|
| Text | | |

Please indicate the reason that DDI/NADDI most interests you - other, please specify

| demo_role | | | |
|----------------------|--------------------------|--|--|
| Name demo_role | Label | NADDI 2019 Post Conference Evaluation > Demographics | |
| Type Multiple Choice | Selection Type SelectOne | Display Style | |

Question

Please indicate your primary designation/role:

Choices

| 1 | Faculty/Academic |
|---|------------------------|
| 2 | Student |
| 3 | Research staff/support |
| 4 | Private sector |
| 5 | Other |

| demo_role_text | | |
|---------------------|----------------|--|
| Name demo_role_text | Label | NADDI 2019 Post Conference Evaluation > Demographics |
| Type Text | Minimum Length | Maximum Length |

Question

Please indicate your primary designation/role - other, please specify

| ₹ demo_attended | | | |
|-------------------------|--------------------------|--|--|
| Name demo_attended | Label | NADDI 2019 Post Conference Evaluation > Demographics | |
| Type Multiple Choice | Selection Type SelectOne | Display Style | |

Question

Have you attended a NADDI conference previously?

| 1 | Yes |
|---|-----|
| | |

2 No

demo_learned_naddi

| Name demo_learned_naddi | Label | NADDI 2019 Post Conference Evaluation > Demographics |
|-------------------------|--------------------------|--|
| <i>''</i> | Selection Type SelectOne | Display Style |

Question

Where did you first hear about NADDI?

Choices

| 1 | Word of mouth |
|---|---|
| 2 | Website (i.e., NADDI, DDI Alliance, IASSIST, etc) |
| 3 | List serv (i.e., NADDI, DDI Alliance, IASSIST, etc) |
| 4 | Other |

demo_learned_naddi_text

| Name | Label | Location |
|-------------------------|----------------|----------------------------|
| demo_learned_naddi_text | | NADDI 2019 Post Conference |
| | | Evaluation > Demographics |
| Туре | Minimum Length | Maximum Length |
| Text | | |

Question

Where did you first hear about NADDI? - other, please specify

Overall Satisfaction

| Overall Satisfaction | NADDI 2019 Post Conference Evaluation |
|----------------------|---------------------------------------|
| Type Sequence | Order InOrderOfAppearance |

Statement

| Name | NADDI 2019 Post Conference Evaluation > Overall Satisfaction |
|-------------------|--|
| Type Statement | |

Statement Text

Overall, how satisfied were you with the ...



| Name location | Label | NADDI 2019 Post Conference Evaluation > Overall Satisfaction |
|----------------------|--------------------------|--|
| Type Multiple Choice | Selection Type SelectOne | Display Style |

Location of the conference?

Choices

| 1 | Very Dissatisfied |
|---|-------------------|
| 2 | Dissatisfied |
| 3 | Neutral |
| 4 | Satisfied |
| 5 | Very Satisfied |

facilities

| Name facilities | Label | NADDI 2019 Post Conference Evaluation > Overall Satisfaction |
|----------------------|--------------------------|--|
| Type Multiple Choice | Selection Type SelectOne | Display Style |

Question

Conference facilities?

Choices

| 1 | Very Dissatisfied |
|---|-------------------|
| 2 | Dissatisfied |
| 3 | Neutral |
| 4 | Satisfied |
| 5 | Very Satisfied |

💎 food

| Name | Label | Location |
|-----------------|----------------|-----------------------------------|
| food | | NADDI 2019 Post Conference |
| | | Evaluation > Overall Satisfaction |
| Туре | Selection Type | Display Style |
| Multiple Choice | SelectOne | |

Food options?

Choices

| 1 | Very Dissatisfied |
|---|-------------------|
| 2 | Dissatisfied |
| 3 | Neutral |
| 4 | Satisfied |
| 5 | Very Satisfied |

? registration

| Name registration | Label | NADDI 2019 Post Conference Evaluation > Overall Satisfaction |
|-------------------|----------------|--|
| Туре | Selection Type | Display Style |
| Multiple Choice | SelectOne | |

Question

Registration and check-in?

Choices

| 1 | Very Dissatisfied |
|---|-------------------|
| 2 | Dissatisfied |
| 3 | Neutral |
| 4 | Satisfied |
| 5 | Very Satisfied |

💎 content

| Name content | Label | NADDI 2019 Post Conference Evaluation > Overall Satisfaction |
|-------------------------|--------------------------|--|
| Type Multiple Choice | Selection Type SelectOne | Display Style |

Question

Conference content?

| 1 | Very Dissatisfied |
|---|-------------------|
| 2 | Dissatisfied |
| 3 | Neutral |

| 4 | Satisfied |
|---|----------------|
| 5 | Very Satisfied |

| future_topics | | | |
|--------------------|----------------|--|--|
| Name future_topics | Label | NADDI 2019 Post Conference Evaluation > Overall Satisfaction | |
| Type Text | Minimum Length | Maximum Length | |

What topics would you like to see addressed in future NADDI conferences?

Workshops Label Location Workshops NADDI 2019 Post Conference Evaluation Type Order Sequence InOrderOfAppearance

| workshop-intro | | | |
|------------------------|---|--|--|
| Name workshop-intro | NADDI 2019 Post Conference Evaluation > Workshops | | |
| Type Statement | | | |

Statement Text

Overall, how satisfied were you with each of the following workshops (if you did not attend the workshop or session please mark "Did not attend"):

| • wed_intro_ddi | | | |
|-------------------------|--------------------------|---|--|
| Name wed_intro_ddi | Label | NADDI 2019 Post Conference Evaluation > Workshops | |
| Type Multiple Choice | Selection Type SelectOne | Display Style | |

Question

Introduction to DDI

| 0 | Did Not Attend |
|---|-------------------|
| 1 | Very Dissatisfied |

| 2 | Somewhat Dissatisfied |
|---|-----------------------|
| 3 | Neutral |
| 4 | Somewhat Satisfied |
| 5 | Very Satisfied |

| • wed_intro_ddi_comment | | |
|----------------------------|----------------|---|
| Name wed_intro_ddi_comment | Label | NADDI 2019 Post Conference Evaluation > Workshops |
| Type Text | Minimum Length | Maximum Length |

Comments on Introduction to DDI

| Name wed_colectica | Label | NADDI 2019 Post Conference Evaluation > Workshops | |
|-------------------------|--------------------------|---|--|
| Type Multiple Choice | Selection Type SelectOne | Display Style | |

Question

Document questionnaires and datasets with DDI

Choices

| 0 | Did Not Attend |
|---|-----------------------|
| 1 | Very Dissatisfied |
| 2 | Somewhat Dissatisfied |
| 3 | Neutral |
| 4 | Somewhat Satisfied |
| 5 | Very Satisfied |

Question

Comments on Document questionnaires and datasets with DDI

Thursday

| Label | NADDI 2019 Post Conference |
|------------------|----------------------------|
| Thursday | Evaluation |
| Type Sequence | Order InOrderOfAppearance |

thu-intro

| Name thu-intro | NADDI 2019 Post Conference Evaluation > Thursday |
|-------------------|--|
| Type Statement | |

Statement Text

Overall, how satisfied were you with each of the following sessions (if you did not attend the workshop or session please mark "Did not attend"):

💔 thu_1

| Name thu_1 | Label | NADDI 2019 Post Conference Evaluation > Thursday |
|-------------------------|--------------------------|--|
| Type Multiple Choice | Selection Type SelectOne | Display Style |

Question

Keynote: Enabling the modernization of official statistics with metadata standards

Choices

| 0 | Did Not Attend |
|---|-----------------------|
| 1 | Very Dissatisfied |
| 2 | Somewhat Dissatisfied |
| 3 | Neutral |
| 4 | Somewhat Satisfied |
| 5 | Very Satisfied |

thu_2

| Name | Label | Location |
|-----------------|----------------|----------------------------|
| thu_2 | | NADDI 2019 Post Conference |
| | | Evaluation > Thursday |
| Туре | Selection Type | Display Style |
| Multiple Choice | SelectOne | |

Keynote: Data Analytics as a Service

Choices

| 0 | Did Not Attend |
|---|-----------------------|
| 1 | Very Dissatisfied |
| 2 | Somewhat Dissatisfied |
| 3 | Neutral |
| 4 | Somewhat Satisfied |
| 5 | Very Satisfied |

thu_3

| Name thu_3 | Label | NADDI 2019 Post Conference Evaluation > Thursday |
|----------------------|--------------------------|--|
| Type Multiple Choice | Selection Type SelectOne | Display Style |

Question

DDI conference evaluation demo

Choices

| 0 | Did Not Attend |
|---|-----------------------|
| 1 | Very Dissatisfied |
| 2 | Somewhat Dissatisfied |
| 3 | Neutral |
| 4 | Somewhat Satisfied |
| 5 | Very Satisfied |

🌮 thu_4

| Name thu_4 | Label | NADDI 2019 Post Conference Evaluation > Thursday |
|-------------------------|--------------------------|--|
| Type Multiple Choice | Selection Type SelectOne | Display Style |

Question

Use of DDI to document annual public-use microdata (PUMD) for ConsumerExpenditure Surveys

| 0 | Did Not Attend |
|---|----------------|
| | |

| 1 | Very Dissatisfied |
|---|-----------------------|
| 2 | Somewhat Dissatisfied |
| 3 | Neutral |
| 4 | Somewhat Satisfied |
| 5 | Very Satisfied |

| ₹ thu_5 | | |
|------------|----------------|-------------------------------------|
| Name thu_5 | Label | Location NADDI 2019 Post Conference |
| | | Evaluation > Thursday |
| Туре | Selection Type | Display Style |

Multiple Choice

Use of DDI to support data curation in Dataverse

Choices

| 0 | Did Not Attend |
|---|-----------------------|
| 1 | Very Dissatisfied |
| 2 | Somewhat Dissatisfied |
| 3 | Neutral |
| 4 | Somewhat Satisfied |
| 5 | Very Satisfied |

SelectOne


| ₹ thu_6 | | | |
|-------------------------|--------------------------|--|--|
| Name thu_6 | Label | NADDI 2019 Post Conference Evaluation > Thursday | |
| Type Multiple Choice | Selection Type SelectOne | Display Style | |

Question

Creating DDI Lifecycle documentation for longitudinal data at ICPSR

| 0 | Did Not Attend |
|---|-----------------------|
| 1 | Very Dissatisfied |
| 2 | Somewhat Dissatisfied |
| 3 | Neutral |
| 4 | Somewhat Satisfied |

5 Very Satisfied



Question

Solve for X(ML): Transforming metadata to transform data access

Choices

| 0 | Did Not Attend |
|---|-----------------------|
| 1 | Very Dissatisfied |
| 2 | Somewhat Dissatisfied |
| 3 | Neutral |
| 4 | Somewhat Satisfied |
| 5 | Very Satisfied |



Question

metajelo + DDI: Deriving a metadata package for journals to support externallylinked objects from DDI

| 0 | Did Not Attend |
|---|-----------------------|
| 1 | Very Dissatisfied |
| 2 | Somewhat Dissatisfied |
| 3 | Neutral |
| 4 | Somewhat Satisfied |
| 5 | Very Satisfied |



| Name | Label | Location |
|-----------------|----------------|----------------------------|
| thu_9 | | NADDI 2019 Post Conference |
| | | Evaluation > Thursday |
| Туре | Selection Type | Display Style |
| Multiple Choice | SelectOne | |

Complex sampling design settings: Bridging technical documentation and applied researcher software use

Choices

| 0 | Did Not Attend |
|---|-----------------------|
| 1 | Very Dissatisfied |
| 2 | Somewhat Dissatisfied |
| 3 | Neutral |
| 4 | Somewhat Satisfied |
| 5 | Very Satisfied |

💎 thu_10

| Name thu_10 | Label | NADDI 2019 Post Conference Evaluation > Thursday |
|-------------------------|--------------------------|--|
| Type Multiple Choice | Selection Type SelectOne | Display Style |

Question

Using DDI and metadata in research analyses, reporting and dissemination: Use case for the development of risk prediction algorithms in health

Choices

| 0 | Did Not Attend |
|---|-----------------------|
| 1 | Very Dissatisfied |
| 2 | Somewhat Dissatisfied |
| 3 | Neutral |
| 4 | Somewhat Satisfied |
| 5 | Very Satisfied |

thu_11

| Name | Label | Location |
|-----------------|----------------|----------------------------|
| thu_11 | | NADDI 2019 Post Conference |
| | | Evaluation > Thursday |
| Туре | Selection Type | Display Style |
| Multiple Choice | SelectOne | |

Development of a workflow for capturing, enhancing and disseminating longitudinal study metadata

Choices

| 0 | Did Not Attend |
|---|-----------------------|
| 1 | Very Dissatisfied |
| 2 | Somewhat Dissatisfied |
| 3 | Neutral |
| 4 | Somewhat Satisfied |
| 5 | Very Satisfied |

💎 thu_12

| Name thu_12 | Label | NADDI 2019 Post Conference Evaluation > Thursday |
|----------------------|--------------------------|--|
| Type Multiple Choice | Selection Type SelectOne | Display Style |

Question

Using DDI to document a complex longitudinal study

Choices

| 0 | Did Not Attend |
|---|-----------------------|
| 1 | Very Dissatisfied |
| 2 | Somewhat Dissatisfied |
| 3 | Neutral |
| 4 | Somewhat Satisfied |
| 5 | Very Satisfied |

💎 thu_13

| Name | Label | Location |
|-----------------|----------------|----------------------------|
| thu_13 | | NADDI 2019 Post Conference |
| | | Evaluation > Thursday |
| Туре | Selection Type | Display Style |
| Multiple Choice | SelectOne | |

Question

DDI community engagement: Discussion and feedback

| 0 | Did Not Attend | |
|---|----------------|--|
| | | |

| 1 | Very Dissatisfied |
|---|-----------------------|
| 2 | Somewhat Dissatisfied |
| 3 | Neutral |
| 4 | Somewhat Satisfied |
| 5 | Very Satisfied |

Friday

| Label Friday | NADDI 2019 Post Conference Evaluation |
|------------------|---------------------------------------|
| Type Sequence | Order InOrderOfAppearance |

fri-intro

| Name fri-intro | NADDI 2019 Post Conference Evaluation > Friday |
|-------------------|--|
| Type Statement | |

Statement Text

Overall, how satisfied were you with each of the following sessions (if you did not attend the workshop or session please mark "Did not attend"):

fri_1

| Name fri_1 | Label | NADDI 2019 Post Conference Evaluation > Friday |
|-------------------------|--------------------------|--|
| Type Multiple Choice | Selection Type SelectOne | Display Style |

Question

Poster session

| 0 | Did Not Attend |
|---|-----------------------|
| 1 | Very Dissatisfied |
| 2 | Somewhat Dissatisfied |
| 3 | Neutral |
| 4 | Somewhat Satisfied |
| 5 | Very Satisfied |



| Name fri_3 | Label | NADDI 2019 Post Conference Evaluation > Friday |
|-------------------------|--------------------------|--|
| Type Multiple Choice | Selection Type SelectOne | Display Style |

DDI 4 in R: New possibilities

Choices

| 0 | Did Not Attend |
|---|-----------------------|
| 1 | Very Dissatisfied |
| 2 | Somewhat Dissatisfied |
| 3 | Neutral |
| 4 | Somewhat Satisfied |
| 5 | Very Satisfied |

fri_2

| Name fri_2 | Label | NADDI 2019 Post Conference Evaluation > Friday |
|-------------------------|--------------------------|--|
| Type Multiple Choice | Selection Type SelectOne | Display Style |

Question

Implementing DDI 3.3 support in Colectica version 6

Choices

| 0 | Did Not Attend |
|---|-----------------------|
| 1 | Very Dissatisfied |
| 2 | Somewhat Dissatisfied |
| 3 | Neutral |
| 4 | Somewhat Satisfied |
| 5 | Very Satisfied |

💎 fri_4

| Name | Label | Location |
|-----------------|----------------|----------------------------|
| fri_4 | | NADDI 2019 Post Conference |
| | | Evaluation > Friday |
| Туре | Selection Type | Display Style |
| Multiple Choice | SelectOne | |

The Picasso Project

Choices

| 0 | Did Not Attend |
|---|-----------------------|
| 1 | Very Dissatisfied |
| 2 | Somewhat Dissatisfied |
| 3 | Neutral |
| 4 | Somewhat Satisfied |
| 5 | Very Satisfied |

👎 fri_5

| Name fri_5 | Label | NADDI 2019 Post Conference Evaluation > Friday |
|-------------------------|--------------------------|--|
| Type Multiple Choice | Selection Type SelectOne | Display Style |

Question

Documenting variable provenance with DDI and Colectica

Choices

| 0 | Did Not Attend |
|---|-----------------------|
| 1 | Very Dissatisfied |
| 2 | Somewhat Dissatisfied |
| 3 | Neutral |
| 4 | Somewhat Satisfied |
| 5 | Very Satisfied |

ॐ fri_6

| Name fri_6 | Label | NADDI 2019 Post Conference Evaluation > Friday |
|-------------------------|--------------------------|--|
| Type Multiple Choice | Selection Type SelectOne | Display Style |

Question

DDI compliance benefit for a Generic Statistical Business Process Model

| 0 | Did Not Attend |
|---|----------------|
| | |

| 1 | Very Dissatisfied |
|---|-----------------------|
| 2 | Somewhat Dissatisfied |
| 3 | Neutral |
| 4 | Somewhat Satisfied |
| 5 | Very Satisfied |

| - | | |
|-----|-----|---|
| 100 | fri | 7 |
| | | |

| Name fri_7 | Label | NADDI 2019 Post Conference Evaluation > Friday |
|-------------------------|--------------------------|--|
| Type Multiple Choice | Selection Type SelectOne | Display Style |

Labour Force Survey: Improved access for researchers

Choices

| 0 | Did Not Attend |
|---|-----------------------|
| 1 | Very Dissatisfied |
| 2 | Somewhat Dissatisfied |
| 3 | Neutral |
| 4 | Somewhat Satisfied |
| 5 | Very Satisfied |

💎 fri_8

| Name fri_8 | Label | NADDI 2019 Post Conference Evaluation > Friday |
|----------------------|--------------------------|--|
| Type Multiple Choice | Selection Type SelectOne | Display Style |

Question

Closing plenary—Introduction: James Doiron, University of Alberta Libraries

| 0 | Did Not Attend |
|---|-----------------------|
| 1 | Very Dissatisfied |
| 2 | Somewhat Dissatisfied |
| 3 | Neutral |
| 4 | Somewhat Satisfied |

5 Very Satisfied



| Name fri_9 | Label | NADDI 2019 Post Conference Evaluation > Friday |
|----------------------|--------------------------|--|
| Type Multiple Choice | Selection Type SelectOne | Display Style |

Question

Wrap-up and evaluation

Choices

| 0 | Did Not Attend |
|---|-----------------------|
| 1 | Very Dissatisfied |
| 2 | Somewhat Dissatisfied |
| 3 | Neutral |
| 4 | Somewhat Satisfied |
| 5 | Very Satisfied |

Conclusion

| Label Conclusion | NADDI 2019 Post Conference Evaluation |
|------------------|---------------------------------------|
| Type Sequence | Order InOrderOfAppearance |

good_value

| Name good_value | Label | NADDI 2019 Post Conference Evaluation > Conclusion |
|-------------------------|--------------------------|--|
| Type Multiple Choice | Selection Type SelectOne | Display Style |

Question

Do you feel that the NADDI conference was a good value?

| 1 | Yes |
|---|-----|
| 2 | No |



| Name | Label | Location | |
|---------|-------|----------------------------|--|
| nps | | NADDI 2019 Post Conference | |
| | | Evaluation > Conclusion | |
| Туре | Low | High | |
| Integer | 1 | 10 | |

How likely is it that you would recommend the NADDI conference to a colleague?

Instructions

Note: Please make this a scale, 1 through 10.

| futuresuggestions futuresuggestions | | | | |
|-------------------------------------|----------------|--|--|--|
| Name futuresuggestions | Label | NADDI 2019 Post Conference Evaluation > Conclusion | | |
| Type Text | Minimum Length | Maximum Length | | |

Question

Do you have any other suggestions for the future of this conference?



File Name

NADDI2019Evaluation.sav

Case Quantity

24



Label

Conference content?

| Value | Label | Frequency | % |
|-------|----------------|-----------|-------|
| | | 1 | 4.2% |
| 3 | Neutral | 1 | 4.2% |
| 4 | Satisfied | 10 | 41.7% |
| 5 | Very Satisfied | 10 | 41.7% |

| | I really | 1 | 4.2 |
|---------------|-------------------|---|-----|
| | appreciated | | |
| | Doug Manuel's | | |
| | presentation | | |
| | that was clear | | |
| | about | | |
| | shortcomings | | |
| | in DDI from a | | |
| | researcher's | | |
| | perspective. I | | |
| | think this kind | | |
| | of constructive | | |
| | criticism is very | | |
| | useful for | | |
| | community | | |
| developmen | t.,",",,",,,,,, | | |
| | get that | | |
| | Colectica is | | |
| | very active | | |
| | with DDI but | | |
| | I'm | | |
| | uncomfortable | | |
| | with the idea | | |
| | of Colectica | | |
| | | | |
| | effectively | | |
| | having the | | |
| | monopoly on | | |
| | DDI generation | | |
| | and that | | |
| | NADDI is a | | |
| | Colectica sales | | |
| pitch. | ,",",",",",019- | | |
| | 04- | | |
| 26113 | 56:38.549Z,019- | | |
| | 04- | | |
| 26T15 | 27:41.383Z,019- | | |
| | 04- | | |
| 25T1 | 1:09:49.449228- | | |
| | 04:00,eee41a1- | | |
| | 0a7b-4408- | | |
| | a90d- | | |
| zewski@lauren | tian.ca,30617d1- | | |
| | 288e-49ca- | | |
| | 8079- | | |
| lbd5e0d8a0,pm | 188dn6,PEN,019- | | |
| | 04-25 | | |
| | 15:09:49,019- | | |
| | 04-26 | | |
| | 15:27:43,",",alse | | |
| | | | |

| | User | 1 |
|---------------|-------------------|---|
| | experiences | _ |
| | /perspectives | |
| | (as well as | |
| | those doing | |
| | the | |
| | ,",omplete,",019- | |
| ,,,,,,,,,, | 04- | |
| 26T16 | 5:02:07.593Z,019- | |
| | 04- | |
| 26T16 | 5:09:22.389Z,019- | |
| | 04- | |
| 25T | 11:09:49.449228- | |
| 231 | 04:00,5020423- | |
| | c630-4bb1- | |
| | a062- | |
| se.".".kellv@ | @cihi.ca,78a5cc7- | |
| oo, , ,e, c | 408c-4c79- | |
| | 82f4- | |
| a3.xb63rn3 | 3,OMPLETED,019- | |
| , | 04-25 | |
| | 15:09:49,019- | |
| | 04-26 | |
| | 16:09:22,019- | |
| | 04-26 | |
| | 16:09:22,",alse | |

| Valid | Invalid |
|-------|---------|
| 24 | 0 |

demo_attended

Label

Have you attended a NADDI conference previously?

| Value | Label | Frequency | % |
|-------|-------|-----------|-------|
| | | 3 | 12.5% |
| 1 | Yes | 9 | 37.5% |
| 2 | No | 12 | 50.0% |

| Valid | Invalid |
|-------|---------|
| 24 | 0 |



Label

Where did you first hear about NADDI?

| Value | Label | Frequency | % |
|-------|---|-----------|-------|
| | | 3 | 12.5% |
| 1 | Word of mouth | 10 | 41.7% |
| 2 | Website (i.e., NADDI, DDI Alliance, IASSIST, etc) | 4 | 16.7% |
| 3 | List serv (i.e., NADDI, DDI Alliance, IASSIST, etc) | 5 | 20.8% |
| 4 | Other | 2 | 8.3% |

| Valid | Invalid | Minimum | Maximum | Mean | StdDev |
|-------|---------|---------|---------|------|--------|
| 21 | 3 | 1 | 4 | 1.95 | 1.07 |

demo_learned_naddi_text

Label

Where did you first hear about NADDI? - other, please specify

Type

Text

| Valid | Invalid |
|-------|---------|
| 24 | 0 |

demo_reason_interested

Label

Please indicate the reason that DDI/NADDI most interests you.

| Value | Label | Frequency | % |
|-------|-------------------------------|-----------|-------|
| | | 3 | 12.5% |
| 1 | Research use | 8 | 33.3% |
| 2 | Tool development/ programming | 6 | 25.0% |
| 3 | Libraries/ archiving | 5 | 20.8% |
| 4 | Other | 2 | 8.3% |

| Valid | Invalid | Minimum | Maximum | Mean | StdDev |
|-------|---------|---------|---------|------|--------|
| 21 | 3 | 1 | 4 | 2.05 | 1.02 |

demo_reason_interested_text

Please indicate the reason that DDI/NADDI most interests you - other, please specify

Type

Text

| Invalid | Valid |
|---------|-------|
| 0 | 24 |



Label

Please indicate your primary designation/role:

| Value | Label | Frequency | % |
|-------|-------------------------|-----------|-------|
| | | 4 | 16.7% |
| 1 | Faculty/ academic | 11 | 45.8% |
| 3 | Research staff/ support | 5 | 20.8% |
| 4 | Private sector | 1 | 4.2% |
| 5 | Other | 3 | 12.5% |

| Valid | Invalid | Minimum | Maximum | Mean | StdDev |
|-------|---------|---------|---------|------|--------|
| 20 | 4 | 1 | 5 | 2.25 | 1.55 |



Label

Please indicate your primary designation/role - other, please specify

Type

Text

| Valid | Invalid |
|-------|---------|
| 24 | 0 |



Label

Conference facilities?

| % | Frequency | Value Label | |
|-------|-----------|-------------|--|
| 16.7% | 4 | | |

| 2 | 3 | 12.5% |
|---|----|-------|
| 3 | 1 | 4.2% |
| 4 | 10 | 41.7% |
| 5 | 6 | 25.0% |

| Valid | Invalid | Minimum | Maximum | Mean | StdDev |
|-------|---------|---------|---------|------|--------|
| 20 | 4 | 2 | 5 | 3.95 | 1 |



Food options?

Source Questions

food

Food options?

| Value | Label | Frequency | % |
|-------|-------|-----------|-------|
| | | 4 | 16.7% |
| 2 | | 2 | 8.3% |
| 3 | | 2 | 8.3% |
| 4 | | 11 | 45.8% |
| 5 | | 5 | 20.8% |

| Valid | Invalid | Minimum | Maximum | Mean | StdDev |
|-------|---------|---------|---------|------|--------|
| 20 | 4 | 2 | 5 | 3.95 | 0.89 |



Label

Poster session

| Value | Label | Frequency | % |
|-------|--------------------|-----------|-------|
| | | 18 | 75.0% |
| 0 | Did Not Attend | 3 | 12.5% |
| 4 | Somewhat Satisfied | 2 | 8.3% |
| 5 | Very Satisfied | 1 | 4.2% |

| Valid | Invalid | Minimum | Maximum | Mean | StdDev |
|-------|---------|---------|---------|------|--------|
| 6 | 18 | 0 | 5 | 2.17 | 2.4 |



Implementing DDI 3.3 support in Colectica version 6

| Value | Label | Frequency | % |
|-------|----------------|-----------|-------|
| | | 19 | 79.2% |
| 0 | Did Not Attend | 2 | 8.3% |
| 3 | Neutral | 1 | 4.2% |
| 5 | Very Satisfied | 2 | 8.3% |

| Valid | Invalid | Minimum | Maximum | Mean | StdDev |
|-------|---------|---------|---------|------|--------|
| 5 | 19 | 0 | 5 | 2.6 | 2.51 |



Label

DDI 4 in R: New possibilities

| Value | Label | Frequency | % |
|-------|----------------|-----------|-------|
| | | 19 | 79.2% |
| 0 | Did Not Attend | 3 | 12.5% |
| 3 | Neutral | 1 | 4.2% |
| 5 | Very Satisfied | 1 | 4.2% |

| Valid | Invalid | Minimum | Maximum | Mean | StdDev |
|-------|---------|---------|---------|------|--------|
| 5 | 19 | 0 | 5 | 1.6 | 2.3 |



Label

The Picasso Project

| Value | Label | Frequency | % |
|-------|----------------|-----------|-------|
| | | 19 | 79.2% |
| 0 | Did Not Attend | 2 | 8.3% |
| 5 | Very Satisfied | 3 | 12.5% |

| Valid | Invalid | Minimum | Maximum | Mean | StdDev |
|-------|---------|---------|---------|------|--------|
| | | | | | |

| 5 19 0 5 3 | 2.74 |
|------------|------|
|------------|------|



Documenting variable provenance with DDI and Colectica

| Value | Label | Frequency | % |
|-------|----------------|-----------|-------|
| | | 19 | 79.2% |
| 0 | Did Not Attend | 3 | 12.5% |
| 5 | Very Satisfied | 2 | 8.3% |

| Valid | Invalid | Minimum | Maximum | Mean | StdDev |
|-------|---------|---------|---------|------|--------|
| 5 | 19 | 0 | 5 | 2 | 2.74 |



Label

DDI compliance benefit for a Generic Statistical Business Process Model

| Value | Label | Frequency | % |
|-------|----------------|-----------|-------|
| | | 20 | 83.3% |
| 0 | Did Not Attend | 3 | 12.5% |
| 5 | Very Satisfied | 1 | 4.2% |

| Valid | Invalid | Minimum | Maximum | Mean | StdDev |
|-------|---------|---------|---------|------|--------|
| 4 | 20 | 0 | 5 | 1.25 | 2.5 |



Label

Labour Force Survey: Improved access for researchers

| Value | Label | Frequency | % |
|-------|----------------|-----------|-------|
| | | 20 | 83.3% |
| 0 | Did Not Attend | 3 | 12.5% |
| 5 | Very Satisfied | 1 | 4.2% |

| Valid | Invalid | Minimum | Maximum | Mean | StdDev |
|-------|---------|---------|---------|------|--------|
| 4 | 20 | 0 | 5 | 1.25 | 2.5 |



Closing plenary?Introduction: James Doiron, University of Alberta Libraries

| Value | Label | Frequency | % |
|-------|----------------|-----------|-------|
| | | 20 | 83.3% |
| 0 | Did Not Attend | 2 | 8.3% |
| 5 | Very Satisfied | 2 | 8.3% |

| Valid | Invalid | Minimum | Maximum | Mean | StdDev |
|-------|---------|---------|---------|------|--------|
| 4 | 20 | 0 | 5 | 2.5 | 2.89 |



Label

Wrap-up and evaluation

| Value | Label | Frequency | % |
|-------|----------------|-----------|-------|
| | | 20 | 83.3% |
| 0 | Did Not Attend | 2 | 8.3% |
| 5 | Very Satisfied | 2 | 8.3% |

| Valid | Invalid | Minimum | Maximum | Mean | StdDev |
|-------|---------|---------|---------|------|--------|
| 4 | 20 | 0 | 5 | 2.5 | 2.89 |



Label

What topics would you like to see addressed in future NADDI conferences?

Type

Text

| Valid | Invalid |
|-------|---------|
| 24 | 0 |



Label

Do you have any other suggestions for the future of this conference?

Type

Text

| Invalid | Valid |
|---------|-------|
| 0 | 24 |



Label

Do you feel that the NADDI conference was a good value?

| Value | Label | Frequency | % |
|-------|-------|-----------|-------|
| | | 19 | 79.2% |
| 1 | | 5 | 20.8% |

| | Valid | Invalid | Minimum | Maximum | Mean | StdDev |
|---|-------|---------|---------|---------|------|--------|
| ſ | 5 | 19 | 1 | 1 | 1 | 0 |



Label

Location of the conference?

| Value | Label | Frequency | % |
|-------|-------|-----------|-------|
| | | 6 | 25.0% |
| 3 | | 2 | 8.3% |
| 4 | | 8 | 33.3% |
| 5 | | 8 | 33.3% |

| Valid | Invalid | Minimum | Maximum | Mean | StdDev |
|-------|---------|---------|---------|------|--------|
| 18 | 6 | 3 | 5 | 4.33 | 0.69 |



Label

How likely is it that you would recommend the NADDI conference to a colleague?

| Value | Label | Frequency | % |
|-------|-------|-----------|-------|
| | | 19 | 79.2% |
| 7 | 7 | 1 | 4.2% |
| 8 | 8 | 1 | 4.2% |

| 10 | 10 | 3 | 12.5% |
|----|----|---|-------|
|----|----|---|-------|

| Valid | Invalid | Minimum | Maximum | Mean | StdDev |
|-------|---------|---------|---------|------|--------|
| 5 | 19 | 7 | 10 | 9 | 1.41 |



Registration and check-in?

| Value | Label | Frequency | % |
|-------|-------|-----------|-------|
| | | 6 | 25.0% |
| 4 | | 5 | 20.8% |
| 5 | | 13 | 54.2% |

| Valid | Invalid | Minimum | Maximum | Mean | StdDev |
|-------|---------|---------|---------|------|--------|
| 18 | 6 | 4 | 5 | 4.72 | 0.46 |



Label

Keynote: Enabling the modernization of official statistics with metadata standards

| Value | Label | Frequency | % |
|-------|--------------------|-----------|-------|
| | | 9 | 37.5% |
| 0 | Did Not Attend | 1 | 4.2% |
| 3 | Neutral | 3 | 12.5% |
| 4 | Somewhat Satisfied | 6 | 25.0% |
| 5 | Very Satisfied | 5 | 20.8% |

| Valid | Invalid | Minimum | Maximum | Mean | StdDev |
|-------|---------|---------|---------|------|--------|
| 15 | 9 | 0 | 5 | 3.87 | 1.3 |



Label

Using DDI and metadata in research analyses, reporting and dissemination: Use case for the development of risk prediction algorithms in health

| Value Label | Frequency | % |
|-------------|-----------|---|
| | • | |

| | | 9 | 37.5% |
|---|--------------------|---|-------|
| 0 | Did Not Attend | 2 | 8.3% |
| 4 | Somewhat Satisfied | 6 | 25.0% |
| 5 | Very Satisfied | 7 | 29.2% |

| Valid | Invalid | Minimum | Maximum | Mean | StdDev |
|-------|---------|---------|---------|------|--------|
| 15 | 9 | 0 | 5 | 3.93 | 1.67 |

% thu_11

Label

Development of a workflow for capturing, enhancing and disseminating longitudinal study metadata

| Value | Label | Frequency | % |
|-------|--------------------|-----------|-------|
| | | 9 | 37.5% |
| 0 | Did Not Attend | 3 | 12.5% |
| 3 | Neutral | 1 | 4.2% |
| 4 | Somewhat Satisfied | 6 | 25.0% |
| 5 | Very Satisfied | 5 | 20.8% |

| Valid | Invalid | Minimum | Maximum | Mean | StdDev |
|-------|---------|---------|---------|------|--------|
| 15 | 9 | 0 | 5 | 3.47 | 1.88 |

** thu_12

Label

Using DDI to document a complex longitudinal study

| Value | Label | Frequency | % |
|-------|--------------------|-----------|-------|
| | | 9 | 37.5% |
| 0 | Did Not Attend | 3 | 12.5% |
| 4 | Somewhat Satisfied | 5 | 20.8% |
| 5 | Very Satisfied | 7 | 29.2% |

| Valid | Invalid | Minimum | Maximum | Mean | StdDev |
|-------|---------|---------|---------|------|--------|
| 15 | 9 | 0 | 5 | 3.67 | 1.95 |



Label

DDI community engagement: Discussion and feedback

| Value | Label | Frequency | % |
|-------|--------------------|-----------|-------|
| | | 10 | 41.7% |
| 0 | Did Not Attend | 4 | 16.7% |
| 4 | Somewhat Satisfied | 4 | 16.7% |
| 5 | Very Satisfied | 6 | 25.0% |

| Valid | Invalid | Minimum | Maximum | Mean | StdDev |
|-------|---------|---------|---------|------|--------|
| 14 | 10 | 0 | 5 | 3.29 | 2.2 |



Label

Keynote: Data Analytics as a Service

| Value | Label | Frequency | % |
|-------|-----------------------|-----------|-------|
| | | 9 | 37.5% |
| 0 | Did Not Attend | 1 | 4.2% |
| 2 | Somewhat Dissatisfied | 1 | 4.2% |
| 3 | Neutral | 1 | 4.2% |
| 4 | Somewhat Satisfied | 7 | 29.2% |
| 5 | Very Satisfied | 5 | 20.8% |

| Valid | Invalid | Minimum | Maximum | Mean | StdDev |
|-------|---------|---------|---------|------|--------|
| 15 | 9 | 0 | 5 | 3.87 | 1.36 |



Label

DDI conference evaluation demo

| Value | Label | Frequency | % |
|-------|--------------------|-----------|-------|
| | | 10 | 41.7% |
| 0 | Did Not Attend | 1 | 4.2% |
| 3 | Neutral | 4 | 16.7% |
| 4 | Somewhat Satisfied | 4 | 16.7% |
| 5 | Very Satisfied | 5 | 20.8% |

| Valid | Invalid | Minimum | Maximum | Mean | StdDev |
|-------|---------|---------|---------|------|--------|
| 14 | 10 | 0 | 5 | 3.79 | 1.37 |



Use of DDI to document annual public-use microdata (PUMD) for Consumer Expenditure Surveys

| Value | Label | Frequency | % |
|-------|--------------------|-----------|-------|
| | | 9 | 37.5% |
| 0 | Did Not Attend | 2 | 8.3% |
| 3 | Neutral | 2 | 8.3% |
| 4 | Somewhat Satisfied | 6 | 25.0% |
| 5 | Very Satisfied | 5 | 20.8% |

| Valid | Invalid | Minimum | Maximum | Mean | StdDev |
|-------|---------|---------|---------|------|--------|
| 15 | 9 | 0 | 5 | 3.67 | 1.63 |



Label

Use of DDI to support data curation in Dataverse

| Value | Label | Frequency | % |
|-------|--------------------|-----------|-------|
| | | 9 | 37.5% |
| 0 | Did Not Attend | 2 | 8.3% |
| 4 | Somewhat Satisfied | 3 | 12.5% |
| 5 | Very Satisfied | 10 | 41.7% |

| Valid | d Invalid | Minimum | Maximum | Mean | StdDev |
|-------|-----------|---------|---------|------|--------|
| 1 | 5 9 | 0 | 5 | 4.13 | 1.73 |



Label

Creating DDI Lifecycle documentation for longitudinal data at ICPSR

| Value | Label | Frequency | % |
|-------|----------------|-----------|-------|
| | | 9 | 37.5% |
| 0 | Did Not Attend | 1 | 4.2% |

| 3 | Neutral | 2 | 8.3% |
|---|--------------------|----|-------|
| 4 | Somewhat Satisfied | 2 | 8.3% |
| 5 | Very Satisfied | 10 | 41.7% |

| Valid | Invalid | Minimum | Maximum | Mean | StdDev |
|-------|---------|---------|---------|------|--------|
| 15 | 9 | 0 | 5 | 4.27 | 1.39 |



Solve for X(ML): Transforming metadata to transform data access

| Value | Label | Frequency | % |
|-------|--------------------|-----------|-------|
| | | 9 | 37.5% |
| 0 | Did Not Attend | 2 | 8.3% |
| 4 | Somewhat Satisfied | 7 | 29.2% |
| 5 | Very Satisfied | 6 | 25.0% |

| Valid | Invalid | Minimum | Maximum | Mean | StdDev |
|-------|---------|---------|---------|------|--------|
| 15 | 9 | 0 | 5 | 3.87 | 1.64 |



Label

metajelo + DDI: Deriving a metadata package for journals to support externally linked objects from DDI

| Value | Label | Frequency | % |
|-------|--------------------|-----------|-------|
| | | 9 | 37.5% |
| 0 | Did Not Attend | 1 | 4.2% |
| 3 | Neutral | 1 | 4.2% |
| 4 | Somewhat Satisfied | 6 | 25.0% |
| 5 | Very Satisfied | 7 | 29.2% |

| Valid | Invalid | Minimum | Maximum | Mean | StdDev |
|-------|---------|---------|---------|------|--------|
| 15 | 9 | 0 | 5 | 4.13 | 1.3 |



Label

Complex sampling design settings: Bridging technical documentation and applied researcher software use

| Value | Label | Frequency | % |
|-------|--------------------|-----------|-------|
| | | 10 | 41.7% |
| 0 | Did Not Attend | 1 | 4.2% |
| 3 | Neutral | 2 | 8.3% |
| 4 | Somewhat Satisfied | 5 | 20.8% |
| 5 | Very Satisfied | 6 | 25.0% |

| Valid | Invalid | Minimum | Maximum | Mean | StdDev |
|-------|---------|---------|---------|------|--------|
| 14 | 10 | 0 | 5 | 4 | 1.36 |



Label

Document questionnaires and datasets with DDI

| Value | Label | Frequency | % |
|-------|-----------------------|-----------|-------|
| | | 8 | 33.3% |
| 0 | Did Not Attend | 6 | 25.0% |
| 2 | Somewhat Dissatisfied | 1 | 4.2% |
| 3 | Neutral | 2 | 8.3% |
| 4 | Somewhat Satisfied | 2 | 8.3% |
| 5 | Very Satisfied | 5 | 20.8% |

| Valid | Invalid | Minimum | Maximum | Mean | StdDev |
|-------|---------|---------|---------|------|--------|
| 16 | 8 | 0 | 5 | 2.56 | 2.22 |



Label

Comments on Document questionnaires and datasets with DDI

Type

| Valid | Invalid |
|-------|---------|
| 24 | 0 |



Introduction to DDI

| Value | Label | Frequency | % |
|-------|--------------------|-----------|-------|
| | | 8 | 33.3% |
| 0 | Did Not Attend | 5 | 20.8% |
| 3 | Neutral | 1 | 4.2% |
| 4 | Somewhat Satisfied | 2 | 8.3% |
| 5 | Very Satisfied | 8 | 33.3% |

| Valid | Invalid | Minimum | Maximum | Mean | StdDev |
|-------|---------|---------|---------|------|--------|
| 16 | 8 | 0 | 5 | 3.19 | 2.29 |

wed_intro_ddi_comment

Label

Comments on Introduction to DDI

Type

Text

| Valid | Invalid |
|-------|---------|
| 24 | 0 |

properties.location

| Invalid | Valid |
|---------|-------|
| 24 | 0 |

properties.context

| Invalid | Valid |
|---------|-------|
| 24 | 0 |

sproperties.interviewer

| Valid | Invalid |
|-------|---------|
| 0 | 24 |

properties.position

| Valid | Invalid |
|-------|---------|
| 0 | 24 |

properties.disposition

Type

Text

| Valid | Invalid |
|-------|---------|
| 24 | 0 |

properties.complete_page

| Invalid | Valid |
|---------|-------|
| 24 | 0 |

started properties.

Type

Text

| Invalid | Valid |
|---------|-------|
| 0 | 24 |

properties.modified

Type

Text

| Invalid | Valid |
|---------|-------|
| 0 | 24 |

nroperties.created

Type

| Valid | Invalid |
|-------|---------|
| 24 | 0 |



Type

Text

| Va | lid | Invalid |
|----|-----|---------|
| | 24 | 0 |



Type

Text

| Valid | Invalid |
|-------|---------|
| 24 | 0 |

contact.opted_out

Type

Text

| Valid | Invalid |
|-------|---------|
| 24 | 0 |

contact.date_opted_in

| Valid | Invalid |
|-------|---------|
| 0 | 24 |

contact.date_opted_out

| Invalid | Valid |
|---------|-------|
| 24 | 0 |

contact.address

Type

| Valid | Invalid |
|-------|---------|
| 24 | 0 |



Type

Text

| Valid | l Invalid |
|-------|-----------|
| 24 | 1 0 |



Type

Text

| Valid | Invalid |
|-------|---------|
| 24 | 0 |

response.state

Type

Text

| Valid | Invalid |
|-------|---------|
| 24 | 0 |

response.created

Type

Text

| Valid | Invalid |
|-------|---------|
| 24 | 0 |

response.modified

Type

Text

| Invalid | Valid |
|---------|-------|
| 0 | 24 |



Type

| Valid | Invalid |
|-------|---------|
| 24 | 0 |



| Valid | Invalid |
|-------|---------|
| 0 | 24 |

response.test

Type

Text

| Valid | Invalid |
|-------|---------|
| 24 | 0 |



Concepts



- Demographics
- Overall Satisfaction
- Conclusion







Conceptual Variables

NADDI Conceptual Variables

This set has no items.

NADDI Conceptual Variables Demographics **Concept** Demographics <u>Items</u> • Reason for attending • Reason for attending - Other • Job role • Job role - other Attended previously Heard about NADDI • Heard about NADDI - other Reason for attending Reason for attending - Other 🕏 Job role 🕏 Job role - other Attended previously Heard about NADDI Heard about NADDI - other

Concept

Overall Satisfaction

Overall Satisfaction

Items

- location Location rating
- facilities Facilities rating
- food Food rating
- registration Registration and check-in rating
- content Content rating
- future_topics Future topics



Location rating

facilities - Facilities rating

Facilities rating

food - Food rating

Food rating

registration - Registration and check-in rating

Registration and check-in rating

content - Content rating

Content rating

future_topics - Future topics

Future topics



Concept

Conclusion

Items

- good_value Conference was a good value
- future_suggestions Future suggestions



Conference was a good value

future_suggestions - Future suggestions

Future suggestions